

Fujikon Industrial Holdings Limited

富士高實業控股有限公司





To become our customers' preferred strategic partner in the acoustics and electronics industries.

成為在電聲及電子領域客戶首選的策略性合作伙伴。

MISSION 使命

Through advancements in innovative technologies, we strive to provide value-added and distinct products to our customers.

以先進及創新科技,竭力為客戶提供高增值、高差異性的產品。

VALUES 價值觀

We, as a partner, abide by our commitment to our customers.

We, as an innovator, relentlessly pursue excellence.

We, as a team, cross the finish line together.

We, as a corporate citizen, devote ourselves to the prosperity of our society.

與客為盟,信守承諾;鋭意創新,追求卓越;團結協作,達成目標;

取之社會,回饋社會。



- 2 Financial Highlights 財務摘要
- 3 Financial Summary 財務撮要
- 6 Chairman's Statement 主席報告
- 9 Management Discussion and Analysis 管理層討論及分析
- 14 Biographical Details of Directors and Senior Management 董事及高級管理層履歷
- 18 Report of the Directors 董事會報告
- 29 Corporate Governance Report 企業管治報告
- 47 Environmental, Social and Governance Report 環境、社會及管治報告

- 70 Independent Auditor's Report 獨立核數師報告
- 77 Consolidated Statement of Financial Position 综合財務狀況表
- 78 Consolidated Statement of Comprehensive Income 綜合全面收益表
- 79 Consolidated Statement of Changes in Equity 综合權益變動表
- 80 Consolidated Statement of Cash Flows 綜合現金流量表
- 81 Notes to the Consolidated Financial Statements 综合財務報表附註
- 159 Corporate Information 公司資料

Financial Highlights

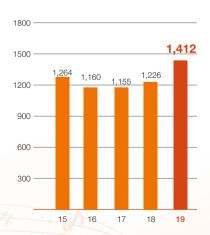
財務摘要

For the year ended 31 March 截至3月31日止年度

		2019	2018	Change 變化
Operating results	經營業績			_
Gross profit margin (%)	毛利率(%)	18.3	20.2	-1.9 pts 百分點
Operating profit margin (%)	經營利潤率(%)	6.0	5.4	0.6 pts 百分點
Net profit margin (%)	純利率(%)	2.9	2.5	0.4 pts 百分點
Return on equity holders (%)	權益持有人回報率(%)	6.0	4.4	1.6 pts 百分點
Financial position	財務狀況			
Total assets (HK\$'000)	總資產(千港元)	1,040,656	1,062,223	-2.0%
Cash and bank deposits (HK\$'000)	現金及銀行存款(千港元)	263,137	408,633	-35.6%
Shareholders' equity (HK\$'000)	股東權益(千港元)	673,093	690,120	-2.5%
- Shareholders equity (11K\$ 000)	及不惟血(「尼儿)	075,055	030,120	-2.5 /0
Financial ratio	財務比率			
Current ratio (Times)	流動比率(倍)	2.9	2.9	_
Quick ratio (Times)	速動比率(倍)	1.9	2.1	-9.5%
Turnover ratio	淍轉比率			
Inventory turnover (days)	存貨週轉(日)	87	74	17.6%
Debtors turnover (days)	應收賬週轉(日)	63	66	-4.5%
Creditors turnover (days)	應付賬週轉(日)	60	75	-20.0%
Operating cycle (days)	經營週期(日)	90	65	38.5%
Dividends per share (HK cents)	每股股息(港仙)	9.0	9.0	_
Interim	中期	4.0	4.0	_
Final	末期	5.0	5.0	_

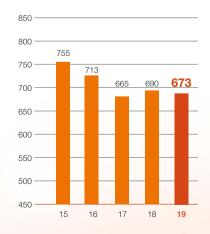
Revenue 收入

HK\$ million 百萬港元



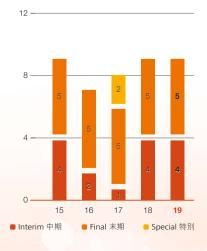
Shareholders' equity 股東權益

HK\$ million 百萬港元



Dividends per share 每股股息

HK cent 港仙



Financial Summary 財務撮要

The following is a summary of the consolidated statement of comprehensive income and consolidated statement of financial position of Fujikon Industrial Holdings Limited (the "Company") and its subsidiaries:

以下為富士高實業控股有限公司(「本公司」)及其附屬公司之綜合全面收益表及綜合財務狀況表之撮要:

Consolidated Statement of Comprehensive Income 綜合全面收益表

		2019 HK\$'000	2018 HK\$'000	2017 HK\$'000	2016 HK\$'000	2015 HK\$'000
Revenue	收入	1,411,795	1,226,121	1,155,334	1,160,220	1,264,135
Cost of sales	銷售成本	(1,154,092)	(978,377)	(968,815)	(959,963)	(1,082,479)
Gross profit	毛利	257,703	247,744	186,519	200,257	181,656
Other gains/(losses) – net	其他收益/(虧損)-淨額	8,046	(15,973)	12,465	3,221	15,295
Distribution and selling expenses	分銷及銷售支出	(14,293)	(12,903)	(14,718)	(14,409)	(22,753)
General and administrative expenses	一般及行政支出	(166,569)	(154,662)	(153,286)	(164,354)	(157,746)
(Provision)/reversal of provision for impairment of trade receivables	應收貨款減值(撥備)/ 回撥	(871)	2,105	(2,064)	(308)	(1,106)
Operating profit	經營溢利	84,016	66,311	28,916	24,407	15,346
Finance income – net	融資收入-淨額	4,572	3,278	2,193	5,983	9,473
Profit before income tax	除所得税前溢利	88,588	69,589	31,109	30,390	24,819
Income tax expenses	所得税支出	(19,620)	(15,310)	(6,808)	(5,424)	(4,345)
Profit for the year	年內溢利	68,968	54,279	24,301	24,966	20,474
Attributable to:	歸屬:					
Equity holders of the Company	本公司股權持有人	40,490	30,518	2,770	11,259	12,602
Non-controlling interests	非控制性權益	28,478	23,761	21,531	13,707	7,872
		68,968	54,279	24,301	24,966	20,474

Consolidated Statement of Financial Position 綜合財務狀況表

consolidated Statement of Thi	anciai i osition	/1	או עני נאי בו אי	7012		
		2019	2018	2017	2016	2015
		HK\$'000	HK\$'000	HK\$'000	HK\$'000	HK\$'000
Non-current assets 非流動	動資產					
Property, plant and equipment 物	業、廠房及設備	142,442	137,898	130,381	155,771	179,369
Investment properties 投資	資物業	1,400	1,200	1,050	3,530	3,710
Land use rights $\pm \pm$	也使用權	3,879	4,316	4,047	4,478	4,895
Non-current deposits and other 非況						
assets	資產	4,812	2,758	3,713	1,930	7,303
Available-for-sale financial assets 可信	共出售財務資產	_	3,928	4,116	6,926	7,160
Financial assets at fair value 按公	公平值計入其他全面					
through other comprehensive	收益的財務資產					
income		3,979	_	_	_	_
Deferred income tax assets	正所得税資產	6,644	5,836	4,786	3,904	2,639
Total non-current assets 非流動	動資產總值	163,156	155,936	148,093	176,539	205,076
7F//ILI	ガ 貝 注 灬 旧	103,130	133,330	140,033		203,070
Current assets 流動						
Inventories 存1		313,876	237,111	158,697	169,959	156,028
	收貨款 	258,226	228,332	214,005	217,969	234,297
	也應收款項	39,149	30,005	24,444	12,629	47,369
	公平值計入損益					
	的財務資產	2,109	2,145	2,938	2,523	3,700
	收回當期所得税 · · · · · · · · · · · · · · · · · · ·	1,003	61	710	251	7,690
Cash and cash equivalents 現金	金及現金等價物	263,137	408,633	455,945	415,877	409,325
	77 ->- 14 I+					
Total current assets 流動。	資產總值 	877,500	906,287	856,739	819,208	858,409
6	7 /=					
Current liabilities 流動f		472.424	205.660	404740	4.40.004	450.070
	寸貨款	173,121	205,668	194,740	140,904	159,970
	的負債、應計費用及					
	其他應付款項	125,690	100,078	78,931	74,189	93,103
	主金融工具	_	_	3,870	8,372	4,034
Current income tax liabilities 當其	期所得税負債	4,805	10,044	14,210	17,625	16,701
Total current liabilities	5 /丰 /南 /古	202 616	215 700	201 751	2.41.000	272 000
Total current liabilities 流動質	負債總值 	303,616	315,790	291,751	241,090	273,808
Net current assets 流動資	資產淨值	573,884	590,497	564,988	578,118	584,601
Net Current dssets //L图/	利性/ 伊旧	373,004	330,437	304,300	370,110	304,001
Total assets less current liabilities 總資產	奎 減流動負債	737,040	746,433	713,081	754,657	789,677
rotal assets less turrent nathrities — 総貝/	± //% //lil <i>≒</i> /J 欠 貝 	737,040	70,400	713,001	7 54,057	703,077
Non-current liabilities 非流動	動負債					
	デス [6] 正所得税負債	2,184	1,491	700	1,195	806
2 STATE OF THE CAN HADITATE A PARTY OF THE P		2,104	1,731		1,155	
Not accets 次含:	妥 估	72/1 056	7// 0/2	712 201	752 462	700 071
Net assets 資產	尹 旦	734,856	744,942	712,381	753,462	788,871

Consolidated Statement of Financial Position (Continued) 綜合財務狀況表(續)

	2019 HK\$'000	2018 HK\$'000	2017 HK\$'000	2016 HK\$'000	2015 HK\$'000
Equity 權益					
Equity 權益 Capital and reserves attributable to 歸屬本公司股權					
the Company's equity holders 持有人之股本及儲備 Share capital 股本	42,584	42,107	42,026	42,019	41,986
Other reserves 其他儲備	171,771	191,739	156,810	182,890	206,604
, , =	1/1,//1	191,739	130,610	102,090	200,604
Retained earnings 保留溢利	24 202	24.052	20.440	24.040	20.002
- Proposed dividends - 建議股息	21,292	21,053	29,418	21,010	20,993
	437,446	435,221	436,522	467,312	485,350
	673,093	690,120	664,776	713,231	754,933
Non-controlling interests 非控制性權益	61,763	54,822	47,605	40,231	33,938
Total equity 權益合計	734,856	744,942	712,381	753,462	788,871

Chairman's Statement

主席報告





To our shareholders,

On behalf of the Board of Directors (the "Board"), I am pleased to present the annual results of Fujikon Industrial Holdings Limited (the "Company") and its subsidiaries ("Fujikon" or the "Group") for the year ended 31 March 2019.

Over the past year, we witnessed the ongoing and rapid development of the electro-acoustic industry, as well as increasingly unpredictable market conditions. This confluence of events reminds us of the importance of cherishing and leveraging our greatest strength, which is our unflagging passion. This passion has been the catalyst for our many ground-breaking technological triumphs, which in turn have provided the stepping stones for our ascendancy to top market position. Our rise, which stretches nearly four decades, has both highlighted our increasingly prominent role in the electro-acoustic industry, as well as the step changes that the industry has undergone, as exemplified by the rise and fall of the radio, cassette deck, CD and MP3 players, and now the pre-eminence of mobile devices. As one trend made way for another, we were driven by our passion and have risen to overcome each new challenge — not just to stay abreast of developments, but to be at the vanguard of change.

致各位股東:

本人謹代表董事會(「董事會」)欣然提呈富士高實業 控股有限公司(「本公司」)及其附屬公司(「富士高」 或「本集團」)截至2019年3月31日止年度之年度業績。

過去一年,我們見證了電聲行業發展突飛猛進,同時市場狀況亦日趨難料。儘管如此,我們堅持不懈勵精圖治,克服重重困難延續輝煌。我們堅守精益求精的原則,取得多項突破性技術成果,促進集團持續茁壯成長,使其能在業內傲視同儕,穩佔資先地位。從業近四十載,在促進電聲行業變革的,我們發揮日益重要作用。隨著行業不斷發展,產品持續更新換代,從收音機、卡式錄音機、CD及MP3播放器到如今的移動設備。時尚趨勢快速更と,激發我們創新的熱情以迎接每項新挑戰,不單緊貼發展潮流之餘,更致力引領行業變革。

Our passion has now led us to an important juncture in our development: the repositioning of the Group as a go-to manufacturer of advanced, miniaturised and customised electro-acoustic products. Towards this end, we welcomed new customers who value our strengths and have like-minded objectives, while at the same time we bid farewell to those that did not align with our ambition or lack product differentiation. We trust that our focus on a select group of leading brands that possess high-growth potential will complement our repositioning goal, and that the resultant bonds will enable us to readily overcome challenges arising from our repositioning strategy.

本集團堅持創新變革,現正處於關鍵發展節點:重 新定位為先進微型定制電聲產品的首選生產商。為 此,排除不符集團定位或缺乏產品差異化的客戶, 轉而發掘重視集團實力並具一致目標的新客戶。我 們相信,專注於具備高增長潛力的領先品牌,符合 我們重新定位的目標,並有助更快克服重新定位期 間出現的挑戰。

With an objective to become a preferred manufacturing partner we have reformed our supply chain department and engaged leading suppliers that provide cost-competitive and high-quality materials. This will help to alleviate associated cost pressure and shortages, ensure supply stability, meet demand upticks and address tight delivery timelines, as well as raise production efficiency. Since labour is an ongoing concern that directly impacts production, here we have also taken decisive action to address this matter. We launched programmes and incentives that go above and beyond industry norms, and made Fujikon a preferred place to work.

為發展成為首選的生產夥伴,我們透過改組供應鏈 部門,委聘領先供應商,以優惠價格取得優質材 料,從而緩解相關成本壓力及供應短缺問題,確保 供應穩定、滿足需求增加、應付緊湊的交付時限及 提高生產效率。有見勞工問題持續直接影響生產, 本集團亦採取果斷行動解決勞工困擾。本集團勇於 打破行業常規,推出多項計劃及激勵措施,營造更 舒適工作環境。

Going forward, we will focus on strengthening partnerships with our key customers co-developing and sharing technologies, as well as charting product roadmaps that lead to mutually sustainable development. To complement such efforts, we will leverage our ongoing pursuit of technological innovation. Fujkon is both a veteran and pioneer of Bluetooth, True Wireless, Active Noise Cancellation ("ANC") and Hybrid ANC technologies, with currently over 80% of our headset and headphone products now sold featuring these technologies. Therefore, we are confident that we possess the prowess, expertise and experience to introduce still more breakthroughs in the years ahead. We are already at the forefront of incorporating True Wireless and ANC technologies in size-restrictive devices - an innovation that combines world-class design, engineering and manufacturing excellence.

展望未來,我們將著力加強與主要客戶的合作關 係,共建共享技術及制定產品路線圖,促進雙方可 持續發展。為配合上述工作,我們將不斷追求技術 創新。富士高乃藍牙、真無線、主動式降噪(「主動 式降噪1)及混合主動式降噪技術的行家及先鋒, 現時逾80%所售的戴咪耳機及音響耳機附帶該等技 術。因此,憑藉實力、專業知識及經驗,我們滿懷 信心於未來實現更多突破。我們敢為人先,結合世 界一流的設計、工程及製造優勢,引領真無線及主 動式降噪技術於細微設備的創新應用。

Even though macroeconomic uncertainties have increased, due in large part to the Sino-US trade war, we also recognise that challenges and opportunities coexist during such times. Our objective is to fully leverage our competitive advantages to overcome difficulties while capitalise on prospects for growth. With our repositioning strategy in progress, which includes the bolstering of key facets of operation, I trust that Fujikon will not only prevail over adversity, but also deliver encouraging results as a prominent technology-based company – a company that is driven by passion.

儘管主要受中美貿易戰影響,宏觀經濟不確定因素 增加,我們認為在此多變之秋,挑戰與機會共存。 我們竭力發揮競爭優勢,克服困難,同時緊握未來 增長機遇。隨著重新定位策略逐步推進,包括改善 營運上各主要環節,富士高必將安然渡過艱困時 期,且作為追求卓越的知名科技公司,可望取得驕 人業績,本人對此充滿信心。

Dividends

The Board have recommended the payment of a final dividend of HK5.0 cents per ordinary share. Together with an interim dividend of HK4.0 cents per share already paid, a total payout of HK9.0 cents per ordinary share will be distributed to shareholders for the year ended 31 March 2019.

Appreciation

I would like to take this opportunity to extend my gratitude to the management team for their hard work and unwavering commitment to the betterment of the Group over the past year. Also, I would like to thank the entire Fujikon family for their diligence which has facilitated the Group's encouraging performance. Furthermore, I wish to express my sincere gratitude to our many business partners and shareholders for their unequivocal commitment and support.

Yeung Chi Hung, Johnny Chairman Hong Kong, 19 June 2019

股息

董事會建議派發每股普通股末期股息5.0港仙。連同已派付的中期股息每股4.0港仙,截至2019年3月31日止年度向股東派息總額將為每股普通股9.0港仙。

致謝

本人謹藉此機會,對過去一年管理層團隊為改善本集 團所作的辛勤工作及不懈努力表示衷心感謝。此外, 本人亦向富士高全體員工致以深切感謝,有賴其勤勉 付出,本集團方能取得驕人業績。另外,本人在此對 富士高多位業務夥伴及股東給予本集團的鼎力付出及 支持致以誠摯謝意。

楊志雄

主席

香港,2019年6月19日

Management Discussion and Analysis

管理層討論及分析

Business review

For the year ended 31 March 2019, the Group recorded revenue of HK\$1,411.8 million (2018: HK\$1,226.1 million), representing a year-on-year increase of 15.1%. The increase in revenue was principally attributed to greater sales from the headsets and headphones operation. Gross profit rose to HK\$257.7 million (2018: HK\$247.7 million) despite a decrease in handling income which included the sales of moulds and service fees. Profit attributable to equity holders amounted to HK\$40.5 million (2018: HK\$30.5 million), representing a year-on-year increases of 32.7%. The rise in profitability, which was despite an appreciable increase in overall staff costs, in particular direct labour costs, was due in part to the depreciation of the Renminbi which led to a net exchange gain. Basic earnings per share were HK9.6 cents (2018: HK7.3 cents).

Business segment analysis

Headsets and Headphones

The headsets and headphones business continued to serve as the primary revenue source of the Group during the review year, contributing HK\$1,077.4 million (2018: HK\$914.5 million) in segmental revenue, which represented a year-on-year increase of 17.8%, and accounted for 76.3% of the Group's total revenue. The key driver of such growth has been the Group's Bluetooth-enabled solutions which expedited the product launches of its key clients. Through continuous efforts towards product development, with particular focus on sophisticated products requiring advanced technologies. over 80% of products sold by Fujikon now feature Bluetooth and/or active noise cancellation ("ANC") solutions. Ongoing efforts to restructure the client portfolio has also facilitated the rise in revenue. However, because of a labour shortage during the review year, the Company had to hire contract labour which is inherently less cost effective, hence labour cost appreciably increased. Moreover, while Fujikon was able to secure two new clients with high growth potential during the review year, production of their respective products was subject to further ramp up. The rise in labour cost and relatively lower production efficiency consequently impacted on the profitability of the headsets and headphones segment, as reflected by a profit of HK\$21.3 million (2018: HK\$27.1 million) recorded for the review year.

業務回顧

截至2019年3月31日止年度,本集團錄得收入1,411,800,000港元(2018:1,226,100,000港元),較去年同期上升15.1%。收入增長主要由於戴咪耳機及音響耳機業務的銷售增長所致。雖然處理收入(包括銷售模具及服務費)有所下降,毛利仍增長至257,700,000港元(2018:247,700,000港元)。股權持有人應佔溢利達40,500,000港元(2018:30,500,000港元),較去年同期上升32.7%。儘管整體員工成本顯著增加,尤其是直接勞工成本,但本集團盈利仍呈現上升,部分原因是由於人民幣貶值導致錄得匯兑收益淨額所致。每股基本盈利為9.6港仙(2018:7.3港仙)。

業務分部分析

戴咪耳機及音響耳機

於回顧年度內, 戴咪耳機及音響耳機業務繼續為本集 團的主要收入來源,錄得分部收入1,077,400,000港元 (2018:914.500.000港元),同比增長17.8%,佔本集團 總收入的76.3%。有關增長主要受本集團的藍牙功能 解決方案所推動,此種解決方案有助主要客戶加快推 出新產品。透過對產品開發的持續投入,尤其著力於 集成先進技術的精密產品,富士高目前所售80%以上 的產品均配備藍牙及/或主動式降噪(「主動式降噪」) 解決方案。本集團不斷重組客戶組合,藉此亦促使收 入增加。然而,由於回顧年度內勞工短缺,本公司不 得不聘用成本效益較低的合約勞工,故勞工成本顯著 增加。此外,儘管於回顧年度,富士高爭取到兩名增 長潛力較大的新客戶,但彼等各自產品的生產有待進 一步提升。勞工成本增加及相對較低的生產效益影響 了戴咪耳機及音響耳機分部的盈利,於回顧年度錄得 溢利為21,300,000港元(2018:27,100,000港元)。



Business segment analysis (Continued)

Accessories and Components

The accessories and components operation has continued to deliver encouraging performance metrics, including segmental revenue of HK\$334.4 million (2018: HK\$311.6 million), representing a year-on-year increase of 7.3%, thus accounting for 23.7% of the Group's total revenue. Segmental profit also increased, topping HK\$62.6 million (2018: HK\$61.0 million) for the year ended 31 March 2019, with the packaging business again credited for the uptick. Apart from the financial contributions, the segment plays a crucial role in enabling the Group to realise its vertical integration strategy, which in turn ensures Fujikon possesses competitive advantages in a challenging market.

Prospects

The new financial year looks set to remain testing, as subsequent to the review year, trade tensions between China and the US have further heightened with the latter raising tariffs on Chinese goods worth US\$200 billion from 10% to 25% as of 10 May 2019. The Trump administration is also considering extending tariffs to the remaining US\$300 billion or so in Chinese imports that have not been targeted, which includes smartphones and other electronics. A public hearing is expected to take place in June, and if negotiations between the two parties fail, the tariffs could be implemented by July 2019. Given that approximately 23% of Fujikon's revenue was derived from the US market during the review year, the proposed tariffs might potentially impact the Group. Such impact cannot be accurately assessed at this time, since the ramifications of the Sino-US trade war, which involves the two largest economies in the world, remain unknown, particularly as it pertains to the global economy. Regardless, Fujikon will devise contingency plans, including the possible recruitment of offshore manufacturing partners. Moreover, it will closely monitor market developments and take appropriate and measured action in a timely manner.

In the face of potential market volatility, Fujikon will continue to fortify its business foundation as well as capitalise on its engineering and manufacturing capabilities to strengthen its stature as a preferred one-stop ODM/JDM services provider. Furthermore, the Group will refine its customer portfolio, going beyond reinforcing ties with selected existing customers. Specifically, it will focus on securing new customers that are top-tier industry players, and which possess high growth potential as well as require miniaturised, complex and customised electro-acoustic products in significant quantities.

業務分部分析(續)

配件及零件

配件及零件業務的各方面表現持續喜人,包括錄得分部收入334,400,000港元(2018:311,600,000港元),同比增長7.3%,佔本集團總收入的23.7%。分部溢利亦出現增長,截至2019年3月31日止年度溢利高達62,600,000港元(2018:61,000,000港元),其中包裝業務再次功不可沒。除財務貢獻外,該分部亦在促使本集團實現垂直整合策略方面擔當關鍵角色,從而確保富士高於充滿挑戰的市場中擁有競爭優勢。

展望

面對潛在的市場波動,富士高將不斷鞏固業務基礎,同時憑藉工程及製造實力以加強其一站式ODM/JDM服務的首選供應商地位。此外,本集團將優化客戶組合,加強與現有特選客戶的聯繫。具體而言,本集團將著重穩守具備高增長潛力,並且對微型化、複雜及定制的電聲產品有大量需求的業內頂級新客戶。

Prospects (Continued)

As both a veteran and pioneer of Bluetooth, True Wireless, ANC and Hybrid ANC technologies in electro-acoustic products, the Group will further bolster its leading position in these advanced technologies. Already, it is on the brink of another significant milestone - the miniaturisation and integration of True Wireless and ANC technologies to accommodate size-restrictive devices. As this latest breakthrough enters the market, along with other products in the pipeline, the Group will ensure that its manufacturing expertise will have a complementary role so as to drive growth of the headsets and headphones business. The Group's engineering expertise, technological advancement as well as manufacturing capabilities will allow it to differentiate itself from other industry players, and more importantly, increase its bargaining power under an adverse market. Such attributes will also attract more top-tier brands seeking sophisticated products and mass production capabilities.

To address both current and future production requirements, Fujikon will continue to invest in IT systems, semi-automation and high-precision equipment, which deliver the benefits of greater production volume, efficiency and cost effectiveness. Moreover, the management has been prudently restructuring the Group's supply chain. As a consequence, the Group has recently secured suppliers that are capable of providing a stable source of higher quality materials at lower costs. This will not only result in greater efficiency in procurement and production, but also assure adequate raw material supplies, hence mitigate the effects of material shortages.

Yet another proactive step taken by the Group involves human resource management. Given the persistent challenge posed by an industry-wide labour shortage, Fujikon has been continuously improving employment conditions and welfare benefits, going beyond the industry norm. Various incentives, appealing remuneration packages, and activities and initiatives aimed at raising job satisfaction as well as personal fulfilment have been introduced. Fujikon's reputation for being a preferred workplace has consequently been enhanced even further.

In the final analysis, only the most competitive companies will be able to adapt to market conditions, whether favourable or difficult. Fujikon will be committed to ensuring that it is such a company, so as to both facilitate its long-term growth and create value for its shareholders.

展望(續)

作為電聲產品藍牙、真無線、主動式降噪及混合主動 式降噪技術的行家及先鋒,本集團將進一步鞏固於該 等先進技術領域的領導地位。目前,本集團即將迎來 又一重大里程碑一透過將真無線與主動式降噪技術微 型化及相互整合,使之應用於細微設備。隨著這項最 新突破投入市場,再加上其他研發產品,本集團將確 保其專業的製造技能充分發揮輔助作用,帶動戴咪耳 機及音響耳機業務增長。憑藉工程方面的專長、技術 改進以及製造能力,本集團將卓然立於同行之中,更 為重要的是,在不利市況下亦能提高其議價能力。這 些優勢有助本集團吸引更多尋求高端產品及大規模產 能的頂級品牌。

為應對當前及未來的生產需求,富士高將繼續投資資 訊科技系統、半自動化及高精密設備,以提高產量、 效率及成本效益。此外,管理層一直審慎調整本集團 供應鏈結構。因此,本集團近期覓得可以較低成本穩 定提供更優質材料的供應商。這不僅有助提升採購及 生產效率,亦將確保充足的原材料供應,從而降低材 料短缺帶來的影響。

本集團還積極加強人力資源管理。鑒於勞工短缺一直 是整個行業普遍面臨的問題,富士高不斷改善僱傭條 件並提高福利,員工待遇超越行業標準。本集團設置 多項激勵措施、具吸引力的薪酬待遇及方案,旨在提 升工作滿足感及個人成就感。藉此,富士高乃首選僱 主的聲譽得到進一步提升。

歸根結底,只有具競爭力的公司方能適應或有利或不 利的市況而得以生存。富士高將致力確保成為一間促 進長遠發展並為股東創造價值的公司。

Financial review

Liquidity and Financial Resources

The Group maintained at a strong financial position. Net current assets as at 31 March 2019 amounted to approximately HK\$573.9 million (2018: HK\$590.5 million). The Group's current and quick ratios were approximately 2.9 times (2018: 2.9 times) and 1.9 times (2018: 2.1 times), respectively.

The Group had cash and cash equivalents of approximately HK\$263.1 million as at 31 March 2019, representing a decrease of approximately 35.6% against approximately HK\$408.6 million as at 31 March 2018. Approximately 61.7%, 32.8% and 3.3% of the total cash and cash equivalents were denominated in US dollars, Renminbi and Hong Kong dollars respectively, and the remainders were in other currencies. As at 31 March 2019, the Group had aggregated banking facilities of approximately HK\$160.6 million (2018: HK\$160.6 million) for loans and trade financing, which were fully available for use.

Foreign Exchange Exposure

The Group mainly operates in Hong Kong and China with most transactions settled in Hong Kong dollars, Renminbi and US dollars. The Group is mainly exposed to foreign exchange risk arising from future commercial transactions, recognised assets and liabilities denominated in currencies other than the functional currency of the group entities to which they relate.

During the year, the Group had recorded a net foreign exchange gain of approximately HK\$7.1 million mainly due to the depreciation of Renminbi, while a net foreign exchange loss of approximately HK\$16.4 million was recorded in last year.

The recent fluctuation of Renminbi directly affected our operating costs. The Group will continuously monitor and enter foreign exchange forward contracts where appropriate.

財務回顧

流動資金及財務資源

本集團維持強健的財務狀況。於2019年3月31日,流動資產淨值約為573,900,000港元(2018:590,500,000港元)。本集團之流動及速動比率分別約為2.9倍(2018:2.9倍)及1.9倍(2018:2.1倍)。

本集團於2019年3月31日之現金及現金等價物約為263,100,000港元,較2018年3月31日約為408,600,000港元下跌約35.6%。現金及現金等價物中約61.7%、32.8%及3.3%分別為美元、人民幣及港元計值,其餘則為其他貨幣計值。於2019年3月31日,本集團之銀行信貸額合共約為160,600,000港元(2018:160,600,000港元)作貸款及貿易信貸,該信貸額可供完全使用。

外匯風險

本集團主要於香港及中國經營業務,交易主要以港元、人民幣及美元結算。本集團所承擔之外匯風險主要來自未來商業交易、確認以集團實體相關功能貨幣以外之貨幣結算之資產及負債。

於本年度,本集團錄得匯兑收益淨額約為7,100,000港元,主要由於人民幣貶值引致,而去年錄得匯兑虧損淨額約為16,400,000港元。

人民幣近期的波動直接影響本集團營運成本。本集團 會持續監控外匯風險並於適當時候訂立外匯遠期合約。

Financial review (Continued)

Employee Information

As at 31 March 2019, the Group employed a total of approximately 4,500 (2018: 4,100) employees. The staff costs (including the directors' emoluments) accounted for approximately HK\$397.8 million during the year (2018: HK\$340.2 million).

The Group has developed its human resources policies and procedures based on performance and merit. Employees are rewarded on a performance-related basis within the general framework of its salary and bonus system. Discretionary bonus is linked to the profit performance of the Group as well as individual performance. Benefits include staff accommodation, medical schemes, share option scheme, Mandatory Provident Fund for employees in Hong Kong and state-sponsored retirement plans for employees in China. The Group has also developed training programs to its management and employees to ensure they are properly trained.

Financial Guarantee

As at 31 March 2019, the Company had provided corporate guarantees of approximately HK\$155.7 million (2018: HK\$155.7 million) to secure banking facilities of its subsidiaries. No facilities were utilised by the subsidiaries as at 31 March 2019 and 2018.

財務回顧(續)

僱員資料

於2019年3月31日,本集團共聘用約4,500名(2018: 4,100名)僱員。於年內僱員支出(包括董事酬金)約為397,800,000港元(2018: 340,200,000港元)。

本集團亦根據工作表現及成績制訂人力資源政策及程序。僱員報酬是根據慣常之薪酬及花紅制度按員工表現給予的。酌情花紅視乎本集團之溢利表現及個別員工之表現而定,而僱員福利已包括宿舍、醫療計劃、購股權計劃、香港僱員之強制性公積金計劃及中國僱員之國家退休金計劃。本集團亦已為其管理層及僱員提供培訓計劃,以確保彼等獲得適當培訓。

財務擔保

於2019年3月31日,本公司提供約為155,700,000港元 (2018:155,700,000港元)之企業擔保,以作為其附屬 公司之銀行融資之擔保。於2019年及2018年3月31日, 附屬公司並沒有使用任何信貸額。

Biographical Details of Directors and Senior Management

董事及高級管理層履歷

Executive Director

Mr. YEUNG Chi Hung, Johnny, M.H., aged 74, is a co-founder of the Group. He has been the Chairman and the executive Director since 2000 and was appointed as Chief Executive Officer of the Company on 1 October 2011. Mr. Yeung is responsible for the overall strategic planning and business development of the Group. He is instrumental in the formulation and implementation of the business policies of the Group. Mr. Yeung was elected the Honorary Fellowship 2004 by The Professional Validation Council of Hong Kong Industries, Directors of The Year Awards 2007 (executive Director): Listed Companies (SEHK - Non Hang Seng Index Constituents) by The Hong Kong Institute of Directors. In 2014, he was awarded the University Fellow of The Hong Kong Polytechnic University, re-elected the Industrial Fellow of Warwick University and the Medal of Honour ("M. H.") at the Seventeenth Anniversary of the Establishment of the HKSAR. Mr. Yeung has over 50 years of experience in the electronics and acoustics industry and he was elected the Outstanding Achievement Award of Hong Kong Electronics Industry Council in April 2018. In addition, Mr. Yeung is the Executive Committee Member of the Chinese Manufacturers' Association of Hong Kong, the President of Hong Kong Wong Tai Sin Industry and Commerce Association, the Member of Innovation and Technology Training Board of the Vocational Training Council, the Honorary Chairman of Hong Kong Electronics Industries Association and the Honorary Chairman & the Vice Chairman of Dongguan Electronics Industries Association, the Deputy Supervisor and the President of Humen Branch of Dongguan City Association of Enterprises with Foreign Investment respectively and also the Trustee of Bright Future Charitable Foundation. Mr. Yeung is the father of Mr. Yeung Siu Chung, Ben, the executive Director of the Company.

Mr. YUEN Yee Sai, Simon, aged 77, is a co-founder of the Group. He has been the Joint Deputy Chairman and the executive Director since 2000. Mr. Yuen is responsible for the overall strategic planning of production and operation related affairs of the Group. He was elected the Associateship 2004 by The Professional Validation Council of Hong Kong Industries. Mr. Yuen has over 50 years of experience in the electronics industry and has in depth knowledge of trading in the PRC. In addition, he is the Honorary Citizen of Dongguan City and Humen Town. Mr. Yuen is the father of Mr. Yuen Chi King, Wyman, the executive Director of the Company.

Mr. CHOW Man Yan, Michael, aged 70, is a co-founder of the Group. He has been the Joint Deputy Chairman and the executive Director since 2000. He is responsible for the overall strategic planning of related affairs of the Group. Mr. Chow was elected the Associateship 2004 by The Professional Validation Council of Hong Kong Industries and the Distinguished Service for Community Building of the Secretary for Home Affairs' Commendation Scheme in the year of 2015-2016. He has over 50 years of experience in the electronics and acoustics industry, especially in production and material management and inventory control. Mr. Chow is the brother of Ms. Chow Lai Fung, the executive Director of the Company.

執行董事

楊志雄先生, M.H., 74歲, 本集團聯合創辦人。自 2000年出任本集團主席及執行董事,並於2011年10月1 日委任為本公司之行政總裁。楊先生負責本集團之整 體策略性規劃及業務發展。彼對於為本集團制訂及業 務政策上作出重大貢獻。楊先生於2004年獲香港工業 專業評審局頒發榮譽院士、2007年獲香港董事學會頒 發傑出董事獎(執行董事):上市公司(香港交易所一非 恒生指數成分股)、2014年獲香港理工大學頒發院士及 英國華威大學再度頒發工業院十及香港特別行政區成 立十七周年獲授榮譽勳章(「M. H.」)。彼於電子及音響 行業積逾50多年經驗,更於2018年4月獲香港電子業總 會頒發香港電子業傑出成就獎。此外,楊先生為中華 廠商聯合會常務會董、香港黃大仙工商業聯會會長、 職業訓練局創新及科技訓練委員會委員、香港電子業 商會榮譽會長以及東莞電子業商會名譽會長及副會 長、東莞市外商投資企業協會副監事長及虎門分會會 長,亦為鵬程慈善基金信託人。楊先生是本公司執行 董事楊少聰先生之父親。

源而細先生,77歲,本集團聯合創辦人,自2000年出 任本集團之聯席副主席及執行董事。源先生負責本集 團生產事務及營運之整體策略性規劃。彼於2004年獲 香港工業專業評審局頒發副院士。源先生在電子行業 方面積逾50多年經驗,並對中國貿易具有深入了解。 此外,彼乃東莞市榮譽市民及虎門鎮榮譽市民。彼為 本公司執行董事源子敬先生之父親。

周文仁先生,70歲,本集團聯合創辦人,自2000年出 任本集團之聯席副主席及執行董事。周先生負責本集 團事務之整體策略性規劃。彼於2004年獲香港工業專 業評審局頒發副院士,更於2015-2016年度獲民政事務 局局長嘉許計劃授予傑出社區服務人士獎 。周先生於 電子及音響行業(特別是生產及物料管理及存貨控制) 積逾50多年經驗。周先生為本公司之執行董事周麗鳳 女士之胞兄。

Executive Director (Continued)

Mr. YUEN Chi King, Wyman, aged 44, is an executive Director of the Group. Mr. Yuen joined the Group in August 2006 and is responsible for overseeing the implementation of corporate strategy and the financial functions of the Group. Mr. Yuen graduated from the University of Toronto, Canada with a Bachelor degree of Commerce and from Saint Louis University, United States of America with a Master degree of Finance. Prior to joining the Group, Mr. Yuen has worked for a few regional financial securities institutions and was responsible for the provision of corporate finance advisory services. Mr. Yuen has more than 10 years of experience in financial securities industry and he is a member of the American Institute of Certified Public Accountants. Mr. Yuen is the son of Mr. Yuen Yee Sai, Simon, the Joint Deputy Chairman of the Company.

Mr. YEUNG Siu Chung, Ben, aged 43, is an executive Director and Chief Operating Officer of the Group. In November 2002, Mr. Yeung joined Fujikon Industrial Company Limited, a subsidiary of the Group, in which he served in numerous sales and marketing and project management positions for about 3 years. Mr. Yeung re-joined the Group as an executive Director in August 2007 and is responsible for overseeing the business development functions and implementing the corporate strategy of the Group, and committed to modernise the company's management system. He holds a Master of Business Administration degree from Yale University in the United States of America and a Bachelor of Science degree in International Business from Pepperdine University in the United States of America. Mr. Yeung has more than 10 years of working experience in an engineering and marketing capacity. Mr. Yeung was elected 2013 Young Industrialist Awards of Hong Kong by Federation of Hong Kong Industries and awarded the Most Valuable CIO by BT Media/CSDN in 2014. In addition, Mr. Yeung is actively engaged in different non-governmental organisations. He is a member of the National Committee of CPPCC of Sihui County, a member of Executive Committee of the Hong Kong Young Industrialists Council, a member of the Entrepreneurs' Organization (EO), a member of the Youth Committee of Beijing Chinese Overseas Friendship Association (Hong Kong), a member of the Youth Officer of Hong Kong Wong Tai Sin Industry & Commerce Association, a member of the Young Executive Council of Federation of Hong Kong Industries and the Current Advisor of the Yan Chai Hospital Board Office. He is the son of Mr. Yeung Chi Hung, Johnny, who is the Chairman and Chief Executive Officer of the Company.

Ms. CHOW Lai Fung, aged 55, is an executive Director of the Group. Ms. Chow joined the Group in March 2001 and was appointed as executive Director on 1 August 2007. She is the Chief Financial Officer and Company Secretary of the Group. She graduated from the University of Missouri-Kansas City, United States of America with a Bachelor of Science degree in Accounting. She has over 20 years of experience in management, accounting and finance. Ms. Chow is a member of the Hong Kong Institute of Certified Public Accountants. She is the sister of Mr. Chow Man Yan, Michael, the Joint Deputy Chairman of the Company.

執行董事(續)

源子敬先生,44歲,本集團之執行董事。源先生於2006年8月加入本集團,負責監察本集團的企業策略和財務職能。源先生畢業於加拿大多倫多大學及美國聖路易大學,分別取得商學學士學位及金融碩士學位。於加入本集團前,源先生曾於多間區內金融證券機構任職,負責提供企業融資顧問服務。源先生於金融證券業方面擁有逾10年經驗,彼為美國會計師公會會員。源先生為本公司聯席副主席源而細先生之兒子。

楊少聰先生,43歲,本集團之執行董事及首席營運 總監。楊先生曾於2002年11月加入本集團之附屬公司 富士高實業有限公司,彼於該公司擔任多項銷售及市 場營銷以及項目管理職務約3年。楊先生於2007年8月 重新加入本集團作為執行董事,並負責監督本集團之 業務發展和企業策略及致力優化集團系統使公司之管 理現代化。彼持有美國耶魯大學之工商管理碩士學 位及美國佩珀代因大學國際工商理學士學位。楊先生 於工程及市場營銷方面擁有逾10年工作經驗。楊先生 分別於2013年獲香港工業總會頒發香港青年工業家獎 及2014年獲BT傳媒聯合CSDN共同頒發最具價值CIO。 此外,楊先生積極參與不同的商會。彼為政協四會市 委員會委員、香港青年工業家協會執行委員、創業者 組織(EO)成員、北京海外聯誼會(香港)青年委員會委 員、香港黃大仙工商業聯會青年幹事、香港工業總會 青年委員會會員以及仁濟醫院董事會當年顧問。彼為 本公司主席兼行政總裁楊志雄先生之兒子。

周麗鳳女士,55歲,本集團之執行董事。周女士於2001年3月加入本集團,並於2007年8月1日獲委任為本公司執行董事。彼為本集團之首席財務總監兼公司秘書。周女士畢業於美國密蘇裡大學肯薩斯分校,並持有會計專業理學士學位。彼於管理、會計及財務方面擁有逾20年經驗。彼為香港會計師公會會員。周女士為本公司之聯席副主席周文仁先生之胞妹。

Independent non-executive Director

Dr. CHUNG Chi Ping, Roy, aged 66, was appointed as an independent non-executive Director, a member of each of the Remuneration Committee, the Nomination Committee and the Audit Committee of the Company on 1 April 2014.

Dr. Chung holds a Doctor of Engineering Degree from the University of Warwick, United Kingdom and a Doctor of Business Administration Degree from City University of Macau. He was re-appointed as an Industrial Professor by the University of Warwick, United Kingdom in December 2015. Dr. Chung was awarded an Honorary Doctor of Business Administration by the Lingnan University in 2015, an Honorary Doctor of Business Administration by the Hong Kong Polytechnic University in 2007 and an Honorary Doctorate Degree by the University of Newcastle, New South Wales, Australia in 2006. He was awarded the Gold Bauhinia Star (GBS) Medal and the Bronze Bauhinia Star (BBS) Medal by The Government of the Hong Kong Special Administrative Region ("The Government of the HKSAR") on 30 June 2017 and 1 July 2011 respectively. Dr. Chung was appointed as Justice of Peace by The Government of the HKSAR on 1 July 2005. He won the Hong Kong Young Industrialists Award in 1997 and was further awarded the Industrialist of the Year in November 2014.

Dr. Chung is highly dedicated to the advancement of industry. He was the Chairman of the Federation of Hong Kong Industries from July 2011 to July 2013 and has been the Honorary President of the Federation since 5 July 2013. In addition, Dr. Chung has been appointed as the Chairman of Vocational Training Council since 1 January 2018 and he holds positions on a number of The Government of the HKSAR advisory committees. Dr. Chung is also an active member of many social committees and associations. Dr. Chung is the Founder and Chairman of Bright Future Charitable Foundation, and whereby Mr. Yeung Chi Hung, Johnny, executive Director of the Company, is one of the trustees.

Dr. Chung is a co-founder and non-executive director of Techtronic Industries Company Limited (stock code: 669), a company listed on the Hong Kong Stock Exchange. He is also an independent non-executive director of TK Group (Holdings) Limited (stock code: 2283) and Vitasoy International Holdings Limited (stock code: 345), both companies are listed on the Hong Kong Stock Exchange.

Mr. CHE Wai Hang, Allen, aged 51, had been an independent non-executive Director of the Company for 4 years since March 2000. In June 2005, Mr. Che re-joined the Company as an independent non-executive Director. He holds a bachelor of laws degree and a postgraduate certificate in laws from The University of Hong Kong. Mr. Che was admitted as a solicitor of the Supreme Court of Hong Kong in 1993 and also became as a member of The Law Society of Hong Kong in the same year. Mr. Che has been practicing as a solicitor in Hong Kong over 20 years and is currently a partner of Wong, Hui & Co., Solicitors.

獨立非執行董事

鍾志平博士,66歲,於2014年4月1日獲委任為本公司 獨立非執行董事、薪酬委員會、提名委員會及審核委 員會之成員。

鍾博士持有英國華威大學工程學博士學位及澳門城市大學工商管理博士學位。彼於2015年12月獲英國華威大學再次委任為工程教授。鍾博士分別於2015年獲嶺南大學頒授榮譽工商管理學博士,2007年獲香港理工大學頒授榮譽工商管理博士及於2006年獲澳洲紐卡斯爾大學頒授榮譽博士銜。彼分別於2017年6月30日及2011年7月1日獲香港特別行政區政府(「香港特區政府」)頒授金紫荊星章以及銅紫荊星章。鍾博士於2005年7月1日獲香港特區政府委任為太平紳士。彼於1997年榮獲香港青年工業家獎,於2014年11月更獲頒傑出工業家獎。

鍾博士推動香港工業發展不遺餘力,於2011年7月至2013年7月曾出任香港工業總會主席,亦自2013年7月5日起為該會之名譽會長。此外,鍾博士於2018年1月1日獲委任為職業訓練局主席,並分別出任香港特區政府多個諮詢委員會成員。鍾博士也熱心參與眾多社福機構,服務社群。鍾博士亦為鵬程慈善基金創辦人及主席,而本公司執行董事楊志雄先生亦為信託人之一。

鍾博士為於香港聯交所上市之創科實業有限公司(股份代號:669)之聯合創辦人之一及非執行董事。彼亦擔任東江集團(控股)有限公司(股份代號:2283)及維他奶國際集團有限公司(股份代號:345)之獨立非執行董事,兩間公司均於香港聯交所上市。

車偉恒先生,51歲,自2000年3月起曾出任本公司獨立 非執行董事4年。於2005年6月,車先生再次出任本公司獨立非執行董事。彼獲香港大學頒發法律學士學位 及法律專業證書。車先生於1993年獲認許為香港最高 法院律師,並於同年成為香港律師公會會員。車先生 作為香港執業律師逾20年,現時為黃許律師行合夥人。

Independent non-executive Director (Continued)

Mr. LEE Yiu Pun, aged 57, has been an independent non-executive Director since June 2005. Mr. Lee holds a bachelor of commerce degree majoring in accounting and marketing from the University of Calgary, Canada. He is an associate member of the Hong Kong Institute of Certified Public Accountants. Mr. Lee worked as the group financial controller of S.A.S. Dragon Holdings Limited from 1994 to 1999, the financial controller of Magician Industries (Holdings) Limited from 1999 to 2000, and deputy finance director of Henderson China Holdings Limited from 2000 to 2001, all of which are listed on the Hong Kong Stock Exchange. Mr. Lee is currently the vice president of finance of a private group of companies.

Senior Management

Mr. MAN Yu Ming, aged 79, is the Managing Director of Fujikon Packing Material Company Limited. He joined the Group in July 1987.

Mr. CHEUNG Ying Chun, aged 66, is the Managing Director of Fujikon Precision Metal Products Limited. He joined the Group in September 1988.

Mr. LAM Man Tai, Vincent, aged 52, is the Executive Vice President of Operation of Fujikon Industrial Company Limited. He joined the Group in March 2012.

獨立非執行董事(續)

李耀斌先生,57歲,從2005年6月起成為本公司獨立非 執行董事。李先生持有加拿大The University of Calgary 之商科學士學位,主修會計及市場推廣。彼為香港會 計師公會會員。李先生於1994年至1999年期間在時捷 集團有限公司任職集團財務總監。於1999年至2000年 期間在通達工業(集團)有限公司任職財務總監,並於 2000年至2001年在恆基中國集團有限公司任職副財務 董事,上述所有公司均在於香港聯交所上市。李先生 現時於一家私人集團公司仟職財務副總裁。

高級管理層

萬汝明先生,79歲,富士高包裝物料有限公司之董事 總經理。彼於1987年7月加入本集團。

張應鎮先生,66歲,富士高精密五金製品有限公司之 董事總經理。彼於1988年9月加入本集團。

林文泰先生,52歲,富士高實業有限公司之營運執行 副總裁。彼於2012年3月加入本集團。

Report of the Directors

董事會報告

The directors (the "Directors") of Fujikon Industrial Holdings Limited (the "Company") have the pleasure of presenting the annual report together with the audited financial statements of the Company and its subsidiaries (together, the "Group") for the year ended 31 March 2019.

富士高實業控股有限公司(「本公司」)董事(「董事」)於 然提呈本公司及其附屬公司(統稱「本集團」)截至2019 年3月31日止年度之年報及經審計財務報表。

Principal activities and segment analysis of operations

The principal activity of the Company is investment holding. The activities of the subsidiaries are set out in Note 11 to the consolidated financial statements. An analysis of the Group's performance for the year by segment information is set out in Note 5 to the consolidated financial statements.

Business review

A fair review of the business of the Group during the year and a discussion on the Group's future business development are set out in the sections headed "Chairman's Statement" and "Management Discussion and Analysis" on pages 6 to 13 of this annual report.

A summary of the key performance indicators of the Group is set out in the section headed "Financial Highlights" on page 2 of this annual report. Save as (i) the Market Misconduct Tribunal's order to the Company as set out in the section headed "Corporate Governance Report" under the paragraph headed "Hong Kong Market Misconduct Tribunal proceedings"; and (ii) the potential impact on the Group's business as a result of the continuous Sino-US trade war, no important event affecting the Group has occurred since the year-end date 31 March 2019.

The business operations and results may be affected by various factors. The discussion of principal risks and uncertainties faced by the Group are set out in the sections headed "Chairman's Statement" and "Management Discussion and Analysis" on pages 6 to 13 of this annual report. The financial risk factors are set out in Note 3 to the consolidated financial statements. Details of risk management are set out in the section headed "Corporate Governance Report" under the paragraph headed "Risk management and internal control" on pages 39 to 40 of this annual report.

In addition, discussions on the environmental policies and performance, compliance with the relevant local laws and regulations that have a significant impact on the Group and the account of the key relationships of the Group with its employees, customers and suppliers are set out in the section headed "Environmental, Social and Governance Report" on pages 47 to 69 of this annual report.

主要業務及營運分部分析

本公司之主要業務為投資控股,其附屬公司之業務載 列於綜合財務報表附註11。本集團於本年度業績之分 部資料分析載列於綜合財務報表附註5。

業務回顧

有關本集團年內業務之公平回顧及有關本集團未來業 務發展之討論載於本年報第6至13頁之「主席報告」及 「管理層討論及分析」兩節。

有關本集團主要表現指標之概要載於本年報第2頁之 「財務摘要」一節。除(i)「企業管治報告」一節內「香港市 場失當行為審裁處研訊程序」所載市場失當行為審裁處 對本公司發出的命令;及(ii)中美貿易戰持續可能對本 集團業務帶來潛在影響外,自年結日(即2019年3月31 日)以來,並無發生對本集團構成影響之重大事件。

業務營運及業績或會受多種因素影響。有關本集團所 面臨主要風險及不確定因素之討論載於本年報第6至13 頁之「主席報告」及「管理層討論及分析」兩節。財務風 險因素載於綜合財務報表附註3。風險管理詳情載於本 年報第39至40頁之「企業管治報告」一節內「風險管理及 內部監控」一段。

此外,有關環境政策及表現之討論、對本集團構成重 大影響之地方相關法律法規之遵守情況以及本集團與 其僱員、客戶及供應商之主要關係論述載於本年報第 47至69頁之「環境、社會及管治報告」一節。

Results and appropriations

The results of the Group for the year are set out in the consolidated statement of comprehensive income on page 78 of this annual report.

Dividends

An interim dividend of HK4.0 cents per ordinary share was paid during the year. The Directors recommended the payment of a final dividend of HK5.0 cents per ordinary share (the "Dividend"), subject to the approval by the shareholders at the forthcoming annual general meeting (the "Annual General Meeting"). The Dividend is expected to be paid on 21 August 2019, to those shareholders whose names appeared on the register of members of the Company on 5 August 2019.

Other reserves

Movements in other reserves of the Group and the Company during the year are set out in Notes 20 and 34(b) to the consolidated financial statements respectively.

Share capital and share options

Details of movements in share capital and share options of the Company are set out in Notes 18 and 19 to the consolidated financial statements respectively.

Distributable reserves

As at 31 March 2019, the Company's reserves of approximately HK\$138,800,000 (subject to provisions of the Companies Act 1981 of Bermuda (as amended)) and retained earnings of approximately HK\$35,131,000 were available for distribution to the Company's shareholders.

Pre-emptive rights

There is no provision for pre-emptive rights under the Company's bye-laws (the "Bye-Laws") and the laws in Bermuda.

Purchase, sale or redemption of shares

Neither the Company nor any of its subsidiaries has purchased, sold or redeemed any of the Company's shares during the year.

業績及撥款

本集團本年度之業績載列於本年報第**78**頁之綜合全面 收益表。

股息

年內已派發中期股息每股普通股4.0港仙。董事建議每股普通股派付末期股息5.0港仙(「股息」),惟須待股東於應屆股東週年大會(「股東週年大會」)上批准作實。股息預期於2019年8月21日向2019年8月5日名列本公司股東名冊之股東派付。

其他儲備

本集團及本公司於年內其他儲備之變動分別載列於綜合財務報表附註20及34(b)。

股本及購股權

本公司股本及購股權之變動詳情分別載列於綜合財務報表附註18及19。

可供分派儲備

於2019年3月31日,本公司可供分派予本公司股東之儲備約為138,800,000港元(受百慕達《1981年公司法》(經修訂)之條文所限)及保留溢利約為35,131,000港元。

優先認購權

本公司之公司細則(「公司細則」)及百慕達法例並無載有優先認購權之規定。

購買、出售或贖回股份

本公司及其任何附屬公司於年內概無購買、出售或贖 回任何本公司股份。

Donations

Charitable and other donations made by the Group during the year amounted to approximately HK\$176,000.

Property, plant and equipment

Details of movements in property, plant and equipment of the Group during the year are set out in Note 6 to the consolidated financial statements.

Retirement schemes

Particulars of retirement schemes are set out in Note 32 to the consolidated financial statements.

Five-year financial summary

A summary of the Group's financial information for the last five financial years is set out on pages 3 to 5 of this annual report.

Directors

The Directors who held office during the year and up to the date of this report were:

Executive Directors

Mr. Yeung Chi Hung, Johnny

Mr. Yuen Yee Sai, Simon

Mr. Chow Man Yan, Michael

Mr. Yuen Chi King, Wyman

Mr. Yeung Siu Chung, Ben

Ms. Chow Lai Fung

Independent non-executive Directors

Dr. Chung Chi Ping, Roy

Mr. Che Wai Hang, Allen

Mr. Lee Yiu Pun

According to the Bye-Laws, one-third of the Directors for the time being shall retire from office by rotation provided that every Director shall be subject to retirement at an annual general meeting at least once every three years. Pursuant to Bye-Law 99, Mr. Yeung Siu Chung, Ben, Ms. Chow Lai Fung and Dr. Chung Chi Ping, Roy will retire from the office of Directors by rotation at the Annual General Meeting. Such Directors, being eligible, will offer themselves for re-election at the Annual General Meeting. All the other Directors will remain in office.

Brief biographical details of the Directors who will be proposed for reelection at the Annual General Meeting are set out on pages 14 to 17.

捐款

本集團於本年度之慈善及其他捐款約為176,000港元。

物業、廠房及設備

本集團於本年度物業、廠房及設備之變動詳情載列於 綜合財務報表附註**6**。

退休金計劃

退休金計劃詳情載列於綜合財務報表附註32。

五年財務撮要

本集團過去五個財政年度之財務資料之撮要載列於本 年報第3至5頁。

董事

年內及截至本報告日期任職之董事如下:

執行董事

楊志雄先生

源而細先生

周文仁先生

源子敬先生

楊少聰先生

周麗鳳女士

獨立非執行董事

鍾志平博士

車偉恒先生

李耀斌先生

根據公司細則,當時三分之一在任董事須輪值退任,惟各董事須至少每隔三年在股東週年大會上輪值退任一次。根據公司細則第99條,楊少聰先生、周麗鳳女士及鍾志平博士將於股東週年大會上輪流退任董事職務。該等董事符合資格且願意於股東週年大會膺選連任。其餘所有董事將繼續任職。

擬將於應屆股東週年大會上膺選連任的董事的簡歷資 料載於第14至17頁。

Directors' service contracts

None of the Directors has an unexpired service contract which is not determinable by the Company or any of its subsidiaries within one year without payment of compensation other than statutory compensation.

Independence of independent non-executive Directors

The Company has received from each of the independent non-executive Director an annual confirmation of independence pursuant to Rule 3.13 of the Rules Governing the Listing of Securities on The Stock Exchange of Hong Kong Limited (the "Listing Rules") and considers all independent non-executive Directors to be independent.

Directors' and chief executive's interests in shares, underlying shares and debentures of the Company or its associated corporations

As at 31 March 2019, the Directors and chief executive of the Company had the following interests or short positions in the shares, underlying shares and debentures of the Company or its associated corporations (within the meaning of Part XV of the Securities and Futures Ordinance (Chapter 571 of the Laws of Hong Kong) (the "SFO")) as recorded in the register required to be kept under Section 352 of the SFO, or as otherwise notified to the Company and The Stock Exchange of Hong Kong Limited (the "Stock Exchange") pursuant to the Model Code for Securities Transactions by Directors of Listed Issuers (the "Model Code"), were as follows:

Interests in the Company

Number of ordinary shares of HK\$0.1 each (the "Shares") 每股0.1港元之普通股(「股份」)數目

董事服務合約

董事概無訂立任何本公司或其任何附屬公司不得於一年內終止而毋須作出賠償(法定補償除外)之未屆滿服務合約。

獨立非執行董事之獨立性

本公司已接獲各獨立非執行董事根據香港聯合交易所有限公司證券上市規則(「上市規則」)第3.13條發出之年度獨立性確認函,並認為所有獨立非執行董事均屬獨立人士。

董事及主要行政人員於本公司或其聯營公司之股份、相關股份及債券之權益

於2019年3月31日,本公司董事及主要行政人員於本公司或其聯營公司(定義見證券及期貨條例(香港法例第571章)(「證券及期貨條例」)第XV部)之股份、相關股份及債券中擁有下列須記入根據證券及期貨條例第352條所存置之登記冊,或根據上市發行人董事進行證券交易的標準守則(「標準守則」)須知會本公司及香港聯合交易所有限公司(「聯交所」)之權益或淡倉:

於本公司之權益

Interest of

Number of underlying Shares (in respect of share options)⁽⁴⁾ 相關股份數目(就 購股權而言)⁽⁴⁾

Name of Directors 董事姓名		Beneficial interests 實益權益	Beneficiary of a trust 信託權益	controlled corporations 受控制法團權益	Beneficial interests 實益權益	Total 總計	*Approximate percentage of shareholding *概約持股百分比
Yeung Chi Hung, Johnny	楊志雄	11,757,000	-	42,571,500 ⁽¹⁾	-	54,328,500	12.76%
Yuen Yee Sai, Simon	源而細	1,000	_	64,571,500 ⁽²⁾	410,000	64,982,500	15.26%
Chow Man Yan, Michael	周文仁	8,355,000	_	70,571,500 ⁽³⁾	_	78,926,500	18.53%
Yuen Chi King, Wyman	源子敬	_	_	_	4,020,000	4,020,000	0.94%
Yeung Siu Chung, Ben	楊少聰	32,020,000	42,571,500	<u> </u>	_	74,591,500	17.52%
Chow Lai Fung	周麗鳳	1,020,000	-	-	3,000,000	4,020,000	0.94%

^{*} The percentage has been compiled based on the total number of Shares in issue (i.e. 425,839,000 Shares) as at 31 March 2019.

* Annrovimato

有關百分比乃按於2019年3月31日已發行股份總數(即425,839,000股股份)計算。

Directors' and chief executive's interests in shares, underlying shares and debentures of the Company or its associated corporations (Continued)

Interests in the Company (Continued)

Notes:

- 1. The 42,571,500 Shares are held by Loyal Fair Group Limited, a private limited company wholly owned by Silverfun Property (PTC) Ltd, which was in turn wholly owned by Golden Hope Financial Limited. Silverfun Property (PTC) Ltd was the trustee of Yeung Unit Trust, which was then beneficially owned by the Yeung Family Trust, a discretionary trust and the objects of which were the family members of Mr. Yeung Chi Hung, Johnny, including Mr. Yeung Siu Chung, Ben. Golden Hope Financial Limited was wholly owned by Mr. Yeung Chi Hung, Johnny.
- 2. The 64,571,500 Shares are held by Sky Talent Enterprises Limited, a private limited company beneficially wholly owned by Mr. Yuen Yee Sai, Simon.
- The 70,571,500 Shares are held by Asia Supreme Limited, a private limited company beneficially wholly owned by Mr. Chow Man Yan, Michael.
- 4. Share options were granted to the Directors under the share option schemes of the Company, details of which are separately disclosed under the paragraph headed "Directors' rights to acquire shares or debentures" below.

Save as disclosed above, none of the Directors and chief executive of the Company had any interests and short positions in the Shares, underlying Shares and debentures of the Company or its associated corporations (within the meaning of the SFO) as recorded in the register required to be kept under Section 352 of the SFO, or as otherwise required to be notified to the Company and the Stock Exchange pursuant to the Model Code as at 31 March 2019.

Information on share option schemes

The Company adopted share option schemes under which it may grant options to eligible participants (including executive Directors) to subscribe for Shares. Details of the schemes are set out in Note 19 to the consolidated financial statements.

Pursuant to the ordinary resolutions of the Company passed on 21 August 2002, the Company adopted a share option scheme (the "Old Scheme"). At the annual general meeting of the Company held on 3 August 2012, an ordinary resolution was passed for the adoption of a new share option scheme (the "New Scheme") and the termination of the Old Scheme.

董事及主要行政人員於本公司或其聯營公司之股份、相關股份及債券之權益(續)

於本公司之權益(續)

附註:

- 該42,571,500股股份由Loyal Fair Group Limited持有。
 Loyal Fair Group Limited為一間由Silverfun Property (PTC)
 Ltd全資擁有的私人有限公司,而Silverfun Property (PTC)
 Ltd由Golden Hope Financial Limited全資擁有。Silverfun
 Property (PTC) Ltd為Yeung Unit Trust之信託人,Yeung
 Unit Trust由全權信託基金Yeung Family Trust(其受益人為
 楊志雄先生的家族成員,包括楊少聰先生)實益擁有。
 Golden Hope Financial Limited由楊志雄先生全資擁有。
- 2. 該64,571,500股股份由Sky Talent Enterprises Limited持有,Sky Talent Enterprises Limited為一間由源而細先生全資實益擁有的私人有限公司。
- 3. 該70,571,500股股份由Asia Supreme Limited持有,Asia Supreme Limited為一間由周文仁先生全資實益擁有的私人有限公司。
- 4. 購股權乃根據本公司購股權計劃授予董事,購股權計劃 詳情於下文「董事購入股份或債券之權利」一段中另行披 露。

除上文所披露者外,於2019年3月31日,概無本公司董事及主要行政人員於本公司或其聯營公司(定義見證券及期貨條例)之股份、相關股份及債券中擁有任何須記入根據證券及期貨條例第352條所存置之登記冊之權益及淡倉,或須根據標準守則知會本公司及聯交所之權益及淡倉。

購股權計劃之資料

本公司已採納購股權計劃。據此,本公司可向合資格 參與者(包括執行董事)授出可認購股份之購股權。有 關計劃詳情載列於綜合財務報表附註19。

根據本公司於2002年8月21日通過之普通決議案,本公司採納一項購股權計劃(「舊計劃」)。於2012年8月3日所舉行之本公司股東週年大會上,通過一項普通決議案以採納新購股權計劃(「新計劃」)並終止舊計劃。

Information on share option schemes (Continued)

Subject to the exercise periods, all options (to the extent not already exercised) granted prior to the termination of the Old Scheme shall continue to be valid and exercisable in accordance with the Old Scheme. As at 31 March 2019, no options were granted under the New Scheme.

The principal terms of the New Scheme are as follows:

1. Purpose of the New Scheme

As incentive or rewards to eligible participants for their contribution to the Group.

2. Eligible participants of the New Scheme

Any eligible employee (whether full-time or part-time, including any executive Director), any non-executive Director, any shareholder, any supplier and any customer of the Company or any of its subsidiaries or any entity in which any member of the Group holds any equity interest, and any other party having contribution to the development of the Group.

3. Total number of Shares available for issue under the New Scheme and percentage to the issued share capital as at 31 March 2019

41,013,900 Shares (approximately 9.63% of the total issued share capital as at 31 March 2019).

4. Maximum entitlement of each participant under the New Scheme

Not exceeding 1% of the issued share capital of the Company for the time being in any 12-month period. Any further grant of options in excess of such limit must be separately approved by the Company's shareholders in general meeting.

5. The period within which the Shares must be taken up under an option

A period (which may not expire later than 10 years from the date of offer of that option) to be determined and notified by the Directors to the grantee thereof.

購股權計劃之資料(續)

受行使期間所規限,所有於舊計劃終止前授出之購股權(以尚未行使者為限)將繼續有效,並可根據舊計劃 予以行使。於2019年3月31日,並無根據新計劃授出任何購股權。

新計劃之主要條款如下:

1. 新計劃之目的

作為合資格參與者為本集團所作貢獻之獎勵或獎 賞。

2. 新計劃之合資格參與者

本公司或其任何附屬公司或本集團任何成員公司 持有任何股權之任何實體之任何合資格僱員(不 論全職或兼職,包括任何執行董事)、任何非執 行董事、任何股東、任何供應商及任何客戶,以 及對本集團發展貢獻良多之任何其他人士。

3. 新計劃可供發行之股份總數及佔2019年3月 31日已發行股本之百分比

41,013,900股股份(相當於**2019**年**3**月**31**日已發行股本總額約**9.63%**)。

4. 各參與者根據新計劃可獲發行之股份數目上 四

於任何12個月期間不超過本公司當時已發行股本之1%。超過此上限的任何進一步購股權批授必須經本公司股東於股東大會逐項批准。

5. 必須根據購股權認購股份之期限

購股權認購期限將由董事釐定及通知承授人,但 該期限不得遲於購股權要約當日起計**10**年。

Information on share option schemes (Continued)

The minimum period for which an option must be held before it can be exercised

Unless otherwise determined by the Directors, there is no minimum period required under the New Scheme for the holding of an option before it can be exercised.

The amount payable on application or acceptance of the option and the period within which payments or calls must or may be made

A remittance in favour of the Company of HK\$1.0 on or before the date of acceptance (which may not be later than 21 days from the date of offer).

8. The basis of determining the exercise price

Being determined by the Directors and being not less than the highest of:

- a. the closing price of the Shares as stated in the Stock Exchange's daily quotations sheet on the date of offer;
- the average closing price of the Shares as stated in the Stock Exchange's daily quotations sheets for the five business days immediately preceding the date of offer; and
- c. the nominal value of the Shares.

9. The remaining life of the New Scheme

The New Scheme is valid and effective for a period of 10 years commencing on 3 August 2012 (being the date of fulfilment of all conditions on the adoption of the New Scheme).

購股權計劃之資料(續)

6. 行使購股權前必須持有購股權之最短期限

除非董事另有決定,新計劃下並無規定行使購股 權前必須持有購股權之最短期限。

7. 申請或接納購股權應付之款項,以及必須或 可予繳款或催繳款項之期間

於接納當日或之前(不得遲於自要約當日起計21日)匯寄1.0港元予本公司。

8. 釐定行使價之基準

由董事釐定,惟不會低於下列各項之最高者:

- a. 要約當日股份於聯交所每日報價表所示之收 市價:
- b. 緊接要約當日前五個營業日股份於聯交所每日報價表所示平均收市價;及
- c. 股份面值。

9. 新計劃餘下之期限

新計劃自2012年8月3日(即採納新計劃之全部條件達成之日)起計10年內有效及生效。

Directors' rights to acquire shares or debentures

董事購入股份或債券之權利

Movements in the share options granted to and held by the Directors under the Old Scheme during the year were as follows: 年內根據舊計劃,授予董事並由其持有之購股權變動如下:

Number of underlying Shares 相關股份數目

Name of Directors 董事姓名		Beginning of the year 年初 '000 千股	Granted during the year 年內授出 '000 千股	Exercised during the year 年內行使 '000 千股	Lapsed during the year 年內失效 '000 千股	End of the year 年終 '000 千股	Subscription price per Share 每股份認購價 (HK\$) (港元)	Date of grant 授出日期	Exercise period (dd/mm/yyyy) 行使期間(日/月/年)	Note 附註
Yuen Yee Sai, Simon	源而細	410	-	-	-	410	1.1	28/3/2012	28/03/2013 - 27/03/2022	1
Yuen Chi King, Wyman	源子敬	2,020 2,000	-	-	-	2,020 2,000	1.1 1.1	28/3/2012 28/3/2012	28/03/2013 - 27/03/2022 28/03/2014 - 27/03/2022	1 2
Yeung Siu Chung, Ben	楊少聰	2,020 2,000	-	(2,020) (2,000)	-	-	1.1 1.1	28/3/2012 28/3/2012	28/03/2013 - 27/03/2022 28/03/2014 - 27/03/2022	1 2
Chow Lai Fung	周麗鳳	1,000 2,000	-	-	-	1,000 2,000	1.1 1.1	28/3/2012 28/3/2012	28/03/2013 - 27/03/2022 28/03/2014 - 27/03/2022	1 2
Total:	總計:	11,450	-	(4,020)	-	7,430				

Notes:

. . ,

附註:

- (1) The options were subject to a vesting period of one year from the date of grant.
- (1) 該等購股權須遵守由授出日期起計之一年歸屬期。
- (2) The options were subject to a vesting period of two years from the date of grant.
- (2) 該等購股權須遵守由授出日期起計之兩年歸屬期。
- (3) Details of other movement of share options held by employees include employees of the Company and of its subsidiaries working under employment contract with the Company or its subsidiaries which are regarded as "continuous contracts" for the purpose of the Employment Ordinance (Chapter 57 of the Laws of Hong Kong) are set out in Note 19 to the consolidated financial statements.
- (3) 僱員(包括與本公司或其附屬公司簽訂僱傭合約的本公司及其附屬公司僱員,該等合約根據香港法例第57章僱傭條例視為「連續性合約」)所持購股權之其他變動詳情載於綜合財務報表附註19。

Save as disclosed above, at no time during the year was the Company or any of its subsidiaries or holding companies a party to any arrangements to enable any of the Directors or the Company's chief executive to acquire benefits by means of the acquisition of shares in, or debt securities (including debentures) of, the Company or any other body corporate.

除上文所披露者外,於年內任何時間,本公司或其任何附屬公司或控股公司並無參與任何安排,致使任何董事或本公司主要行政人員可藉購入本公司或任何其他法人團體之股份或債務證券(包括債券)而取得利益。

Directors' interests in contracts

Save for the related party transactions disclosed in Note 33 to the consolidated financial statements, no contracts of significance in relation to the Group's business to which the Company or any of its subsidiaries or holding companies was a party and in which any of the Directors or the Company's chief executive had a material interest, whether directly or indirectly, subsisted at the end of the year or at any time during the year.

Substantial shareholders' interests in the shares and underlying shares of the Company

The following persons (not being a Director or chief executive of the Company) had interests or short positions in the Shares and underlying Shares at 31 March 2019 amounting to 5% or more of the ordinary Shares in issue which would fall to be disclosed to the Company under the provisions of Divisions 2 and 3 of Part XV of the SFO and which have been recorded in the register kept by the Company pursuant to the section 336 of the SFO.

董事於合約中之權益

除綜合財務報表附註33所披露之關連人士交易外,於 年終或本年度內任何時間,本公司或其任何附屬公司 或控股公司並無就本集團之業務簽訂任何董事或本公 司主要行政人員直接或間接擁有重大權益之重要合約。

主要股東於本公司股份及相關股份之權益

以下人士(並非本公司董事或主要行政人員)於2019年3月31日持有已發行普通股5%或以上之股份及相關股份之權益或淡倉,而須根據證券及期貨條例第XV部第2及第3分部之規定向本公司披露,並且已載入本公司根據證券及期貨條例第336條存置之登記冊。

*Annroximate

				percentage of
Name of shareholders 股東名稱/姓名	Number of Shares 股份數目	Capacity 身份	Note 附註	interest *概約權益百分比
Sky Talent Enterprises Limited	64,571,500	Beneficial owner 實益擁有人	2	15.16%
Asia Supreme Limited	70,571,500	Beneficial owner 實益擁有人	3	16.57%
Loyal Fair Group Limited	42,571,500	Beneficial owner 實益擁有人	4	10.00%
Golden Hope Financial Limited	42,571,500	Interest of controlled corporation 受控制法團之權益	4	10.00%
Silverfun Property (PTC) Ltd	42,571,500	Trustee (other than a bare trustee) 信託人(被動信託人除外)	4	10.00%
Encyclia Investments (PTC) Limited	42,571,500	Trustee (other than a bare trustee) 信託人(被動信託人除外)	5	10.00%
Ms. Yan Yau Tai, Ellen 殷有娣女士	54,328,500	Interest of spouse 配偶之權益	6	12.76%
Ms. Leung Woon Yee 梁煥儀女士	64,982,500	Interest of spouse 配偶之權益	7	15.26%
Ms. Cai Liting 蔡麗婷女士	78,926,500	Interest of spouse 配偶之權益	8	18.53%
Ms. Zong Xiao Cui 宗小翠女士	74,591,500	Interest of spouse 配偶之權益	9	17.52%
Mr. David Michael Webb David Michael Webb先生	15,169,000	Beneficial owner 實益擁有人		3.56%
Mr. David Michael Webb David Michael Webb先生	27,007,000	Interest of controlled corporation 受控制法團之權益	10	6.34%
Preferable Situation Assets Limited	27,007,000	Beneficial owner 實益擁有人	10	6.34%

^{*} The percentage has been compiled based on the total number of Shares in issue (i.e. 425,839,000 Shares) as at 31 March 2019.

有關百分比乃按於2019年3月31日已發行股份總數(即 425,839,000股股份)計算。

Substantial shareholders' interests in the shares and underlying shares of the Company (Continued)

Notes:

- Interests in the Shares and the underlying Shares stated above represented long positions.
- 2. Sky Talent Enterprises Limited was wholly owned by Mr. Yuen Yee Sai, Simon.
- 3. Asia Supreme Limited was wholly owned by Mr. Chow Man Yan, Michael.
- 4. Loyal Fair Group Limited was wholly owned by Silverfun Property (PTC) Ltd, which was in turn wholly owned by Golden Hope Financial Limited. Silverfun Property (PTC) Ltd was the trustee of Yeung Unit Trust, which was then beneficially owned by the Yeung Family Trust, a discretionary trust and the objects of which were the family members of Mr. Yeung Chi Hung, Johnny, including Mr. Yeung Siu Chung, Ben. Golden Hope Financial Limited was wholly owned by Mr. Yeung Chi Hung, Johnny.
- Encyclia Investments (PTC) Limited was the trustee of Yeung Family Trust, a discretionary trust and the objects of which were the family members of Mr. Yeung Chi Hung, Johnny, including Mr. Yeung Siu Chung, Ben.
- 6. Ms. Yan Yau Tai, Ellen is the wife of Mr. Yeung Chi Hung, Johnny.
- 7. Ms. Leung Woon Yee is the wife of Mr. Yuen Yee Sai, Simon.
- 8. Ms. Cai Liting is the wife of Mr. Chow Man Yan, Michael.
- 9. Ms. Zong Xiao Cui is the wife of Mr. Yeung Siu Chung, Ben.
- 10. These Shares were held by Preferable Situation Assets Limited, the entire issued share capital of which was owned by Mr. David Michael Webb. By virtue of the SFO, Mr. David Michael Webb was deemed to be interested in all the Shares held by Preferable Situation Assets Limited. Mr. David Michael Webb had an aggregate interest in 42,176,000 Shares.

Save as disclosed above, so far as is known to the Directors, there was no other person who had an interest or short position in the Shares and underlying Shares which would fall to be disclosed to the Company under the provisions of Divisions 2 and 3 of Part XV of the SFO as at 31 March 2019.

Management contracts

No contract concerning the management and administration of the whole or any substantial part of the business of the Company was entered into or existed during the year.

主要股東於本公司股份及相關股份之權益

附註:

- 上文所列於股份及相關股份之權益指好倉。
- 2. Sky Talent Enterprises Limited由源而細先生全資擁有。
- 3. Asia Supreme Limited由周文仁先生全資擁有。
- 4. Loyal Fair Group Limited由Silverfun Property (PTC) Ltd全資擁有·Silverfun Property (PTC) Ltd則由Golden Hope Financial Limited全資擁有。Silverfun Property (PTC) Ltd為Yeung Unit Trust之信託人,Yeung Unit Trust由全權信託基金Yeung Family Trust(其受益人為楊志雄先生的家族成員,包括楊少聰先生)實益擁有。Golden Hope Financial Limited由楊志雄先生全資擁有。
- 5. Encyclia Investments (PTC) Limited為全權信託基金Yeung Family Trust之信託人,其受益人為楊志雄先生的家族成員,包括楊少聰先生。
- 6. 殷有娣女士為楊志雄先生之妻子。
- 7. 梁煥儀女士為源而細先生之妻子。
- 8. 蔡麗婷女士為周文仁先生之妻子。
- 9. 宗小翠女士為楊少聰先生之妻子。
- 10. 該等股份由Preferable Situation Assets Limited持有,而 Preferable Situation Assets Limited全部已發行股本由David Michael Webb先生擁有。根據證券及期貨條例,David Michael Webb先生被視為於Preferable Situation Assets Limited持有之全部股份中擁有權益。David Michael Webb 先生持有合共42,176,000股股份之權益。

除上文所披露者外,據董事所知,於2019年3月31日,概無其他人士於股份及相關股份中擁有須根據證券及期貨條例第XV部第2及第3分部之規定向本公司披露之權益或淡倉。

管理合約

年內,並無訂立或存在任何有關本公司全部或任何大 部份業務之管理及行政合約。

Major customers and suppliers

For the year ended 31 March 2019, the five largest customers accounted for approximately 80.9% of the Group's total revenue and the five largest suppliers of the Group accounted for approximately 21.1% of the Group's total purchases. The largest customer to the Group accounted for approximately 26.8% of the Group's total revenue. None of the Directors, their associates, or any shareholders (which, to the knowledge of the Directors, owned more than 5% of the Company's share capital) of the Company had an interest in these five largest customers and/or these five largest suppliers.

Audit Committee

The Audit Committee has reviewed the Group's financial statements for the financial year ended 31 March 2019 and is of the opinion that such statements comply with the applicable accounting standards, the Listing Rules and the requirements of applicable laws, codes and regulations and that adequate disclosure pursuant thereto have been made.

Public float

Based on the information that is publicly available to the Company and within the knowledge of the Directors as at the date of this report, there is sufficient public float of more than 25% of the Company's issued shares as required under the Listing Rules.

Auditor

The financial statements have been audited by PricewaterhouseCoopers who will retire and, being eligible, will offer themselves for re-appointment at the Annual General Meeting.

On behalf of the Board,

YEUNG CHI HUNG, JOHNNY
Chairman & Chief Executive Officer

Hong Kong, 19 June 2019

主要客戶及供應商

截至2019年3月31日止年度,本集團五大客戶佔本集團總收入約80.9%,而本集團五大供應商佔本集團總採購額約21.1%。本集團之最大客戶佔本集團總收入約26.8%。本公司董事、彼等之聯繫人或任何股東(就董事所知,擁有本公司股本逾5%者)概無於該等五大客戶及/或五大供應商擁有權益。

審核委員會

審核委員會已審閱本集團截至2019年3月31日止財政年度之財務報表,認為有關報表符合適用會計準則、上市規則以及適用法律、守則及規例之規定,亦已據此作出充分披露。

公眾持股量

根據本公司可從公開途徑取得的資料及就董事所知, 於本報告日期,公眾股東持有上市規則規定之足夠公 眾持股量(即佔本公司已發行股份25%以上)。

核數師

財務報表已由羅兵咸永道會計師事務所審核,彼等將告任滿,惟符合資格並願意於股東週年大會上連任。

代表董事會

楊志雄

主席兼行政總裁

香港,2019年6月19日

Corporate Governance Report

企業管治報告

Corporate governance practices

The Board of Directors (the "Board") is committed to maintaining high standards of corporate governance and endeavours in following the code provisions (the "Code Provisions") of the "Corporate Governance Code" (the "CG Code") as set out in Appendix 14 to the Rules (the "Listing Rules") Governing the Listing of Securities on The Stock Exchange of Hong Kong Limited (the "Stock Exchange").

Throughout the year ended 31 March 2019, the Company has complied with the CG Code save for the deviation from Code Provision A.2.1, which is explained in the relevant paragraphs below.

The Board of Directors

Responsibilities of the Directors

The Board is responsible for the formulation of corporate strategies, the setting of appropriate strategic policies, monitoring and controlling the operation and financial performance of the Group, oversight of the compliance with statutory and regulatory obligation.

The management of the Group, as delegated by the Board, is responsible for execution of business strategies adopted, implementation of adequate system and procedures of internal control and risk management, and oversight of the day-to-day management of the Group's business.

To ensure the Board is in a position to exercise its powers in an informed manner, management provides the Board with monthly management report which contains year-to-date with summaries of financial performance and key events of the Group. The monthly management report gives Board members a balanced and understandable assessment of the Group's performance, position and prospects in sufficient detail to enable the board members to discharge their duties.

The corporate governance duties are performed by the Board. Pursuant to the terms of reference of the Board, the primary duties of the Board in relation to corporate governance include introducing and proposing relevant principles concerning corporate governance and reviewing and determining the corporate governance policy, so as to enhance and to ensure the corporate governance practices in the Group are in line with the relevant requirements.

企業管治常規

董事會(「董事會」)承諾維持高水準的企業管治,並致力遵循香港聯合交易所有限公司(「聯交所」)證券上市規則(「上市規則」)附錄14所載之「企業管治守則」(「企業管治守則」)之守則條文(「守則條文」)。

於截至2019年3月31日止年度內,本公司一直遵守企業 管治守則,惟守則條文第A.2.1條有所偏離,詳情載於 下文有關段落。

董事會

董事職責

董事會負責制訂企業策略、訂立合適策略性政策、監察及控制本集團之營運及財務表現,以及監察遵守法 定及法規的責任。

本集團管理層受董事會委派,負責執行獲採納之業務 策略、實施適當的內部監控及風險管理的系統及程序 以及監察本集團業務之日常管理。

為確保董事會能於知情情況下行使其權力,管理層為 董事會提供管理月報,內載本集團最新財務狀況資料 及重要事項之總結。管理月報為董事會成員提供本集 團的表現、狀況及前景的充足資料,讓董事會成員作 出公正及可理解的評估以及履行彼等之職責。

企業管治職責由董事會履行。根據董事會之職權範圍,董事會就企業管治之主要職責包括引入及建議相關企業管治準則以及審查及制定企業管治政策,以加強並確保本集團企業管治常規符合相關規定。

年報 2018/2019

The Board of Directors (Continued)

Board composition

The Board currently comprises six executive Directors and three independent non-executive Directors. The Directors during the year under review and up to the date of this annual report were as follows:

Executive Directors

Mr. Yeung Chi Hung, Johnny (Chairman & Chief Executive Officer)

Mr. Yuen Yee Sai, Simon (Joint Deputy Chairman)

Mr. Chow Man Yan, Michael (Joint Deputy Chairman)

Mr. Yuen Chi King, Wyman

Mr. Yeung Siu Chung, Ben

Ms. Chow Lai Fung

Independent non-executive Directors

Dr. Chung Chi Ping, Roy

Mr. Che Wai Hang, Allen

Mr. Lee Yiu Pun

The brief biographical information of each Director is set out in the "Biographical details of directors and senior management" section in this annual report. Save as disclosed therein, there is no other relationship (whether financial, business, family or other material/relevant relationships) among the members of the Board.

Board diversity policy

The Board adopted a board diversity policy (the "Board Diversity Policy") in August 2013 and has posted it on the Company's website. The Board recognises and embraces the benefits of having a diverse Board to enhance the quality of the Company's performance. A truly diverse Board will include and make good use of differences in the skills, industry experience, educational background, knowledge, expertise, culture, age and gender and other qualities of Directors. These differences will be taken into account in determining the optimum composition of the Board. All appointments of Directors will be based on merit while taking into account diversity. The nomination committee of the Company (the "Nomination Committee") and the Board will review the Board Diversity Policy from time to time to ensure it continued effectiveness.

董事會(續)

董事會組成

董事會現時由六名執行董事及三名獨立非執行董事組成。於回顧年內及截至本年報日期之董事如下:

執行董事

楊志雄先生(主席兼行政總裁) 源而細先生(聯席副主席) 周文仁先生(聯席副主席) 源子敬先生 楊少聰先生 周麗鳳女士

獨立非執行董事

鍾志平博士 車偉恒先生 李耀斌先生

各董事之簡歷資料載於本年報「董事及高級管理層履歷」一節。除此節所披露者外,董事會成員之間並無任何其他關係(不論財務、業務、家族或其他重大/有關之關係)。

董事會成員多元化政策

董事會於2013年8月採納董事會成員多元化政策(「董事會成員多元化政策」)並將其刊登於本公司網站。董事會明白並深信董事會成員多元化對提升本公司表現素質的裨益。一個真正多元化的董事會應包括並善用董事於技能、行業經驗、教育背景、知識、專門知識、文化、年齡及性別以及其他素質等方面的差異。該等差異將成為於釐定董事會成員最佳組合時的考慮因素。董事的所有委任均以用人唯才為原則,並考慮多元化。本公司之提名委員會(「提名委員會」)及董事會將不時檢討董事會成員多元化政策以確保其持續有效。

Chairman and Chief Executive Officer

Mr. Yeung Chi Hung, Johnny, the Chairman of the Company, is also the Chief Executive Officer of the Company. According to the Code Provision A.2.1, the roles of chairman and chief executive should be separate and should not be performed by the same individual. In view of that Mr. Yeung has extensive experience in the electronics and acoustics industry and is responsible for the overall strategic planning and business development of the Group, the Board believes that vesting the roles of both chairman and chief executive officer in Mr. Yeung provides the Group with strong and consistent leadership to improve the Company's efficiency in decision-making and execution, and effectively capture business opportunities. However, the Board will periodically review the effectiveness of this arrangement and consider separating the roles of chairman and chief executive officer when it thinks appropriate.

The responsibilities of the chairman and the chief executive officer are as follows:

The Chairman is responsible to determine the overall strategic planning and business development of the Group after consultation with the Board, provide leadership for the Board on corporate and strategic planning, ensure proper proceedings of the Board and encourage all Directors to have active contribution to the Board's affairs. With the support from the Board's members, he manages to implement the major strategies and initiatives adopted by the Board.

The Chief Executive Officer, with support of the executive Directors, is to manage and operate the Group's day-to-day business, including the implementation of major strategies and initiatives adopted by the Board.

Independent non-executive Directors

Throughout the year, the independent non-executive Directors represent one third of the Board and at least one of whom possesses appropriate professional qualifications or accounting or related financial management expertise as required under Rule 3.10 of the Listing Rules.

Each of the independent non-executive Directors is appointed for a specific term of one year. The Company has received from each of the independent non-executive Directors an annual confirmation of independence pursuant to Rule 3.13 of the Listing Rules and considers all the independent non-executive Directors to be independent.

主席及行政總裁

本公司主席楊志雄先生,亦為本公司之行政總裁。根據守則條文第A.2.1條,主席與行政總裁之角色應有區分,並不應由同一人同時兼任。鑒於楊先生於電子及音響行業擁有豐富經驗,負責本集團整體策略規劃及業務發展,董事會相信,由楊先生同時兼任主席及行政總裁的安排能為本集團提供強大及貫徹的領導,提高本公司的決策及執行效率,及有效抓緊商機。然而,董事會將定期檢討此項安排之成效,並於其認為合適時考慮將主席及行政總裁之角色分開。

主席及行政總裁之職責如下:

主席負責與董事會協商後釐定本集團之總體策略規劃 及業務發展、領導董事會進行企業及策略規劃、確保 董事會按照恰當之程序運作及鼓勵全體董事對董事會 事務作出積極貢獻。有賴董事會成員之支持,主席得 以實行董事會所採納之主要策略及措施。

行政總裁在執行董事之支持下,負責管理及經營本集 團之日常業務,包括實行董事會所採納之主要策略及 措施。

獨立非執行董事

於本年內,獨立非執行董事佔董事會三分之一,以及 其中至少一名獨立非執行董事具備上市規則第3.10條 規定的適當專業資格或會計或相關財務管理專長。

各獨立非執行董事均按一年特定年期獲委任。本公司 已接獲各獨立非執行董事根據上市規則第3.13條發出 之年度獨立性確認函,並認為所有獨立非執行董事均 屬獨立人士。

Re-election of members of the Board

Each of the Directors is subject to retirement by rotation in accordance with the bye-laws of the Company (the "Bye-Laws"). According to Bye-Law 99, one-third of the Directors for the time being shall retire from office by rotation provided that every Director shall be subject to retirement at an annual general meeting at least once every three years.

In accordance with the Bye-Laws, Mr. Yeung Siu Chung, Ben, Ms. Chow Lai Fung and Dr. Chung Chi Ping, Roy will retire by rotation at the forthcoming Annual General Meeting (the "Annual General Meeting") and being eligible, to offer themselves for re-election.

Board and committee attendance

Each year, regular matters reserved for the Board include overall strategies of the Group, annual budgets, financial statements, dividend policy, corporate governance function and other major corporate activities. For such purposes, regular Board meetings are held four times a year at approximately quarterly intervals. Regular Board meetings of the year are scheduled in advance and at least 14 days' notice are given to all Directors so as to give them an opportunity to attend. The meeting agenda and accompanying board papers are circulated with sufficient time to allow the Directors to prepare before meetings.

During the year, the Board held four meetings mainly to review and monitor the financial performance of the Group; to discuss and approve the corporate strategies of the Group; to consider and approve the annual budgets, the financial reports and corporate governance related policies of the Group. The Chairman of the Board also met with the independent non-executive Directors without the presence of executive Directors.

According to the CG Code, independent non-executive directors and other non-executive directors should attend general meetings. In the 2018 annual general meeting, all Directors, including the Chairman of the Board, and the external auditor of the Company attended the meeting and answered shareholders' questions except Dr. Chung Chi Ping Roy who was unable to attend the annual general meeting as he was being away from Hong Kong.

重選董事會成員

根據本公司之公司細則(「公司細則」),各董事須輪值 退任。根據公司細則第99條,當時三分之一在任董事 須輪值退任,惟各董事須至少每隔三年在股東週年大 會上輪值退任一次。

根據公司細則,楊少聰先生、周麗鳳女士及鍾志平博士將於應屆股東週年大會(「股東週年大會」)上輪值退任,並符合資格膺選連任。

董事會及委員會之出席情況

董事會每年需處理之固定事宜包括本集團之整體策略、年度預算、財務報表、股息政策、企業管治職能及其他主要企業活動。董事會每年就上述目的定期舉行四次會議,大約每季舉行一次。每年定期董事會會議均會預先擬定日期,並向全體董事發出至少14日的通知,使其有機會出席。會議日程及隨附之董事會文件將傳遞予董事,讓董事於會議前有充足時間做好準備。

於年內,董事會舉行了四次會議,主要審閱及監察本 集團之財務表現:討論及批准本集團之企業策略;考 慮及批准本集團之年度預算、財務報告及企業管治相 關政策。董事會主席亦曾於沒有執行董事列席之情況 下與獨立非執行董事會面。

根據企業管治守則,獨立非執行董事及其他非執行董事應出席股東大會。所有董事(包括董事會主席)及本公司之外部核數師均出席2018年股東週年大會並於會上回答股東問題,惟鍾志平博士因離港而未能出席股東週年大會。

Board and committee attendance (Continued)

Details of the attendance of each of the Directors at board meetings, committee meetings and annual general meeting held for the year ended 31 March 2019 are set out in the table below:

董事會及委員會之出席情況(續)

於截至2019年3月31日止年度,各董事出席董事會會議、委員會會議及股東週年大會之詳情載列於下表:

No. of meetings attended/held 出席/舉行會議次數

Name of Directors		Board	Audit Committee	Remuneration Committee	Nomination Committee	2018 annual general meeting 2018年股東
董事姓名 ————————————————————————————————————		董事會	審核委員會	薪酬委員會	提名委員會	週年大會 ————
Executive Directors	執行董事					
Yeung Chi Hung, Johnny	楊志雄	4/4	_	2/2	1/1	1/1
Yuen Yee Sai, Simon	源而細	4/4	_	_	_	1/1
Chow Man Yan, Michael	周文仁	4/4	_	_	_	1/1
Yuen Chi King, Wyman	源子敬	4/4	_	_	_	1/1
Yeung Siu Chung, Ben	楊少聰	4/4	_	_	_	1/1
Chow Lai Fung	周麗鳳	4/4	-	-	-	1/1
Independent non-executive Directors	獨立非執行董事					
Chung Chi Ping, Roy	鍾志平	4/4	4/4	2/2	1/1	0/1
Che Wai Hang, Allen	車偉恒	4/4	4/4	2/2	1/1	1/1
Lee Yiu Pun	李耀斌	4/4	4/4	2/2	1/1	1/1

Directors' training

To assist the Directors to participate in continuous professional development to develop and refresh their knowledge and skills, all Directors had attended relevant seminars and courses. The costs for such training are borne by the Company.

Directors attended seminars/conferences/forums relevant to his/her professional duties as directors or self-study of the publications issued by the regulators, professional bodies and corporate lawyers during the year ended 31 March 2019.

Directors have participated in continuous professional development to develop and refresh their knowledge and skills and have provided a record of training they received during the year ended 31 March 2019 to the Company.

Insurance

The Company has taken out appropriate insurance cover for the Directors in respect of legal actions taken against the Directors. The Board reviews the extent of the insurance cover every year.

董事培訓

為幫助董事參與持續專業發展,以發展及更新彼等之 知識及技能,全體董事均參加相關研討會及課程。有 關培訓費用由本公司承擔。

於截至2019年3月31日止年度,董事曾出席與其董事專業職責有關之研討會/會議/論壇,或自學了監管機構、專業機構及公司律師發佈之刊物。

董事參與持續專業發展,以發展及更新彼等之知識及技能,並已向本公司提供彼等於截至2019年3月31日止年度之培訓記錄。

保險

本公司為董事購買適當保險,為董事所面對法律行動提供保障。董事會每年檢討保險受保範圍。

Board Committees

The Board has three committees, namely, the Audit Committee, the Remuneration Committee and the Nomination Committee. All the Board committees are empowered by the Board under their own terms of reference which are published on the Company's website and the Stock Exchange's website.

Audit Committee

The Audit Committee comprises all independent non-executive Directors, as follows:

Mr. Lee Yiu Pun *(Chairman)* Dr. Chung Chi Ping, Roy Mr. Che Wai Hang, Allen

The Board has adopted written terms of reference that set forth the authority and duties of the committee. The Audit Committee provides an important link between the Board and the Company's auditor in matters coming within the scope of the group audit. Its duties are mainly to review the Company's financial reports, make recommendations on the appointment, removal and remuneration of independent auditor, approve audit and audit-related services, supervise the Company's internal financial reporting procedures and management policies, and review the Company's risk management and internal control systems as well as the internal audit function.

During the year, the Audit Committee held four meetings and performed the following duties:

- reviewed the results announcements, financial statements, interim and annual reports of the Company, with a recommendation to the Board for approval;
- reviewed the risk management policy, risk register and internal audit year plan of the Group;
- (3) reviewed the effectiveness of internal controls and risk mitigation measures of top 10 risks prioritised in the risk register;
- reviewed and made recommendations to Board for the approval of the revised terms of reference of Audit Committee; and
- (5) considered and made recommendation to the Board on the reappointment of the auditor of the Company.

董事會委員會

董事會轄下設有三個委員會,即審核委員會、薪酬委員會及提名委員會。所有董事會委員會均獲董事會根據其各自之職權範圍授予權力,有關職權範圍已刊載於本公司網站及聯交所網站。

審核委員會

審核委員會由以下全體獨立非執行董事組成:

李耀斌先生(主席) 鍾志平博士 車偉恒先生

董事會已採納載列委員會權利及職責之書面職權範圍。審核委員會為董事會及本公司核數師提供集團審核範疇以內事宜的重要橋樑。審核委員會之職責主要為審閱本公司之財務報告、就委任及罷免獨立核數師以及其薪酬提供推薦建議、批准審計及審計相關服務、監管本公司內部財務匯報程序及管理政策,和檢討本公司之風險管理及內部監控系統,以及內部審核職能。

於年內,審核委員會曾召開四次會議,並履行以下職 責:

- (1) 審閱本公司之業績公佈、財務報表、中期報告及 年報,以及向董事會提出之推薦意見以待批准;
- (2) 審閱本集團之風險管理政策、風險管理記錄冊及 內部審計年度計劃;
- (3) 檢討風險管理記錄冊中排序前10項風險之內部監 控及降低風險措施之成效;
- (4) 審閱審核委員會之經修訂職權範圍並向董事會提 出推薦建議以待批准;及
- (5) 審議續聘本公司核數師並向董事會提出推薦建議。

Board Committees (Continued)

Remuneration Committee

The Remuneration Committee comprises one executive Director and three independent non-executive Directors, as follows:

Executive Director
Mr. Yeung Chi Hung, Johnny

Independent non-executive Directors Mr. Che Wai Hang, Allen (Chairman) Dr. Chung Chi Ping, Roy Mr. Lee Yiu Pun

The duties of the Remuneration Committee are clearly defined in its terms of reference which have been prepared and adopted according to the CG Code.

The Remuneration Committee is primarily responsible for the review and determination of the remuneration policies and packages for Directors and senior management of the Group. The remuneration packages of the executive Directors are stipulated in their service agreements with the Company. Such packages, including basic salaries, director's fee and discretionary bonus, are determined by reference to their duties, responsibilities and experience, prevailing market conditions and their expected time spent and contributions on the affairs of the Company. The emoluments of the independent non-executive Directors are determined with regard to their estimated time spent on the affairs of the Company.

During the year, the Remuneration Committee held two meetings and performed the following duties:

- reviewed and made recommendation to the Board on the discretionary bonus payable to executive Directors for the financial year ended 31 March 2018;
- reviewed and approved the service agreement of executive Directors;
- reviewed and approved the proposed remuneration packages of executive Directors and senior management of the Group; reviewed and make recommendations to the Board on the directors' fees of independent non-executive Directors; and
- reviewed the terms of reference of the Remuneration Committee.

董事會委員會(續)

薪酬委員會

薪酬委員會由以下一名執行董事及三名獨立非執行董 事組成:

執行董事 楊志雄先生

獨立非執行董事 車偉恒先生(主席) 鍾志平博士 李耀斌先生

薪酬委員會的職責已於根據企業管治守則而編製及採納之職權範圍內清楚界定。

薪酬委員會主要負責檢討及釐定本集團董事及高級管理層之薪酬政策及組合。執行董事之薪酬組合乃於彼等與本公司訂立之服務協議內訂明。該等組合(包括基本薪金、董事袍金及酌情花紅)乃經參考彼等之職責、責任及經驗、當前市場狀況及預期彼等就本公司事務所耗時間及貢獻而釐定。獨立非執行董事之酬金乃就估計彼等於本公司事務所耗時間而釐定。

於年內,薪酬委員會曾召開兩次會議,並履行以下職 責:

- 審閱截至2018年3月31日止財政年度應付執行董事的酌情花紅,並就此向董事會提出推薦意見;
- 審閱及批准執行董事之服務協議;
- 審閱及批准本集團執行董事及高級管理層之建議 薪酬組合:審閱獨立非執行董事之董事袍金並向 董事會提出推薦建議;及
- 審閱薪酬委員會之職權範圍。

Board Committees (Continued)

Nomination Committee

The Nomination Committee comprises one executive Director and three independent non-executive Directors, as follows:

Executive Director

Mr. Yeung Chi Hung, Johnny (Chairman)

Independent non-executive Directors

Dr. Chung Chi Ping, Roy

Mr. Che Wai Hang, Allen

Mr. Lee Yiu Pun

According to the terms of reference, the Nomination Committee is responsible for reviewing the structure, size and composition (including the skills, knowledge, experience and diversity of perspectives) of the Board at least annually and making recommendations on any proposed changes to the Board to complement the Company's corporate strategy; to identify individuals suitably qualified to become members of the Board and select or make recommendations to the Board on the selection of individuals nominated for directorships; to assess the independence of the independent non-executive Directors taking into account the independence requirements set out in Rule 3.13 of the Listing Rules; to make recommendations to the Board on relevant matters relating to the appointment or re-appointment of Directors and succession planning for the Directors, in particular the chairman and the chief executive, including but not limited to, the policy concerning the diversity of Board members, and the measurable objectives for implementing such policy.

During the year, the Nomination Committee held a meeting and conducted the following activities:

- reviewed the structure, size and composition of the Board;
- reviewed and assessed the independence of the independent nonexecutive Directors, including to consider Mr. Che Wai Hang, Allen and Mr. Lee Yiu Pun have served as independent non-executive Directors of the Company more than nine years;
- reviewed the Board Diversity Policy and its measurable objectives;
- reviewed and made recommendations to the Board for the adoption of the revised terms of reference of the Nomination Committee and the nomination policy of the Company (the "Nomination Policy") in compliance with the CG Code; and
- reviewed and made recommendations to the Board on the re-election of Directors for re-election by shareholders at the Annual General Meeting.

董事會委員會(續)

提名委員會

提名委員會由以下一名執行董事及三名獨立非執行董 事組成:

執行董事

楊志雄先生(主席)

獨立非執行董事

鍾志平博士

車偉恒先生

李耀斌先生

根據職權範圍,提名委員會須每年至少一次檢討董事會架構、人數及組成(包括技能、知識、經驗及多元化觀點),並就任何建議變動向董事會提出建議以配合本公司的企業策略、物色具備合適資格成為董事會成員的人選及甄選董事候選人或就此向董事會提出推薦、計及上市規則第3.13條所載之獨立性規定評估獨立非執行董事的獨立性、就董事委任或重新委任及董事(尤其是主席及行政總裁)繼任計劃有關事宜向董事會提出建議,包括但不限於有關董事會成員多元化的政策及實施有關政策的可計量目標。

於年內,提名委員會曾舉行一次會議,並進行以下事官:

- 檢討董事會的架構、人數及組成;
- 審閱及評估獨立非執行董事之獨立性,包括審議 車偉恒先生及李耀斌先生擔任本公司獨立非執行 董事逾九年事宜;
- 審閱董事會成員多元化政策及其可計量目標;
- 審閱提名委員會職權範圍之經修訂條款及本公司 提名政策(「提名政策」),並向董事會提出推薦建 議以待採納,以遵守企業管治守則;及
- 審閱於股東週年大會上供股東重選之董事重選事 宜,並向董事會提出推薦建議。

Board Committees (Continued)

Nomination policy

The Board has formalised its existing practices into the Nomination Policy and adopted it during the year. The Nomination Policy, which is available on the Company's website, sets out the criteria and procedures for identifying and nominating suitably qualified candidates for appointment to the Board. The selection criteria specified in the Nomination Policy include:

- commitment of available time and ability to devote sufficient time and attention to the affairs of the Company;
- reputation for integrity;
- accomplishment and/or experience in the relevant industry(ies);
- effectiveness in carrying out the responsibilities of the Board; and
- diversity in all its aspects as set out in the Board Diversity Policy.

These factors are for reference only, and not meant to be exhaustive and decisive. The Nomination Committee has the discretion to nominate any person, as it considers appropriate.

Nomination procedures

For appointing a Director, the secretary of the Nomination Committee shall call a meeting of the Nomination Committee. The Nomination Committee will evaluate the candidate(s) based on the Nomination Policy and the Board Diversity Policy to determine whether the candidate(s) is qualified for directorship. Further details regarding the Nomination Policy and the Board Diversity Policy, please refer to "Board Diversity Policy" and "Nomination Policy" sections above respectively, The Nomination Committee makes recommendations to the Board for consideration and approval. Any Directors appointed to fill a casual vacancy would be subject to election by the shareholders at the next general meeting.

For proposing Director(s) to stand for election at a general meeting, the Nomination Committee shall make recommendations to the Board for consideration and approval in accordance to the Nomination Policy and the Board Diversity Policy.

A circular containing the requisite information on the proposed Director(s) will be sent to the shareholders prior to the general meeting in accordance to the Listing Rules.

The Board shall have the final decision on all matters relating to its recommendation of Directors to stand for election at any general meeting.

董事會委員會(續)

提名政策

董事會已將其現有慣例釐訂為提名政策,並於年內採納。提名政策可在本公司網站上查閱,載列甄別及提名適當合資格候選人以供董事會委任之標準及程序。 提名政策中規定之選擇標準包括:

- 承諾有充足時間及精力投入本公司事務;
- 誠信聲譽;
- 一 於相關行業之成就及/或經驗;
- 有效履行董事會之職責;及
- 董事會成員多元化政策所載於各方面之多元化。

該等因素僅供參考,並不旨在涵蓋所有因素,亦不具 決定性作用。提名委員會可酌情提名任何其認為適當 之人士。

提名程序

就委任董事而言,提名委員會秘書須召集提名委員會會議。提名委員會將根據提名政策及董事會成員多元化政策評估候選人,以釐定候選人是否合資格擔任董事職務。有關提名政策及董事會成員多元化政策之進一步詳情,請分別參閱上文「董事會成員多元化政策」及「提名政策」兩節。提名委員會向董事會提出推薦建議以供審議及批准。任何獲委任以填補臨時空缺之董事將須於下次股東大會上由股東選舉。

就建議董事於股東大會上參選而言,提名委員會應根據提名政策及董事會成員多元化政策向董事會提出推 薦建議以供審議及批准。

載有建議董事所需資料之通函將根據上市規則於股東 大會前寄發予股東。

董事會對於其推薦候選人在任何股東大會上參選之所 有事宜有最後決定權。

Company secretary

Ms. Chow Lai Fung is the company secretary of the Company (the "Company Secretary") and she is also an executive Director. The company secretary is responsible for facilitating the Board meeting process, as well as communication among Board members, with shareholders of the Company (the "Shareholders") and management. During the year, Company Secretary has confirmed that she has taken no less than 15 hours of relevant professional training.

Directors and senior management's remuneration

The remuneration of senior management of the Company for the year under review is set out below:

公司秘書

周麗鳳女士為本公司之公司秘書(「公司秘書」),同時 擔任執行董事。公司秘書負責促進董事會程序,以及 董事會成員之間及董事會成員與本公司股東(「股東」) 及管理層之間的溝通。於年內,公司秘書確認其已接 受不少於15小時之相關專業培訓。

董事及高級管理層酬金

於回顧年度,本公司高級管理層之酬金載列如下:

Band of remuneration	酬金範圍	Number of individuals 人數
HK\$1,000,001 - HK\$2,000,000	1,000,001港元至2,000,000港元	1
HK\$2,000,001 - HK\$3,000,000	2,000,001港元至3,000,000港元	2

Further particulars regarding the five highest paid employees and directors remuneration are set out in Notes 28 and 29 to the consolidated financial statements respectively.

有關五名最高薪員工及董事酬金之進一步詳情分別載 於綜合財務報表附註28及29。

Auditor's remuneration

During the year, PricewaterhouseCoopers, the auditor of the Company, provided both audit and non-audit services to the Company for a total remuneration of approximately HK\$2,511,000. The relevant fee paid for audit services amounted to approximately HK\$1,686,000. The balance of the remuneration related to the non-audit services which mainly included the review of interim results, amounting to approximately HK\$210,000; taxation services, amounting to approximately HK\$269,000; and other non-audit services, amounting to approximately HK\$346,000.

核數師酬金

於年內,本公司核數師羅兵咸永道會計師事務所向本 公司提供審計及非審計服務,酬金總額約為2,511,000 港元。審計服務之有關費用約為1,686,000港元。酬金 餘額為非審計服務之費用,主要包括審閱中期業績約 為210,000港元,税項服務約為269,000港元;及其他非 審計服務約為346,000港元。

Disclosure obligations regarding inside information

In light of the disclosure obligations under the SFO with effect from 1 January 2013, the Board has established the following processes and procedures across all relevant division(s) and department(s) of the Group for complying with the disclosure obligations regarding "Inside Information":

- the processes for identifying, assessing and escalating potential inside information to the Board: and
- the responsibilities of officers in preserving the confidentiality of inside information, escalating upwards any such potential information and cascading down the message and responsibilities to relevant staff.

有關內幕消息之披露責任

鑒於證券及期貨條例下之披露責任(於2013年1月1日生 效),董事會制定下列涵蓋本集團各有關部門之流程及 程序,以符合有關「內幕消息」之披露責任:

- 識別、評估及向董事會提交潛在內幕消息之流 (i) 程;及
- 行政人員之責任,即要對內幕消息保密、向上級 呈報任何有關潛在消息及向相關員工傳達有關訊 息及責任。

Securities transactions

The Company has adopted a code of conduct regarding securities transactions by the Directors and senior management of the Group on terms no less exacting than the required standard set out in Appendix 10 to the Listing Rules ("Model Code"). Having made specific enquiry of all Directors and senior management of the Group, all Directors and senior management of the Group have complied with the required standard set out in the Model Code and the Company's code of conduct regarding securities transactions by Directors and senior management throughout the year ended 31 March 2019.

The Board has also establish procedures for relevant employees, including certain employees of the Company, certain Directors or employees of its subsidiaries who are considered to be likely to possess inside information in relation to the Company or its securities (the "Relevant Employees"), in respect of their dealings in the Company's securities.

Risk management and internal control

The Board is responsible for overseeing the adequacy and effectiveness of the risk management and internal control systems of the Company, to identify and manage the risks faced by the Group, as well as to ensure the shareholders' interests and the Company's assets are properly safeguarded. The design of risk management and internal control systems is to manage, rather than eliminate the risk of failure to achieve business objectives, and provide reasonable but not absolute assurance against material misstatement or loss.

In view of the requirement in the Listing Rules in relation to the code provisions on risk management which took effect in 2016, the Company adopted a risk management policy in March 2016, which was subsequently revised in 2017. The Board has delegated the Audit Committee with authority and responsibility to oversee the overall management of risks and report the results to the Board as set out in the terms of reference of the Audit Committee. The risk management policy is reviewed by the Audit Committee from time to time.

The Board conducts continuous review of the effectiveness of the risk management and internal control systems through the Audit Committee and internal audit team of the Company. The Company compiles a risk register according to the risk assessment conducted at the enterprise level, monitors it on an on-going basis by taking into account emerging issues.

證券交易

本公司已就本集團董事及高級管理層進行證券交易採 納一套行為守則,其條款不遜於上市規則附錄10所載 的規定準則(「標準守則」)。經向本集團全體董事及高 級管理層作出特定查詢後,於截至2019年3月31日止年 度,本集團全體董事及高級管理層已遵守標準守則及 董事及高級管理層進行證券交易的本公司行為守則所 載之規定準則。

董事會亦為相關僱員設立有關彼等進行本公司證券交 易之程序,包括本公司之若干僱員、其附屬公司之若 干董事或僱員(「相關僱員」),該等人士被認為可能擁 有與本公司或其證券有關之內幕消息。

風險管理及內部監控

董事會負責監管本公司之風險管理及內部監控系統是 否充足及有效,以識別及管理本集團所面臨之風險, 以及確保股東權益及本公司資產得到妥善保障。風險 管理及內部監控系統之設計旨在管理而非消除未能達 成業務目標之風險,並就重大錯誤陳述或損失作出合 理而非絕對之保證。

鑒於上市規則有關於2016年生效之關於風險管理之守 則條文之規定,本公司已於2016年3月採納風險管理政 策,隨後於2017年進行修訂。誠如審核委員會職權範 圍條款所載,董事會已授予審核委員會權力及責任以 監管風險整體管理並向董事會匯報有關結果。風險管 理政策由審核委員會不時審閱。

董事會透過審核委員會及本公司之內部審核團隊持續 檢討本公司風險管理及內部監控系統之成效。本公司 根據企業層面進行的風險評估編製風險管理記錄冊, 並經考慮新興事項按持續基準對其進行監督。

Risk management and internal control (Continued)

The internal control systems and risk management were reviewed during the year included:

- the scope of the risk management and internal control systems covering strategic, operational, financial and compliance controls.
- the risk management process, including risk assessment process, risk prioritisation, and the design of internal controls and risk mitigation measures of the risks prioritised in the risk register.
- mid-year review on the effectiveness of internal controls and risk mitigation measures of top 10 risks prioritised in the risk register.
- the annual internal audit plan and the regular internal audit updates.

The internal audit team plays an important role to ensure the risk management and internal control systems are operating effectively. It independently reviews compliance of the Group's policy and workflows, regulatory requirements, risk management and internal controls and evaluate their adequacy and effectiveness. The internal audit plan is risk-and-control-based that covers the Group's significant operations over a cycle and recurring basis. The annual audit plan is reviewed and endorsed by the Audit Committee.

The Board's review also considers the adequacy of resources, qualifications and experience of staff of the Company's accounting and financial reporting function, and their training programmes and budget. There were no significant areas of concern identified during the year.

The procedures and internal controls for handling and disseminating of inside information are governed by the Model Code. The policy and procedures of the Company are explained in the sections of "Disclosure obligations regarding inside information" and "Securities transactions" of this Corporate Governance Report.

In light of the above reviews and policies, the Board confirms that the Group's risk management and internal controls systems are effective and adequate.

Directors' and auditor's responsibilities for financial statements

The Directors acknowledge their responsibility for the preparation of financial statements of the Group.

The responsibilities of the independent auditor of the Company are set out in the Independent Auditor's Report to the shareholders of the Company on pages 70 to 76 of this annual report.

風險管理及內部監控(續)

本集團於年內檢討內部監控系統及風險管理,包括:

- 風險管理及內部監控系統之範圍,涵蓋策略、營 運、財務及合規控制。
- 風險管理流程,包括風險評估流程、風險排序, 以及風險管理記錄冊所排序風險之內部監控及降 低風險措施之設計。
- 年中檢討風險管理記錄冊中排序前10項風險之內 部監控及降低風險措施之成效。
- 年度內部審核計劃及定期內部審計更新資料。

內部審計組在確保風險管理及內部控制系統有效運作方面發揮重要作用,其獨立審閱本集團政策及工作流程、監管規定、風險管理及內部監控之遵守情況,並評估其是否充足及有效。內部審核計劃以風險與監控為基礎,涵蓋本集團於特定週期及循環週期之主要營運。年度審核計劃由審核委員會審閱及認同。

董事會所進行之檢討工作亦考慮本公司在會計及財務 匯報職能方面之資源、員工資歷及經驗,以及員工所 接受之培訓課程及有關預算是否足夠。年內並無發現 重大關注事宜。

處理及發佈內幕消息之程序及內部監控受標準守則規管。本公司之相關政策及程序於本企業管治報告內「有關內幕消息之披露責任」及「證券交易」兩節闡述。

鑒於上述審閱及政策,董事會確認本集團之風險管理 及內部監控系統有效且充足。

董事及核數師對財務報表之責任

董事確認彼等對編製本集團財務報表之責任。

本公司獨立核數師之責任載於本年報第70至76頁之致 本公司股東之獨立核數師報告。

Shareholders' right

- 1. Procedures for convening special general meeting on requisition
 - 1.1 Shareholders have the right to requisition the Company to convene a special general meeting in the manner prescribed by and set out in the Bye-Laws and the Companies Act.
 - 1.2 Bye-Law 62 provides "The Board may, whenever it thinks fit, convene a special general meeting, and special general meetings shall also be convened on requisition, as provided by the Companies Act, and, in default, may be convened by the requisitionists." Pursuant to section 74 of the Companies Act, Shareholders ("General Meeting Requisitionists") holding at the date of deposit of the requisition not less than one-tenth of the paid up capital of the Company as at the date of the deposit carrying the right of voting at general meetings of the Company may requisition the Directors to forthwith proceed duly to convene a special general meeting by depositing a written requisition ("General Meeting Requisition") at the registered office of the Company.
 - 1.3 The General Meeting Requisition must state the purpose of the meeting (including the resolutions to be considered at the meeting), and must be signed by the General Meeting Requisitionists; the General Meeting Requisition may consist of several documents in like form each signed by one or more General Meeting Requisitionists.
 - 1.4 The General Meeting Requisition shall be deposited at the registered office and preferably, copied to the head office and principal place of business of the Company and marked for the attention of the Board or the company secretary of the Company at their respective address below:

Registered office of the Company Canon's Court 22 Victoria Street Hamilton HM 12 Bermuda

Attention: Board of Directors/Company Secretary

Head office and principal place of business of the Company 16th Floor, Tower 1 Grand Central Plaza 138 Shatin Rural Committee Road Shatin, New Territories Hong Kong Attention: Board of Directors/Company Secretary

股東權利

- 1. 請求召開股東特別大會之議事程序
 - 1.1 股東有權按照公司細則及公司法規定及所載 列之形式向本公司申請召開股東特別大會。
 - 1.2 公司細則第62條規定,董事會每當其認為合適的時候召開股東特別大會,並須應公司法所訂定的請求書召開股東特別大會,則可由請求人召開股東特別大會。根據公司法第74條,於遞交請求書當日持有本公司截至遞交日上有權在本公司股東大會上表決之股份,且該股份佔本公司之實繳股本不少於十分之一的股東(「股東大會請求書」)到本公司註冊辦事處,以請求董事立即妥為安排召開股東特別大會。
 - 1.3 股東大會請求書須載明會議的議題(包括擬在會上審議的議案),並須經股東大會請求 人簽署;股東大會請求書可由多份格式相似 的文件組成,而每份須經一位或以上的股東 大會請求人簽署。
 - 1.4 股東大會請求書須遞交至本公司的註冊辦事處,最好亦同時抄送其副本至本公司的總辦事處及主要營業地點,註明收件人為本公司董事會或公司秘書,地址如下:

本公司註冊辦事處 Canon's Court 22 Victoria Street Hamilton HM 12 Bermuda 董事會/公司秘書收

本公司總辦事處及主要營業地點香港新界沙田 沙田鄉事會路138號 新城市中央廣場 第1座16樓 董事會/公司秘書收

- 1. Procedures for convening special general meeting on requisition (Continued)
 - 1.5 If the Directors fails to proceed to duly convene such meeting within 21 days from the date of the deposit of General Meeting Requisition as set out in the paragraph 1.2 above, the General Meeting Requisitionists, or any of them representing more than one half of their total voting rights, may themselves convene a meeting, but any meeting so convened shall not be held after the expiration of three months from the date of the deposit of the General Meeting Requisition. A meeting so convened by the General Meeting Requisitionists shall be convened in the same manner, as nearly as possible, as that in which meetings are to be convened by the Directors.
 - 1.6 Any reasonable expenses incurred by the General Meeting Requisitionists by reason of the failure of the Board to duly convene a meeting shall be repaid to the General Meeting Requisitionists by the Company.
- 2. Procedures for raising enquiries
 - 2.1 Shareholders should direct their questions about their shareholdings, share transfer, registration and payment of dividend to the Company's branch share registrar in Hong Kong, details of which are as follows:

Hong Kong Registrars Limited

Address: 17M Floor, Hopewell Centre,

183 Queen's Road East, Wanchai, Hong Kong

Tel: (852) 2862 8555 Fax: (852) 2529 6087

2.2 Shareholders may at any time raise any enquiry in respect of the Company at the designated contacts of Investor Relations of the Company as below:

Address: 16th Floor, Tower 1, Grand Central Plaza,

138 Shatin Rural Committee Road, Shatin,

New Territories, Hong Kong

Email: ir@fujikon.com

Tel: (852) 2605 5008 Fax: (852) 2694 1338

股東權利(續)

- 1. 請求召開股東特別大會之議事程序(續)
 - 1.5 倘董事未能於上文第1.2段所載的股東大會 請求書遞交日期起21日內應要求召開會議, 則股東大會請求人或代表其所持總表決權過 半數的任何人士可自行召開會議,惟於股東 大會請求書遞交日期起三個月屆滿後,概不 得舉行依上述程序請求召開的任何會議。股 東大會請求人按上述程序召開會議時,其召 開方式應盡可能與董事召開會議的方式相 同。
 - 1.6 本公司須向股東大會請求人補償其因董事會 未應要求召開會議而發生的任何合理費用。

2. 提出查詢之議事程序

2.1 股東如對其持股數、股份過戶、登記及股息 支付有任何疑問,應聯絡本公司的香港股份 過戶登記分處,詳情如下:

香港證券登記有限公司

地址: 香港灣仔

皇后大道東183號 合和中心17M樓

電話: (852) 2862 8555 傳真: (852) 2529 6087

2.2 股東可於任何時間透過本公司如下投資者關係指定聯絡人致詢本公司:

地址: 香港新界

沙田沙田鄉事會路138號 新城市中央廣場第1座16樓

電郵: ir@fujikon.com

電話: (852) 2605 5008 傳真: (852) 2694 1338

2. Procedures for raising enquiries (Continued)

- 2.3 Shareholders are encouraged to make enquires via the online enquiry form available on the Company's website at www.fujikon.com.
- 2.4 Shareholders are reminded to lodge their questions together with their detailed contact information for the prompt response from the Company if it deems appropriate.

3. Procedures for putting forward proposals at general meeting

- 3.1 Section 79 of the Companies Act provides that, at the expense of the Resolution Requisitionists (as defined in paragraph 3.2 below) unless the Company otherwise resolves, it shall be the duty of the Company on the requisition in writing by the Resolution Requisitionists:
 - to give to the Shareholders entitled to receive notice of the next annual general meeting notice of any resolution which may properly be moved and is intended to be moved at that meeting;
 - (b) to circulate to the Shareholders entitled to have notice of any general meeting sent to them any statement of not more than one thousand words with respect to the matter referred to in any proposed resolution or the business to be dealt with at that meeting.
- 3.2 "Resolution Requisitionists" means Shareholders making a requisition under paragraph 3.1 above and shall constitute either:
 - (a) any number of Shareholders representing not less than onetwentieth of the total voting rights of all the Shareholders having at the date of the requisition a right to vote at the meeting to which the requisition relates; or
 - (b) not less than one hundred Shareholders.

股東權利(續)

2. 提出查詢之議事程序(續)

- 2.3 歡迎股東透過本公司網站www.fujikon.com的網上查詢表格作出查詢。
- 2.4 兹提醒股東在垂詢時提供詳細聯絡資料,以 便本公司在認為合適時作出及時回應。

3. 於股東大會上提出議案之程序

- 3.1 公司法第79條規定,於議案請求人(定義見下文第3.2段)以書面作出請求及(除非本公司另有議決)在議案請求人支付費用的情况下,本公司有責任:
 - (a) 向有權接收下一屆股東週年大會通告 的股東發出通告,以告知可能會在該 會議上恰當地動議並擬在會上動議的 任何議案:
 - (b) 向有權獲發送任何股東大會通告的股東傳閱任何字數不多於一千字的陳述書,以告知在任何提呈議案內所提述的事宜,或擬於該會議上處理的事務。
- 3.2 「議案請求人」指根據上文第3.1段作出請求 書的股東,及應為:
 - (a) 代表在該請求書提出的日期有權在該 請求書有關的會議上表決的所有股東 總表決權不少於二十分之一的任何人 數的股東:或
 - (b) 不少於一百名的股東。

3. Procedures for putting forward proposals at general meeting (Continued)

- 3.3 Notice of any such intended resolution shall be given, and any such statement shall be circulated, to Shareholders entitled to have notice of the meeting sent to them by serving a copy of the resolution or statement on each such Shareholder in any manner permitted for service of notice of the meeting, and notice of any such resolution shall be given to any other Shareholder by giving notice of the general effect of the resolution in any manner permitted for giving him notice of meeting of the Company, provided that the copy shall be served, or notice of the effect of the resolution shall be given, as the case may be, in the same manner and, so far as practicable, at the same time as notice of the meeting and, where it is not practicable for it to be served or given at that time, it shall be served or given as soon as practicable thereafter.
- 3.4 Section 80 of the Companies Act sets out the conditions to be met before the Company is bound to give any notice of resolution or to circulate any statement. Pursuant to section 80 of the Companies Act, the Company shall not be bound to give notice of any resolution or to circulate any statement as mentioned in paragraph 3.1 above unless:—
 - (a) a copy of the requisition signed by the Resolution Requisitionists, or two or more copies which between them contain the signatures of all the Resolution Requisitionists, is deposited at the registered office of the Company:—
 - in the case of a requisition requiring notice of a resolution, not less than six weeks before the meeting;
 - (ii) in the case of any other requisition, not less than one week before the meeting; and
 - (b) there is deposited or tendered with the requisition a sum reasonably sufficient to meet the Company's expense in giving effect to the procedures in paragraph 3.1 above (i.e. the giving of notice of resolution and/or circulation of statement).

Provided that if, after a copy of the requisition requiring notice of a resolution has been deposited at the registered office of the Company, an annual general meeting is called for a date six weeks or less after the copy has been deposited, the copy though not deposited within the above-mentioned time shall be deemed to have been properly deposited for the purposes thereof.

股東權利(續)

3. 於股東大會上提出議案之程序(續)

- 3.3 任何此等議案的通知及任何此等陳述書,須以准許用於送達會議通知的任何方式,將該議案或陳述書的副本向有權獲送交會議通知的股東發出或傳閱;至於向任何其他股東發出任何此等議案的通知,則須以准許用於的。該等任何其他股東發出本公司會議通知的所式,向其發出具該議案大意通知的所式,向其發出具該議案大意通知的時間,方式(視屬何情況而定)須與會議通知發出的方式相同,而送達或發出的時間,亦須在切實可行範圍內與會議通知發出的時間相同,如當時不能送達或發出。
- 3.4 公司法第80條載有本公司於承擔發出議案的 任何通知或傳閱任何陳述書前須達致的條 件。根據公司法第80條,本公司毋須根據上 文第3.1段所述發出有關任何議案的通知或 傳閱任何陳述書,除非:一
 - (a) 已於下述時間,將一份由議案請求人 簽署的請求書(或兩份或以上載有全體 議案請求人簽字的請求書)遞交至本公 司的註冊辦事處:一
 - (i) 倘屬要求發出議案通知的請求 書,則須於有關會議舉行前不少 於六個星期:及
 - (ii) 倘屬任何其他請求書,則須於有關會議舉行前不少於一個星期; 及
 - (b) 已隨該請求書遞交或付交一筆合理足 夠的款項,以供本公司應付為實施上 文第3.1段所述程序而發生的開支(即發 出議案的通知及/或傳閱陳述書)。

但如要求發出議案通知的請求書在遞交至本公司的註冊辦事處後,有關方面在該請求書遞交後六個星期或較短期間內的某一日召開股東週年大會,則該請求書雖然並非在上述時間內遞交,但就此而言,亦須視作已恰當地遞交。

4. Procedures for propose a person for election as a Director

Pursuant to Bye-law 103, if a shareholder wishes to nominate a person to stand for election as a Director at any general meeting appointed for such election shall follow the procedures as prescribed in Bye-law 103. Details of the procedures for nomination of Directors for election are available on the website of the Company.

The relevant procedures are set out in the document titled "Shareholders' rights" and "Procedures for shareholders to propose a person for election as a director" which are available on the websites of the Company.

Constitutional documents

There was no change in the Company's constitutional documents during the year.

Relations with shareholders

The Company continues to enhance communications and relationships with its investors. Designated senior management maintains regular dialogue with institutional investors to keep them abreast of the Company's developments. The Company also holds regular meetings with institutional shareholders.

To ensure effective communication with the Shareholders, the Company has adopted a formal shareholder communication policy to ensure that the Shareholders are provided with ready, equal and timely access to balanced and understandable information about the Company (including its financial performance, strategic goals and plans, material developments, governance and risk profile), in order to enable the Shareholders to exercise their rights in an informed manner, and to allow the Shareholders and the investment community to engage actively with the Company.

The Company maintain a corporate website (www.fujikon.com) to keep its Shareholders and the investing public posted of the Company's business developments and operations, list of Directors and their roles and functions, constitutional documents, terms of reference of the Board and its committees, procedures of nomination of directors for election, shareholders' rights and communication policy, corporate governance practices, announcements, circulars and reports released to the Stock Exchange and other information are posted. Information on the Company's website will be updated from time to time.

The Company's annual general meeting is one of the important platforms to communication with the Shareholders. The Annual General Meeting will be held at 16th Floor, Tower 1, Grand Central Plaza, 138 Shatin Rural Committee Road, Shatin, New Territories, Hong Kong on 30 July 2019. The full text of the resolutions and explanatory notes in respect of the meeting are contained in the Notice of Annual General Meeting. All Shareholders are invited to attend the Annual General Meeting and participate in communicating with the Company.

股東權利(續)

4. 提名人士參選董事之程序

根據公司細則第103條,股東如有意提名人士於任何指定選舉董事之股東大會上參選董事職務,彼應遵循公司細則第103條所載之程序。有關提名參選董事之程序詳情於本公司網站刊載。

有關程序載於「股東權利」及「股東提名人士參選董事之程序 | 文件內,該等文件可於本公司網站覽閱。

憲章文件

年內,本公司之憲章文件概無任何變動。

與股東之關係

本公司一直致力加強與其投資者之溝通及關係。專門 高級管理人員會定期與機構投資者進行對話,及時向 其介紹本公司之發展。本公司亦定期與機構投資者舉 行會議。

為保證與股東溝通順暢,本公司採納正式之股東通訊政策,確保股東均可同等隨時及適時地取得全面及容易理解之本公司資料(包括其財務表現、策略目標及計劃、重大發展、管治及風險概況),一方面使股東可在知情情況下行使其權利,另一方面可讓股東及投資人士積極與本公司互動。

本公司設有企業網站(www.fujikon.com),確保本公司 股東及公眾投資者隨時知悉本公司於聯交所刊載之業 務發展及營運狀況、董事名單與其角色及職能、憲章 文件、董事會及其委員會之職權範圍、提名參選董事 之程序、股東權利及通訊政策、企業管治常規、公 佈、通函及報告以及其他公佈資料。本公司網站資料 將會不時更新。

本公司之股東週年大會為本公司與其股東交流之重要平台之一。股東週年大會將於2019年7月30日於香港新界沙田沙田鄉事會路138號新城市中央廣場第1座16樓舉行。有關大會之決議案全文及附註解釋載於股東週年大會通告內。全體股東受邀出席股東週年大會並與本公司進行交流。

Dividend policy

The Board has approved and adopted the dividend policy in 2019 which is published on the Company's website. The dividend policy aims to ensure a stable return to the shareholders and to use the Group's capital more effectively with this dividend policy. In proposing any dividend payout, the Board shall take into account the following factors:

- (a) the requirements of the Company under applicable laws and regulations;
- (b) the amount of retained profits and distributable reserves of the Company and its subsidiaries;
- (c) any financial covenants and other restrictions bound to the Company;
- (d) the financial performance expansion plans, working capital requirements, and anticipated cash needs of the Company and its subsidiaries;
- (e) cash dividends from the subsidiaries to the Company; and
- (f) other factors which the Board may deem appropriate.

The form and frequency of dividend declaration and payment shall be at the sole and absolute discretion of the Board and final dividend shall be subject to the shareholders' approval at annual general meeting.

Hong Kong Market Misconduct Tribunal proceedings

Reference is made to the announcement of the Company dated 12 April 2019 in relation to the proceedings at the Market Misconduct Tribunal ("MMT") regarding a breach of a disclosure requirement within the meaning of sections 307A, 307B and 307G of Part XIVA of the Securities and Futures Ordinance ("SFO"). The proceedings have been concluded on 12 April 2019.

Based on (i) the order made by the MMT; and (ii) information currently available to the management of the Company and its best estimate, (a) regulatory fines of HK\$1.5 million, of which HK\$1.0 million being imposed on the Company; (b) Securities and Futures Commissions's costs of approximately HK\$2.7 million; and (c) professional fees, training and other costs and expenses of approximately HK\$6.9 million will be incurred by the Company, Mr. Yeung Chi Hung, Johnny and Ms. Chow Lai Fung in aggregate in relation to the proceedings at the MMT. The Company is currently enquiring with professional parties and insurance company in relation to the estimates as to the amount of professional fees and other costs and expenses to be incurred by the Company and the amounts to be covered by the insurance company (collectively, "Estimated Fees"). As at the date of this report, the Estimated Fees are yet to be ascertained.

Hong Kong, 19 June 2019

股息政策

董事會於2019年批准並採納股息政策,該政策已刊登 於本公司網站上。股息政策旨在確保為股東帶來穩定 回報,並憑藉該股息政策更有效地運用本集團之資 本。於建議作出任何派息時,董事會應考慮以下因素:

- (a) 適用法律法規項下本公司之規定;
- (b) 本公司及其附屬公司之保留溢利及可供分配儲備 金額;
- (c) 與本公司有關之任何財務契約及其他限制;
- (d) 本公司及其附屬公司的財務表現拓展計劃、營運 資金需求及預期現金需求;
- (e) 附屬公司向本公司派發現金股息;及
- (f) 董事會可能認為適當之其他因素。

股息宣派及支付之形式及頻率須由董事會全權酌情決 定,及末期股息須經股東於股東週年大會上批准。

香港市場失當行為審裁處研訊程序

謹此提述本公司日期為2019年4月12日之公告,內容有關市場失當行為審裁處(「審裁處」)就違反證券及期貨條例(「證券及期貨條例」)第XIVA部第307A、307B及307G條所指之披露規定進行之研訊程序。研訊程序於2019年4月12日結束。

根據(i)審裁處作出之裁定:及(ii)本公司管理層現時可得資料及其最佳估計,本公司、楊志雄先生及周麗鳳女士將就審裁處之研訊程序合共產生(a)規管性罰款1,500,000港元,其中1,000,000港元被施加予本公司:(b)證券及期貨事務監察委員會之費用約2,700,000港元:及(c)專業費用、培訓及其他成本及開支約6,900,000港元。本公司現正就本公司將產生之專業費用以及其他成本及開支金額以及保險公司將承保之金額之估計(統稱「估計費用」)諮詢專業人士及保險公司。於本報告日期,估計費用尚未確定。

香港,2019年6月19日

Environmental, Social and Governance Report

環境、社會及管治報告

1. Our vision

Fujikon is principally engaged in the design, manufacture, marketing and trading of electro-acoustic products, accessories and other electronic products. The Group has been focusing on technology innovation to solidify its position in the electro-acoustic market, so as to achieve its goal of becoming our customers' preferred strategic partner in the electro-acoustic and electronic industries. We also place great emphasis on the sustainable development of the Group while we strive to expand our business. We have committed to reducing impacts on the environment from our business operations, safeguarding employee rights and interests and increasing support to the community, so as to lay a solid foundation for the development of the Group.

We will continue to strive to incorporate the concept of sustainable development into the Group's management policy. In this regard, the Board has formulated the environmental, social and governance ("ESG") strategy and regularly assessed relevant risks, so as to ensure the Group has adopted and maintained effective risk management and internal control measures at the ESG level. The management believes that a viable sustainable business model is essential for the Group to become the long-term partner for the world leading clients and create greater value for the shareholders of the Group and other stakeholders.

2. About this section

The Group is committed to achieving sustainable development by engaging environmental protection and social development as an integral part of our business development. This section presents the environmental and social performance of the Group. This report is prepared in accordance with the "Environmental, Social and Governance Reporting Guide" as set out in Appendix 27 to the Rules Governing the Listing of Securities on the Main Board of The Stock Exchange of Hong Kong Limited (the "Stock Exchange") to conform with the relevant disclosure requirements for listed companies issued by the Stock Exchange. This report has been approved by the Board for issue.

Unless otherwise stated, this section highlights the environmental performance of Charter Media (Dongguan) Co., Ltd. under the Group which is located in Dongguan, China (hereinafter referred to as the "Headsets and Headphones Plant"), as well as the other social and governance performance of its Hong Kong office and the plants. This report covers the period from 1 April 2018 to 31 March 2019.

1. 我們的理念

富士高主要從事設計、製造、推廣及銷售電聲產品、配件及其他電子產品,持續以創新科技鞏固集團在電聲市場的地位,以達成集團目標成為電聲及電子領域客戶首選的策略性合作夥伴。集團在發展業務的同時,我們亦深明可持續發展的重要性,致力減低業務對環境的影響,保障集團僱員的權益,以及持續增加對社區的支持,為集團的未來發展奠定穩實的基礎。

我們會繼續致力把可持續發展理念融入集團的管理方針。就此而言,董事會制定環境、社會及管治(「環境、社會及管治」)策略,定期評估相關風險,確保集團在環境、社會及管治層面建立及維持有效的風險管理及內部監控措施。管理層深信,只有建立紮實的可持續發展商業模式,才可成為世界頂級客户的長期合作夥伴,為集團股東,以及其他利益相關方創造更大價值。

2. 關於本章節

本集團一直以可持續發展為目標,在發展業務的同時亦顧及環境保護及社會發展。本章節描述集團在環境及社會兩方面的表現。報告依循香港聯合交易所有限公司(「聯交所」)主板上市規則附錄 27所載之「環境、社會及管治報告指引」編寫,以符合聯交所對上市公司相關的披露要求。報告內容已獲得董事會批准發出。

除另有説明外,本章節概述了集團位於中國東莞的中名(東莞)電子有限公司(下稱「耳機業務廠房」)的環境表現,以及香港辦公室與其廠房在其他社會及管治相關的表現。報告期間為2018年4月1日至2019年3月31日。

3. Environmental, social and governance structure

In order to effectively manage the ESG-related risks, we have established the Environmental, Social and Governance Committee (the "ESG Committee") which is in charge of formulating the overall ESG strategies and objectives, regularly monitoring the key performance indicators and compliance with laws and regulations, and provides reports on the overall ESG performance to the Board for approval, while the Environmental, Social and Governance Working Group is responsible for assisting the ESG Committee in coordinating the implementation and execution of the relevant ESG measures by all departments, collecting relevant key performance indicator data and carrying out the report compilation.

3. 環境、社會及管治架構

為有效地管理環境、社會及管治相關風險,我們成立了環境、社會及管治委員會,訂立整體環境、社會及管治策略及目標,定期監察關鍵績效指標及遵守法規情況,並向董事會提供整體的環境、社會及管治工作滙報,由董事會對環境、社會及管治報告作出批示。而環境、社會及管治和出則協助環境、社會及管治委員會協調各部門落實及執行相關環境、社會及管治措施及收集相關關鍵績效指標數據,並統籌報告編寫。

Board of Directors 董事會

Environmental, Social and Governance Committee 環境、社會及管治委員會

Environmental, Social and Governance Working Group 環境、社會及管治工作小組

4. Stakeholder engagement and material issues

4.1 Stakeholder engagement

The Group always attaches great importance to the opinions of the stakeholders. The key stakeholders in our business include customers, employees, suppliers, investors, government authorities, communities and industry associations. We believe that good communication with the stakeholders provides meaningful reference which is helpful for the Group in formulating its long-term goals to promote sustainable development.

4. 利益相關方的參與及重要性議題

4.1 利益相關方參與

集團一直十分重視利益相關方的意見。我們業務中的主要利益相關方包括顧客、員工、供應商、投資者、政府機構、社區及業界組織。我們相信與利益相關方的良好溝通,以此為參考,可協助集團就可持續發展制定長遠目標。

4. Stakeholder engagement and material issues 4. 利益相關方的參與及重要性議題(續) (Continued)

4.2 Materiality analysis

To ensure that this report covers material ESG issues in the Group's core business and presents appropriate response to concerns of the stakeholders, we gather the views of stakeholders of our headsets and headphones business mainly through conducting questionnaires to collect feedbacks from our customers, employees and suppliers, which require the interviewed stakeholders to prioritise the environmental and social issues with a rating of 0 (least important) to 5 (most important). The opinions of the stakeholders will help us to identify and prioritise the relative material ESG-related issues, which will enable us to identify the risks associated with our main businesses and to develop policies and measures to cope with the challenges.

The table below summarises the material ESG issues identified through the above communication activity:

Employment and labour practices 僱傭及勞工常規

- Labour standard prohibition of child labour or forced lahour
 - 勞工準則一防止童工或強制勞工
- Safety and health 安全與健康
- Employment relationship 僱傭關係
- Employee training and development 員工培訓及發展

Environment

環境

- Environmental protection regulations 環境保護法規
- Use of resources 資源使用
- Environment and natural resources 環境及天然資源

4.2 重要性分析

為確保本報告涵蓋本集團主要業務環境、社 會及管治方面的重要性議題, 並適當地回應 利益相關方的關注事項,我們主要透過問卷 向顧客、員工及供應商收集意見,以了解集 團耳機業務的利益相關方意見。問卷要求受 訪的利益相關方就環境及社會議題由0(最不 重要)至5(最重要)評級。利益相關方的意 見可以協助我們分辨並優先考慮較重要的環 境、社會及管治方面的相關議題,以辨識集 團主要業務中的風險, 並制定相關政策及措 施以應對挑戰。

下表總結了是次溝通活動所得的環境、社會 及管治重要性議題:

Operation practices

營運慣例

- Anti-corruption 反貪腐
- Intellectual property rights 知識產權
- Product quality verification and recall mechanism 產品質量檢定及回收機制
- Product inquiry mechanism, post-sale services and feedback mechanism 產品查詢的機制、售後服務及意見反映機制
- Customer privacy 客戶私隱
- Supply chain management 供應鏈管理

Community

社區

Community investment 社區投入

5. Environmental protection

5.1 Environmental management system

Environmental protection is essential to sustainable development. In conducting our business, we strive to mitigate the damages and risks to the environment caused by day-to-day operations, and implement energy conservation and emission reduction in the production process of the headsets and headphones business. Meanwhile, efforts have been made to enhance the awareness of our employees and clients regarding environmental protection as well as resource and energy conservation. We have set up an environmental management system to meet the national environmental protection laws and regulations and achieve continuous success in emission reduction.

Our efforts in environmental protection have also been recognized by the society. The Headsets and Headphones Plant of the Group has obtained the ISO14001 Environmental Management System Certification and the IECQ QC080000 HSPM Hazardous Substances Process Management System Certification, which demonstrate the achievements and continuous improvements of the Group in environmental protection.

5. 保護環境

5.1 環境管理體系

要達致可持續發展,環境保護是不可或缺的一環。在業務中,我們致力降低日常營運對環境的傷害和風險,並在耳機業務的生產環節中落實節能減排,同時提高員工及客戶對環境保護及節約資源、能源的重視。我們建立了環境管理體系,以符合國家環境法規、達致持續減排。

我們在環境保護的工作亦獲得社會的認同。 集團旗下的耳機業務廠房已取得ISO14001環境管理體系認證以及IECQ QC080000 HSPM有害物質過程管理體系認證,以證明集團在環保方面的工作取得成效和持續改進。



5.2 Emissions and wastes

The Group is primarily engaged in the production of headsets and headphones. In compliance with the environmental protection laws and regulations in China, and following the principle of upto-standard emission and mitigating impacts of pollutants on the environment and the surrounding areas, we are dedicated to reducing discharge of pollutants and wastes generated from business operations by the means of green purchasing and cleaner production. In compliance with the requirements of the "Electronic Industry Citizenship Coalition® Code of Conduct", the Headsets and Headphones Plant has established a comprehensive management system, formulated guidelines on reducing all kinds of emissions and actively introduced emission abatement technology and equipment. During the year, we engaged an independent environmental inspection company to examine the waste gas and waste water discharged by the Headsets and Headphones Plant, with the result showing that the emissions satisfied the national and local emission standards.

Waste gas

The waste gas emissions from the Headsets and Headphones Plant mainly include volatile organic compounds ("VOCs") from painting operation, tin and its compounds from assembling operation and exhaust gas of power generators. The VOCs from painting operation are treated by the organic exhaust purification system. The concentration of waste gas emission is far below the national and local standards. During the year, the Plant installed the organic waste gas treatment equipment which can effectively purify the waste gas produced from painting, pad printing and molding process through UV photolysis and active carbon adsorption device. The concentration of waste gas emission that contain tin and its compounds was lower by 97% during the same period.

5. 保護環境(續)

5.2 排放及廢棄物

耳機生產為集團之主要業務。我們致力遵守中國環境保護的法律法規,以達標排放、減低污染物對環境以及周邊的影響為原則,通緣色採購和清潔生產,減低營運過程產生的污染物及廢棄物排放量。按「電子行業學民聯盟®行為準則」的要求,耳機業務廠房的管理體系,制定各項減少排放本年度,我們聘請了獨立環境檢測公司檢驗耳機業務廠房的廢氣及污水排放,檢測結果均符合國家及地方的排放標準。

廢氣

耳機業務廠房生產過程中所排放的廢氣主要包括噴油作業產生的揮發性有機物(「揮發性有機物」)、裝配作業產生的錫及其化合物,以及發電機尾氣。噴油作業產生的揮發性有機物由有機廢氣淨化系統處理,廢氣排放農度遠低於國家及地方排放的標準限值。於本年度,廠房增加了有機廢氣過濾設施,利噴油、移印及注塑工序釋出的廢氣。同期,錫及其化合物廢氣排放濃度降低了97%。

Waste gas emissions 廢氣排放物	2019	2018	Unit 單位
Tin and its compounds 錫及其化合物	0.0018	0.0556	mg/m³ 毫克/立方米
Particles 顆粒物	ND^1	1.9	mg/m³ 毫克/立方米
Sulfur dioxide 二氧化硫	ND ¹	ND^1	mg/m³ 毫克/立方米
Nitrogen oxide 氮氧化物	ND^1	44	mg/m³ 毫克/立方米

Note¹ ND denotes "not detected", i.e. no relevant emission is detected

備註¹ND為「未檢出」相關排放物



Organic exhaust purification system which is used to filter waste gas produced by the injection and painting workshops.

有機廢氣淨化系統,過濾由注塑及噴油車間所產 生的廢氣。

5.2 Emissions and wastes (Continued)

Waste water

The industrial waste water generated by the Headsets and Headphones Plant is mainly discharged from painting operation. In order to reduce industrial waste water discharge from the source, the Headsets and Headphones Plant has introduced a circulating water treatment system to improve the waste water filtration process. In addition, we have formulated relevant procedures to ensure that industrial waste water is separately collected and pretreated by a dedicated sedimentation basin before transferring it to the institutions recognised by the environmental protection authority for recycling and treatment. Moreover, we conduct regular examinations on domestic waste water from the Headsets and Headphones Plant and the dormitory buildings to ensure all water quality indicators meet the national standards.

5. 保護環境(續)

5.2 排放及廢棄物(續)

污水

耳機業務廠房產生的工業污水主要來自噴油作業。為了從源頭減低工業污水產生,耳機業務廠房已引入循環水系統,改善污水過濾程序。同時,我們已制定相關程序,確保工業污水單獨收集,由專門的沉澱池進行預處理,最後交由環保部門認可的機構回收處理。另外,我們定期檢驗耳機業務廠房及宿舍所排出的生活污水,以確保各項水質指標符合國家標準。

5.2 Emissions and wastes (Continued)

Waste water (Continued)

Since a set of waste water treatment equipment was put into use in September 2017, the intensity of industrial waste water discharge decreased by approximately 22% during the year.

5. 保護環境(續)

5.2 排放及廢棄物(續)

污水(續)

自2017年9月一套污水處理設備投入使用後,本年度工業污水排放密度較上年度減少約22%。

Industrial waste water 工業污水	2019	2018	Unit 單位
Generation of industrial waste water ² 工業污水產生 ²	22	27	Ton 噸
Intensity 密度			
Generation or discharge of industrial waste water/thousand units produced 工業污水產生或排放量/每千生產件數	0.0042	0.0054	Ton/thousand units produced 噸/ 每千生產件數

5.2 Emissions and wastes (Continued)

Greenhouse gas

We have been taking proactive measures to reduce greenhouse gas emissions. The overall ${\rm CO_2}$ emission intensity increased by 14% as compared with last year due to increase in production process, business expansion and increase in number of employees during the year. Nevertheless, we will continue to strive to alleviate impacts on the environment.

5. 保護環境(續)

5.2 排放及廢棄物(續)

溫室氣體

我們一直採取措施,積極減低溫室氣體的排放,本年因生產工序增加,業務及員工數目有所增長,導致整體二氧化碳排放密度較去年增加14%,但我們仍然會繼續努力減低對環境造成的影響。

Greenhouse gas 溫室氣體	2019	2018	Unit 單位
Direct Greenhouse Gas (GHG) Emissions (Scope 1) ³ 溫室氣體直接排放(範疇1) ³	554.09	442.545	tCO₂e 噸二氧化碳 排放當量
Indirect GHG Emissions (Scope 2) ⁴ 溫室氣體間接排放(範疇2) ⁴	10,571.83	8,923.99	tCO₂e 噸二氧化碳 排放當量
Total GHG Emissions 溫室氣體排放統計	11,125.92	9,366.535	tCO₂e 噸二氧化碳 排放當量
Intensity 密度			
Emission of CO ₂ /thousand units produced 二氧化碳排放量/每千生產件數	2.14	1.885	Ton/thousand units produced 噸/每千 生產件數

Note³ Direct GHG Emissions are attributable to petroleum and diesel consumed by commercial vehicles, gas by kitchens and refrigerants for air-conditioning systems.

Note⁴ Indirect GHG Emissions are attributable to electricity bought from external parties.

Note⁵ Data regarding direct GHG emissions and CO₂ emission intensity for 2018 have been restated after reviewing the source of GHG emissions.

備註³直接溫室氣體排放源包括商務車的汽油及柴油的使用、 食堂管道氣的使用,以及空調的製冷劑。

備註4間接溫室氣體排放源為外購電力。

備註5 重新審視溫室氣體排放來源後,已重列2018年溫室氣體 直接排放量及二氧化碳排放量密度數據。

5.2 Emissions and wastes (Continued)

Wastes

We have waste treatment procedures in place. In terms of hazardous wastes, we safely transfer the hazardous substances like waste paint residue and used oil in accordance with the "Management Regulation on Hazardous Wastes Manifests", and hand them over to the collection service providers approved by the environmental protection authority for recycling and treatment. For non-hazardous wastes, recyclable and non-recyclable wastes are sorted out and stored separately, of which most of the non-hazardous wastes can be recycled, so as to reduce negative impacts on the environment.

Due to the increase in production volume and production process, the output of the injection and painting workshops which mainly produce hazardous wastes in aggregate increased by approximately 39% during the year, thus the intensity of hazardous waste discharge also increased accordingly. Furthermore, the non-hazardous waste also increased with the expansion of workshops and renovation of production buildings during the year. The Headsets and Headphones Plant has implemented proper treatment of the hazardous and non-hazardous wastes according to the procedures set by the Company. The major discharge of industrial wastes by the Headsets and Headphones Plant are shown below:

5. 保護環境(續)

5.2 排放及廢棄物(續)

廢棄物

我們已制定有關處理廢棄物的程序。有害廢料方面,我們根據「危險廢物轉移聯單管理辦法」安全轉移廢油漆渣、廢機油等有害物質,並交由環保部門批准的回收商處理。對於無害廢料方面,我們會把可回收廢料及不可回收廢料分類存放,當中大部份無害廢料可進行回收並循環使用,以減低對環境造成負面影響。

本年因應產量及生產工序增加,主要產生有 害廢料的注塑及噴油車間產量共增加了約 39%,因而有害廢料排放密度亦相應增加。 另外,無害廢物亦因本年擴建車間及翻新生 產大樓而增多。耳機廠房已按照公司制定的 程序,恰當處理有害及無害廢物。下表列出 耳機業務廠房的各項主要工業廢棄物的排放 量:

Wastes 廢棄物	2019	2018	Unit 單位
Hazardous wastes ⁶ 有害廢料 ⁶	35	15	Ton 噸
Non-hazardous wastes ⁷ 無害廢料 ⁷	864	609	Ton 噸
Intensity 密度			
Hazardous wastes discharged/thousand units produced 有害廢料排放量/每千生產件數	0.007	0.003	Ton/thousand units produced 噸/每千 生產件數
Non-hazardous wastes discharged/thousand units produced 無害廢料排放量/每千生產件數	0.166	0.122	Ton/thousand units produced 噸/每千 生產件數

Note⁶ Hazardous wastes include used oil barrels, oil wiping gloves, waste light tubes, used ink slag, waste paint residue and used oil etc.

Note⁷ Including used cardboard boxes, used plastic tips (plastics) and other non-hazardous wastes, etc.

備註6 有害廢料包括廢油桶、油抹布手套、廢燈管、廢油墨 渣、廢油漆渣、廢機油等。

備註7包括廢紙皮、廢膠頭(塑膠)以及其他無害廢料等。

5.3 Energy Conservation

The Group proactively works in line with national environmental policies. We also have taken a series of measures in the Headsets and Headphones Plant to reduce energy consumption, including using air-conditioners and lightings as less often as possible, reducing the idle time of production machines and adopting high-efficiency production machinery, etc. In recent years, we further extended the use of light-emitting diode ("LED") lightening system to all the plants and living quarters, and carried out a pilot plan to apply motion sensor lights and light-activated lights at the lavatories and corridors with few traffic, so as to further reduce electricity consumption.

Due to the increasing production volume during the year, the Headsets and Headphone Plant not only purchased additional machinery and equipment to further improve the automation level of production, but also employed more labour to meet the delivery timelines. The Headsets and Headphone Plant has made continuous efforts to improve the living standard of our employees by installing air-conditioners at the dormitories and introducing various canteen equipment to meet the needs of the employees during the year. Despite of the increasing electricity and water consumption during the year, the plant will continue to promote environmental protection and energy conservation, with an aim to fulfill our environmental responsibility.

5. 保護環境(續)

5.3 節能

集團積極配合國家環保政策。耳機業務廠房亦落實一系列的措施以減少能源的使用,包括節約空調及照明燈的使用、減低生產機器待機以及採用高能效的生產機器等等。近年我們進一步擴大發光二極管照明系統的使用,覆蓋所有廠區及生活區,並試行於洗手間及使用較少的走廊使用人體感應燈及光控燈,以進一步節省用電。

本年因量產增大,耳機業務廠房除增加機器 以進一步加強自動化生產外,亦增添工人以 應付生產交期。耳機廠房不斷改善員工生活 質素,本年在宿舍增加了空調及增置不同飯 堂設備以滿足員工需要。即使本年用電及用 水量增加,廠房會繼續致力提倡環保節能, 以履行保護環境的責任。

5. 保護環境(續)

5.3 Energy Conservation (Continued)

5.3 節能(續)

Use of resources 資源使用	2019	2018	Unit 單位
Use of energy 能源使用			
Electricity 用電量	16,770,040	14,156,080	kWh 千瓦時
Diesel 用柴油量	10,880	5,570	Litre 升
Liquified petroleum gas 用化石油氣量	30,710	22,355	Kilogram 公斤
Water consumption 用水			
Water 用水量	197,548	180,670	m³ 立方米
Intensity 密度			
Electricity consumption/thousand units produced 用電量使用量/每千生產件數	3,230.6	2,840.7	kWh/thousand units produced 千瓦時/ 每千生產件數
Water consumption/thousand units produced 用水量用量/每千生產件數	38.1	36.3	m³/thousand units produced 立方米/ 每千生產件數

Water used by the Headsets and Headphones Plant is sourced locally and there is no water sourcing issue.

耳機業務廠房的用水量取自當地,並無出現 任何水資源的問題。

5.4 Treasure our environment and resources

Over the years, we actively enhanced environmental benefits in the production process, achieving significant outcomes. Although the packaging design and materials selection for our headsets and headphones business is prescribed by the customers, the packaging materials and other resulting by-products are sorted out for recycling and reuse as much as possible, so as to reduce the consumption of social resources.

5.4 珍愛環境及資源

我們多年來積極提升生產過程的環保效益, 並取得顯著成果。雖然耳機業務產物的包裝 設計及物料選用由客戶指定,但對包裝物料 及由此產生的其他附屬品,我們會進行分 類,並盡可能的投入到回收渠道及二次利 用,以降低社會資源消耗。

6. Employee caring

6.1 Diversified and equitable workplace

We fully understand that employees are the important assets of the Group. We commit to create a diversified and equitable workplace by establishing an equal, respectful and nondiscriminate recruitment policy and offering a sound remuneration mechanism. Furthermore, the Group has also set up a number of communication platforms and organised a variety of employee activities from time to time, including monthly birthday parties, Christmas party, Annual Party, Spring dinner and all kinds of sports events, etc., so as to strengthen cohesiveness among employees, build mutual trust between the management and employees, create harmonious and pleasant working atmosphere and establish a quality workplace. The Group has received the "Happy Company" award from the Promoting Happiness Index Foundation and Hong Kong Productivity Council for six consecutive years since 2014 to commend the efforts and achievements made by the Group in building a happy workplace.





6. 關懷員工

6.1 多元平等的工作環境

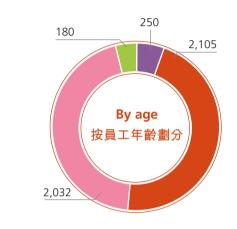
我們深明員工是集團重要的資產,透過設立平等尊重及不歧視的僱傭政策及薪酬福利機制,致力建立多元平等工作環境。同時,集團亦設立不同溝通平台及定期舉辦不同員工活動,包括每月生日會、聖誕聯歡會、周年聯歡會、春茗及各類型體育比賽等,加強營工間的凝聚力,建立勞資雙方的互信,營費工間的凝聚力,建立勞資雙方的互信,營費和諧愉快的工作氛圍,構建優質的工作問員地震,集團已連續六年獲得由香港快樂指數基金及香港生產力促進局頒授「開心工作間」獎項,充份反映集團在營造開心愉快工作環境的努力及成果。





6.1 Diversified and equitable workplace (Continued)

In respect of recruitment and promotion, we stick to the principle of selecting the right people for the right jobs and ensure a fair and equitable process without any discrimination. As of 31 March 2019, the Group had a total of 4,567 (2018: 4,121) fulltime employees and 460 (2018: Nil) contract labour. Below is a breakdown of our workforce by age, gender, position and education:



44.5% 35 – below 50 5.5% Below 20 20歲以下 35-50歲以下 3.9% 50 or above 46.1% 20 - below 35 20-35歲以下 50歲或以上

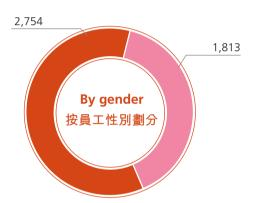


Managers or above 2.3% 經理級或以上 Supervisory staff 20.9% 督導層 76.8% General staff 一般僱員

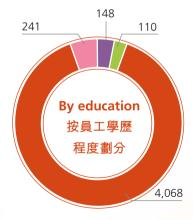
6. 關懷員工(續)

6.1 多元平等的工作環境(續)

在選賢任能上,我們堅信知人善用,並以公 平公正及不歧視為用人原則。截至2019年3 月31日,集團僱用共4,567名(2018:4,121名) 全職員工及460名(2018:零)勞務工。全職 員工按年齡、性別、職級及學歷劃分如下:



Male 39.7% 男 60.3% Female 女



2.4% Primary school 小學

89.1% Middle school 中學

5.3% College 大專

3.2% University or above 大學或以上

6.1 Diversified and equitable workplace (Continued)

On the appointment of people, we strictly comply with the national labour laws, regulations and rules, thus minors under the age of 16 will not be employed and organisations with child labour or forced labour will be rejected from our business dealings or cooperation. The human resources department always carefully verifies the identity information of each applicant during the recruitment process. In the year, the Headsets and Headphones Plant further introduced the face recognition system to verify whether the information and supporting certificate provided are consistent with the applicant.

Moreover, we spare no efforts to ensure that employees enjoy equal opportunities in all aspects including recruitment, employment, remuneration, promotion and work allocation and none of the employees are treated unfairly due to factors such as race, color, age, religion, nationality or disability. Through relentless enforcement of the policy on prohibition of discrimination and harassment, we prohibit bullying, bulldozing, belittling or sexually harassing among the employees, and strictly restrain the Group from forcing employees to work by way of violence or other means of illegal restriction of personal freedom, etc.

In respect of retaining talents, the Group has established a competitive remuneration and benefit system based on various factors such as market pay trend, position and skill requirements. Moreover, the Group has established a performance appraisal system and a promotion mechanism, defined the responsibilities and performance indicators of each position, and reviews and determines the remuneration and promotion arrangement of such employee after regular performance appraisal.

In addition, we attach great emphasis to communication with employees and encourage them to give feedback and opinions through various channels, such as directly reporting to their superiors, giving suggestions and making enquiries through hotlines and mailboxes set up in the workplace. For employees leaving the Company, we also arrange exit interview with them to understand the reasons for their resignation, so as to improve the deficiency in the Group's existing employee management system and policies, with an aim to create a better working environment for the employees. During the reporting period, the average turnover rate of the Group was 8.1% (2018: 7.6%).

6. 關懷員工(續)

6.1 多元平等的工作環境(續)

在用人方面,我們恪守國家勞動法規及條例,禁止錄用未滿十六周歲人仕,並嚴厲拒絕與使用童工或強迫勞工的組織進行業務往來或合作。在招聘人才過程中,人力資源部會嚴格檢查應徵者身份証明文件。耳機業務廠房於本年度更增設人臉識別機以核對其提供的資料及證件與本人吻合。

此外,我們會竭力確保員工在各方面包括招聘、僱用、薪酬、晉升及工作分配上享有平等機會,不會因為種族、膚色、年齡、宗教、國籍及殘疾等因素受到不平等待遇。我們嚴格執行防止歧視及騷擾行為的政策,禁止員工間欺凌、恐嚇、矮化或性騷擾的言行,並嚴禁以暴力威脅或非法限制人身自由的手段強迫勞動等行為。

在挽留人才方面,集團會按市場薪酬趨勢、 崗位、技能要求等因素制定具市場競爭力的 薪酬及福利體系。另外,集團亦設有績效考 核及晉升機制,訂立不同崗位的工作職務及 表現指標,透過定期表現評估,檢討及釐定 員工薪金水平及晉升安排等。

此外,我們非常重視與員工溝通,歡迎他們透過不同途徑反映意見,例如:直接向上級反映,透過熱線電話或設置在工作場所內的信箱提出意見或諮詢。我們亦會與離職員工進行訪談,了解其離職原因,以改善集團內現行僱員管理制度或政策之不足,為員工營造更理想的工作環境。本報告期內,集團的平均流失率為8.1%(2018:7.6%)。

6.2 Health and safety

Employees are the assets of the Group, and their health and safety are very significant for the Group. Therefore, in accordance with the Occupational Safety and Health Ordinance of Hong Kong and the national occupational-health standards and requirements of China, we have formulated relevant safety regulations and rules, in an effort to create a healthy and safe working environment for the employees. We also offers orientation trainings for new employees so that they have safety knowledge related to their posts to avoid any occupational injury accidents. Furthermore, we also provide health and safety trainings regularly, enabling employees to enrich relevant occupational safety and health knowledge.

Regarding Hong Kong headquarters, the employees are mainly engaged in office work. In accordance with the Occupational Safety and Health Ordinance of Hong Kong, we arrange examination of the display screens from time to time, organise various health-related seminars, and announce relevant information of occupational safety and health on notice boards. Moreover, we organise annual physical examination for our drivers and have formulated driver guidelines to ensure the safety of drivers and passengers.

In this year, we have achieved zero (2018: Nil) work-related casualty and 17 (2018: 13) employees were injured at work. With the goal of achieving "zero" accident, we pledge to continue to make efforts in improving safety protection facilities as well as strengthening employees' safety awareness, so as to constantly reduce the risks of accidents and work-related injuries on employees.

6. 關懷員工(續)

6.2 健康及安全

員工就是集團的資產,他們的健康及安全甚 為重要,因此我們按香港職業安全及健康條 例及中國國家職業衛生標準及要求,制定相 關安全規章制度,致力為員工提供健康及安 全的工作環境,亦為新入職的員工提供職 培訓,以確保他們了解與其崗位相關的安全 知識,避免工傷意外發生。另外,我們會定 期為員工提供衛生與安全訓練,加強相關職 安健知識。

在香港總部方面,員工主要從事文職工作。 我們根據香港職業安全及健康條例,不定期 進行顯示螢幕評估及安排不同健康資訊講 座,並在員工公告欄上展示職業安全及健康 的相關資訊。此外,我們亦會安排公司司機 每年進行身體檢查及制定駕駛指引,確保駕 駛者與乘客的安全。

本年度,集團沒有發生因工導致死亡的個案(2018:零);因工受傷的人數則為17人(2018:13人)。本著「零」意外這目標,我們會繼續努力,透過改善安全保護設施,加強員工安全及防範意識,將員工發生意外及受傷的風險不斷降低。

6.3 Training and development

We attach importance to the training and development of employees and dedicate to offering relevant opportunities to employee, so as to enhance their capability, accommodate our business development and provide sufficient talent reserve. Besides basic orientation training, we also develop appropriate training programmes according to the Group's development strategies and employees' performance, including in-house trainings and subsidised external trainings. In addition, department heads may submit relevant training application for approval by the human resources department based on the development needs of employees, so as to enhance knowledge and skills of our employees. In this year, the number of participants of the Group's trainings significantly increased to 6,560 (2018: 5,570) with a total of 16,003 training hours (2018: 15,039 training hours).

6. 關懷員工(續)

6.3 培訓及發展

我們重視及致力為員工提供培訓及發展機會,藉此提升他們的工作能力,配合集團業務發展,提供足夠人才。除了基本入職培訓外,並會根據集團發展策略及員工績效表現,制定合適的培訓計劃,包括內部培訓及資助外部課程。此外,部門主管亦可根據員工的發展需要,提交相關的培訓申請予人力資源部審批,以提升員工的知識與技能。本年度,參與集團培訓人次大幅增加至6,560人(2018:5,570),總培訓時數更共有16,003小時(2018:15,039小時)。



7. Operations governance

7.1 Supply chain management

The Group puts a high premium on supplier management. We have formulated the "Procedures on Purchasing Control and Supplier Management" for the headsets and headphones business which is designed to manage the suppliers in respect of quality, delivery time, cost, services and safety, etc. We carry out strict assessment on the new suppliers before acceptance of such supplies to ensure they satisfy the requirements on quality control, environmental management, green product management, social responsibility, labour force, intellectual property rights management, safety of goods and anti-terrorism, so as to prevent their operations from having negative impacts on the environment and society. We will assess the suppliers on a regular basis to monitor their performance. In the year, a total of 50 (2018: 80) suppliers were assessed and those who were not up to the standard will be considered as disqualified.

Information on suppliers of the Headsets and Headphones Plant by region is as follows:

7. 營運管治

7.1 供應鏈管理

集團十分重視供應商的管理。我們的耳機業務已制定採購控制及供應商管理程序,全等理供應商在品質、交期、成本、服務等工程等方面。我們在採用新供應商前,必需發展格審核,確保供應商符合質量管理、物品安質量任、方面及營運對應產權管理、物品安全於受運對環境面影響。我們會定期對供應商進行,以監察供應商的表現。於本年度,我們審核了50家(2018:80家)供應商會被考慮取消資格。

以下為耳機業務廠房按地區劃分供應商的情況:



81.1% China

中國

15.2% Hong Kong

香港

1.1% Taiwan

台灣

2.6% Other regions 其他地區

7. Operations governance (Continued)

7.2 Product liabilities

The Group is committed to providing premium and safe products with reliable and consistent quality to customers. We have developed the "Guidelines for Monitoring of Environmental Impact of Products and Materials" for the headsets and headphones business, with an aim to effectively monitor if the products and materials used in the business activities satisfy international "Hazardous Substances Free" (HSF) requirement. Regarding new products and equipment, we will apply for environmental tests so as to ensure they meet various environmental protection requirements of customers.

In September 2018, we have obtained ISO9001:2015 and IATF16949:2016 Quality Management System Certification, which demonstrated the achievement and constant improvement in quality management made by the Group.

In February 2019, we have further improved our green product management by initiating the all-around transition of QC080000:2017 Hazardous Substance Process Management System. In the year, no product was mandatorily recalled due to safety and health issues (2018: Nil).

7. 營運管治(續)

7.2 產品責任

集團致力為客戶提供優質安全可靠穩定的產品。我們的耳機業務制定了「產品及物料環保監控作業指導書」,以有效地監控業務採用的產品及物料能否滿足國際「對有害物質減免」(HSF)的要求,並會為新產品及新設備申請環保測試,確保產品符合客戶的各類環保要求。

於2018年9月,我們通過了ISO9001:2015以及IATF16949:2016的質量管理體系認證,以證明集團在品質管理方面的工作取得成效和持續改進。

於2019年2月,我們啟動了QC080000:2017版 有害物質管理體系的轉版工作,更加完善了 綠色產品管理。本年度,我們未有因安全及 健康理由而需要強制回收產品(2018:無)。





7. Operations governance (Continued)

7.3 Service responsibility

The Group attaches importance to customers' feedback and opinions. Follow-up measures are taken and responses are given regarding substandard products or customer complaints. In accordance with the procedures as set out in the "Guidelines for Handling Customer Complaints" of our headsets and headphones business, we will get an understanding of the actual circumstance on which a customer complains, and will handle such complaint in a timely and efficient manner, so as to constantly improve product quality and enhance customer satisfaction. During the year, we received 1 customer complaint (2018: 2 customer complaints). Going forward, we will continue to reduce response time regarding market feedback for better adaptation to the changeable market condition.

In respect of service responsibility, the Group has formulated stringent policies on intellectual property rights protection, so as to prevent unauthorised disclosure and use of the technological information and intellectual property rights of our customers and the Group in accordance with the "Guidelines for Protection of Intellectual Property Rights". The Group has implemented the following measures regarding the headsets and headphones business to effectively protect the intellectual property rights of our customers and the Group:

- Paperless archives of technological information of product designs: Going paperless not only promotes the centralised management and encrypted protection of such information, but also facilitates the transmission and submission that requires authorisation. At present, electronic management has been applied to most of the technological information;
- 2. Encrypted management of technological information of product designs: On one hand, E-lock has been applied to lock up the storage servers with technological information, allowing employees at different posts to have access to targeted information only with system authorisation; On the other hand, technological information shall only be transmitted by a designated person via dedicated channels with approval from an authorised person;
- 3. Development of sound sample management: In addition to the "Guidelines for Comprehensive Sample Management", the Group has assigned a dedicated laser code for each sample for management of the physical product samples, so as to ensure traceable management record for each physical sample to prevent unauthorised leakage of products;

7. 營運管治(續)

7.3 服務責任

集團重視客戶的反饋及意見。不達標的產品或客戶投訴一律會跟進及處理。根據耳機業務的「客戶抱怨處理作業指導書」,我們會了解客戶反饋的真實情況,並對反饋意見進行及時而有效的處理,以持續改善產品品質和提升客戶滿意度。於本年度,我們收到1宗(2018:2宗)客戶投訴。往後我們持續提升對市場反饋的反應速度,應對快速多變的市場環境。

集團在服務責任方面制定了嚴密的知識產權保護政策,按「知識產權保護作業指導書」保護客戶和集團自身的技術資料和知識產權不致外泄和非法引用。在耳機業務方面已實施以下措施,有效保護客戶及集團的知識產權:

- 1. 產品設計的技術資料全面無紙化:不 但便於資料的集中管理和加密保護, 也便於在授權條件下的傳送和提交, 目前大部份技術資料已執行電子化管 理:
- 2. 產品設計技術資料的加密管理:一方面引入E-lock鎖定技術資料的儲存服務器,並通過系統權限面向不同工作崗位定向開放使用區域;另一方面,技術資料只有在獲得授權人批准之後由指定人經專用通道才能傳輸發送:
- 3. 制定完善樣板管理:除了制定「樣板綜合管理作業指導書」外,每個樣板均有獨有的鐳射辨別號碼,以管理產品實物樣板,確保每一個實物樣板均有可查證的管控記錄,防止產品被非法流出;

7. Operations governance (Continued)

7.3 Service responsibility (Continued)

- 4. Implementation of employee confidentiality agreement system: Every employee who may have access to confidential technological information shall sign the "Employee Confidentiality Agreement", under which they are obligated and responsible for keeping confidential the product information and trade secrets of the Group;
- Technological information of product designs and business data are under around-the-clock video surveillance to ensure dynamic control and accessible records of such information.

7.4 Anti-corruption

The Group always upholds "integrity", and prohibits all bribery and corruption. Relevant requirements have been set out in corporate policy guidelines and codes of business ethics. New employees are required to sign the "Confidentiality and Integrity Agreement" based on their functions, which lists out clearly relevant anti-bribery policies of the Group.

In order to prevent bribery and corruption practice, we have established a mechanism for declaration of interests and diversified reporting channels, such as reporting to the human resources department in writing or by email. The Group also makes every effort to keep confidential the identity of the informant and to deal with each case in a fair and prudent manner.

In addition, we also promote message against bribery, blackmail and fraud through means such as orientation, internal newsletters and notice board, so as to update employees' knowledge of anti-corruption to keep them always vigilant against such practices. We also regularly invite Independent Commission Against Corruption ("ICAC") of Hong Kong, or in-house trainers of the Group to deliver seminars and elaborate anti-corruption information for employees in Hong Kong and China, so as to comprehensively strengthen their anti-corruption awareness.

7. 營運管治(續)

7.3 服務責任(續)

- 4. 實行僱員保密協議簽署制度:每個可能接觸到保密技術資料的僱員必須簽署「員工保密協議」,簽署者有義務和責任嚴守集團的產品信息和商業機密;
- 5. 產品設計的技術資料和商業信息均被 全天候視頻監控,以確保該範圍內動 態可控,記錄可查。

7.4 反貪腐

「誠信」是集團一貫秉持的信念,我們嚴禁所有賄賂及貪污行為,並於公司政策指引及商業道德守則中已列明相關要求。同時,亦會按相關職能安排員工於入職時,簽署已清楚列明集團防止賄賂政策的《保密廉潔協議書》。

為加強防止貪污賄賂等行為,我們建立了利益申報機制及多元的舉報機制,包括以書面或電郵向人力資源部舉報。集團亦會致力保密舉報者的身份,並以公平、審慎的原則處理舉報個案。

此外,我們會透過迎新會、內部報刊、通訊欄等形式宣傳防止賄賂、勒索、欺詐的資訊,增進員工反貪腐的知識,提升員工的警覺性。再者,我們定期邀請香港廉政公署或內部培訓師為香港及中國員工舉行講座,闡述防貪資訊,以全面提高員工的反貪意識。

8. Community caring

The Group has always adhered to its core value of "We, as a corporate citizen, devote ourselves to the prosperity of our society". While cling to business development, the Group have also formulated relevant policies to fulfill corporate social responsibility. For the year ended 31 March 2019, the Group has engaged in seven charity events and made total donations amounting to HK\$176,000 (2018: HK\$237,000).

8.1 Career guidance for students

In order to cultivate local talents, providing students with a perception of the future career and career planning, we offer summer internship for students from universities and middle schools so that they can gain an understanding of workflows in a real working environment. In addition, we schedule our Headsets and Headphones Plant visits for students in Hong Kong and overseas to enhance their knowledge and understanding of the Group and the manufacturing industry. It will present opportunities for the students to get an insightful view of their future career and plan for their future career development.

8. 關愛社區

集團一直以來堅守的核心價值就是「取之社會,回饋社會」,在不斷發展業務下,亦制定相關政策履行企業社會責任。截至2019年3月31日止年度,集團共參與了七項慈善活動及捐款總額為176,000港元(2018:237,000港元)。

8.1 學生職業導向

為培育本地人才,讓同學對未來就業及職涯 規劃有所認知,我們會安排大、中學生到集 團進行學生暑期實習,了解工作流程,讓他 們在真實環境下進行工作體驗。另外,亦會 安排香港及海外學生到耳機業務廠房參觀, 增加他們對集團及製造業的認識及了解。透 過為學生提供職業導向機會,有助學生思考 自己未來,規劃將來的事業發展。







8. Community caring (Continued)

8.2 Engagement in public welfare

Our staff proactively deliver our "Commitment to Public Welfare" by taking part in all kinds of charity events, including Run for Brightness 2018, Lifeline Express CCB (Asia) Charity Run/Walk 2018, Yan Chai Charity Walk 2018, Outward Bound Corporate Challenge 2018, UNICEF Charity Run 2018 and other charity activities, so as to raise fund to help those in need. In addition, the Group has held the "Fujikon Blood Donation Day" since 2003 of which our staff members have been very supportive over the years. This year, around 43 employees and their relatives and friends participated in the activity.

The Group set up Fujikon Volunteer Team in 2016, presenting an opportunity for the employees to serve the community. In this year, our volunteer team participated in the "Care@Mid-Autumn Festival 2018" organised by Yang Memorial Methodist Social Service, paying visit to the elderly living alone to offer them gift packages and blessing for Mid-Autumn Festival. Looking forward, we plan to expand our volunteer team and participate in more community services, with an aim to make greater contribution to the community.

Heading into 2018, the Group received the logo of "Caring Company 10 Years plus" in recognition of our contribution to the community for the past ten years, which also certified the Group's active role in delivering its core value of "We, as a corporate citizen, devote ourselves to the prosperity of our society".



8. 關愛社區(續)

8.2 熱心公益

我們員工積極履行公司宗旨:「熱心公益」,參與各類型慈善活動,包括心連心跑出明2018、健康快車建行(亞洲)慈善步行2018、 仁濟慈善行2018、外展衝勁樂2018、聯合國兒童基金慈善跑2018等慈善活動,為有需要的團體或人士籌款。除此之外,集團自2003年開始舉辦「富士高捐血日」,多年來得到各同事支持,本年約有43名員工及親友參與。

集團於2016年已成立了富士高義工隊,為員工提供一個服務社區的機會。本年度義工隊參與了由循道衛理楊震社會服務處主辦的「同心關懷賀中秋2018」活動,透過探訪社區內獨居長者,向他們送上中秋禮包及祝福。未來我們希望擴大義工隊的規模,參與更多不同的社區服務,為社區作出更多貢獻。

踏入2018年,集團更獲頒「商界展關懷10年+」 的標誌,以表揚我們過往10年來對關懷社區 的貢獻,亦引証集團積極履行「取之社會, 回饋社會」的核心價值。





9. Our ESG awards

9.1 Employment relationship awards

9. 我們的ESG獎項

9.1 僱傭關係相關獎項

Awards 獎項名稱	lssuing agency 頒發機構
2019 Happy Company	Promoting Happiness Index Foundation and Hong Kong
	Productivity Council
開心工作間2019	香港快樂指數基金及香港生產力促進局

9.2 Society contribution awards

9.2 社會貢獻相關獎項

Awards 獎項名稱	lssuing agency 頒發機構
Caring Certificate of "Industry Cares" 2018 「工業獻愛心」2018愛心關懷獎	Federation of Hong Kong Industries 香港工業總會
Caring Company 2019 商界展關懷2019	The Hong Kong Council of Social Service 香港社會服務聯會
Social Capital Builder (SCB) Awards 2018-2020	Community Investment & Inclusion Fund, Labour and Welfare Bureau
社會資本動力獎2018-2020	勞工及福利局社區投資共用基金
The 9th Hong Kong Outstanding Corporate Citizenship Awards – Corporate Citizenship Logo (Enterprise Category)	Hong Kong Productivity Council
第九屆香港傑出企業公民獎-企業組別嘉許標誌	香港生產力促進局
Partner Employer Award 2018/19	The Hong Kong General Chamber of Small and Medium Business
友商有良嘉許計劃2018/19	香港中小型企業總商會







Independent Auditor's Report

獨立核數師報告



羅兵咸永道

TO THE SHAREHOLDERS OF FUJIKON INDUSTRIAL HOLDINGS LIMITED (incorporated in Bermuda with limited liability)

Opinion

What we have audited

The consolidated financial statements of Fujikon Industrial Holdings Limited (the "Company") and its subsidiaries (the "Group") set out on pages 77 to 158, which comprise:

- the consolidated statement of financial position as at 31 March 2019;
- the consolidated statement of comprehensive income for the year then ended;
- the consolidated statement of changes in equity for the year then ended;
- the consolidated statement of cash flows for the year then ended; and
- the notes to the consolidated financial statements, which include a summary of significant accounting policies.

Our opinion

In our opinion, the consolidated financial statements give a true and fair view of the consolidated financial position of the Group as at 31 March 2019, and of its consolidated financial performance and its consolidated cash flows for the year then ended in accordance with Hong Kong Financial Reporting Standards ("HKFRSs") issued by the Hong Kong Institute of Certified Public Accountants ("HKICPA") and have been properly prepared in compliance with the disclosure requirements of the Hong Kong Companies Ordinance.

致富士高實業控股有限公司股東(於百慕達註冊成立的有限公司)

意見

我們已審計的內容

富士高實業控股有限公司(以下簡稱「貴公司」)及其 附屬公司(以下統稱「貴集團」)列載於第77至158頁的 綜合財務報表,包括:

- 於2019年3月31日的綜合財務狀況表;
- 截至該日止年度的綜合全面收益表;
- 截至該日止年度的綜合權益變動表;
- 截至該日止年度的綜合現金流量表;及
- 綜合財務報表附註,包括主要會計政策概要。

我們的意見

我們認為,該等綜合財務報表已根據香港會計師公會頒布的《香港財務報告準則》真實而中肯地反映了貴集團於2019年3月31日的綜合財務狀況及其截至該日止年度的綜合財務表現及綜合現金流量,並已遵照香港《公司條例》的披露規定妥為擬備。

PricewaterhouseCoopers

22/F, Prince's Building, Central, Hong Kong
T: +852 2289 8888, F: +852 2810 9888

www.pwchk.com

羅兵咸永道會計師事務所香港中環太子大廈22樓

電話: +852 2289 8888, 傳真: +852 2810 9888

www.pwchk.com

Basis for Opinion

We conducted our audit in accordance with Hong Kong Standards on Auditing ("HKSAs") issued by the HKICPA. Our responsibilities under those standards are further described in the Auditor's Responsibilities for the Audit of the Consolidated Financial Statements section of our report.

We believe that the audit evidence we have obtained is sufficient and appropriate to provide a basis for our opinion.

Independence

We are independent of the Group in accordance with the HKICPA's Code of Ethics for Professional Accountants ("the Code"), and we have fulfilled our other ethical responsibilities in accordance with the Code.

Key Audit Matters

Key audit matters are those matters that, in our professional judgment, were of most significance in our audit of the consolidated financial statements of the current period. These matters were addressed in the context of our audit of the consolidated financial statements as a whole, and in forming our opinion thereon, and we do not provide a separate opinion on these matters.

Key audit matters identified in our audit are summarised as follows:

- Net realisable value of inventories
- Impairment of trade receivables

意見的基礎

我們已根據香港會計師公會頒布的《香港審計準則》 進行審計。我們在該等準則下承擔的責任已在本報 告「核數師就審計綜合財務報表承擔的責任」部分中 作進一步闡述。

我們相信,我們所獲得的審計憑證能充足及適當地 為我們的審計意見提供基礎。

獨立性

根據香港會計師公會頒布的《專業會計師道德守則》 (以下簡稱「守則」),我們獨立於貴集團,並已履行 守則中的其他專業道德責任。

關鍵審計事項

關鍵審計事項是根據我們的專業判斷,認為對本期 綜合財務報表的審計最為重要的事項。這些事項是 在我們審計整體綜合財務報表及出具意見時進行處 理的。我們不會對這些事項提供單獨的意見。

我們在審計中識別的關鍵審計事項概述如下:

- 存貨的可變現淨值
- 應收貨款減值

Key Audit Matters (Continued)

Key Audit Matter

關鍵審計事項

Net realisable value of inventories

Refer to Notes 4 and 12 to the consolidated financial statements.

As at 31 March 2019, inventories of the Group amounted to approximately HK\$313.9 million. As described in the accounting policies in Note 2.13 to the consolidated financial statements, inventories are carried at the lower of cost and net realisable value.

Management applied judgment in determining the appropriate provision for obsolete inventories and inventories with net realisable value below cost. Net realisable value is determined based upon a detailed analysis of inventories aging, with reference to the current marketability and latest selling prices of the relevant inventories and the current market conditions existing at the end of the year. For the year ended 31 March 2019, provision for inventories recognised as expense amounted to approximately HK\$6.1 million.

We focused on this area due to the size of the balances and the judgement and estimates involved by management in determining the net realisable value of the inventories.

存貨的可變現淨值

請參閱綜合財务報表附註4及12。

於2019年3月31日,貴集團的存貨總值約為313.9百萬港元。如綜合財務報表附註2.13中的會計政策所述,存貨以成本與可變現淨值兩者的較低者列賬。

管理層運用判斷以為過時存貨以及可變現淨值低於成本的存貨釐定適當撥備。可變現淨值是根據對庫齡的詳細分析而釐定,並參考了相關存貨當前的可銷售性和近期售價以及年終的市場狀況。截至2019年3月31日止年度,確認為費用的存貨撥備約為6.1百萬港元。

我們關注此範疇是基於有關結餘的規模,以及管理 層在釐定存貨的可變現淨值時涉及的判斷及估計。

關鍵審計事項(續)

How our audit addressed the Key Audit Matter

我們的審計如何處理關鍵審計事項

Our procedures in relation to management's assessment of net realisable value of inventories included:

- We understood and evaluated the key controls by which management performed in relation to periodic review on provision for inventories, and validated their effectiveness on a sample basis.
- We tested, on a sample basis, the accuracy of inventories aging used by management to estimate the appropriate provision for slow moving and obsolete inventories.
- We performed analyses on inventories movement data to identify inventories with indication of slow moving or obsolescence.
- We reviewed the utilisation of raw materials by production, and completion of work-in-progress, subsequent to year end, on a sample basis, to assess the appropriateness of the associated provision made, if any.
- We compared the carrying amounts of finished goods, on a sample basis, to their net realisable values through a detailed review of sales subsequent to the year end to check for completeness of the associated provision. Where there are no subsequent sales of the respective finished goods after the year end, we challenged management as to the realisable values of the finished goods, corroborating explanations with the aging, sales orders, historical margins and marketability of the respective finished goods, as appropriate.

Based on the procedures performed, we found the assumptions of management in relation to assessment of net realisable value of inventories to be supportable by available evidence.

我們對管理層評估存貨可變現淨值所執行的審核程序包括:

- 我們了解及評估管理層定期檢查存貨撥備水平時所實施的關鍵監控, 並抽樣驗證了關鍵監控的有效性。
- 以抽樣方式,測試管理層估計滯銷和過時存貨的適當撥備所使用的庫 齡的準確性。
- 對存貨的變動數據進行分析,以識別有滯銷或過時跡象的產品。
- 抽樣審查年末結算日後在生產中使用原材料的情況及在製品的完成情況,以評估相關撥備(如有)的適當性。
- 通過詳細審查年末結算日後的銷售情況,以抽樣方式將製成品的賬面價值與其可變現淨值進行比較,以檢查相關撥備的完整性。對於在年末結算日後未有出售的產成品,我們已向管理層就該等產成品的可變現價值提出質疑,並透過存貨年期、銷售訂單、過往毛利率及相關產成品的市場可銷售性(如適用)佐證其解釋。

根據所執行的程序,我們發現管理層就評估存貨可變現淨值採用的假設有可得的證據支持。

Key Audit Matters (Continued)

Kev Audit Matter

關鍵審計事項

Impairment of trade receivables

Refer to Notes 4 and 13 to the consolidated financial statements.

As at 31 March 2019, the Group held gross trade receivables of approximately HK\$260.6 million with provision for loss allowance of approximately HK\$2.4 million. Provision is made for lifetime expected credit losses on trade receivables.

Management applied judgement in determining the appropriate loss allowance on trade receivables. Trade receivables relating to customers with known financial difficulties or significant doubt on collection are assessed individually for provision for loss allowance. Expected credit losses are estimated by grouping the remaining trade receivables based on shared credit risk characteristics and collectively assessed for likelihood of recovery, taking into account the nature of the customers, their geographical locations and their ageing categories, and applying expected credit loss rates to the respective gross carrying amounts of the trade receivables. The expected credit loss rates are determined based on the Group's historical credit loss experience with an adjustment to reflect current and forward-looking information such as macroeconomic factors affecting the ability of the customers to settle the receivables.

We focused on this area due to the size of the balances and the judgement and estimates involved by management in determining the expected credit loss allowance of the trade receivables.

應收貨款減值

請參閱綜合財務報表附註4及13。

於2019年3月31日,貴集團的應收貨款總額約為 260.6百萬港元,而虧損撥備約為2.4百萬港元。應收 貨款的撥備是以存續期的預期虧損而作出。

管理層運用判斷以釐定應收貨款的適當虧損撥備。 有關的應收貨款,就已知財務有困難或對收款有重 大疑問的客戶會個別評估虧損撥備。預期信貸虧損 乃根據共同信貸風險特徵對剩餘應收貨款進行分組 估計,並考慮客戶的性質,其地理位置及其帳齡類 別,共同評估收回的可能性。並將預期信貸虧損率 應用於各自的應收貨款賬面總額。預期信貸虧損率 乃根據過往本集團的歷史信貸虧損的經驗而釐定, 並經調整以反映當前及前瞻性資料,例如影響客戶 償還應收貨款能力的宏觀經濟因素。

我們關注此範疇是基於有關結餘的規模,及管理層 在釐定應收貨款的預期信貸虧損時涉及的判斷及估 計。

關鍵審計事項(續)

How our audit addressed the Key Audit Matter

我們的審計如何處理關鍵審計事項

Our procedures in relation to management's assessment of provision for loss allowance on trade receivables included:

- We understood, evaluated and tested, on a sample basis, management's key control over the assessment of recoverability of trade receivable balances and the related loss allowance, including periodic review on trade receivables aging, historical loss rates and approval of provision made.
- We checked, on a sample basis, the accuracy of trade receivables aging used by management to estimate the appropriate provision for loss allowance.
- We obtained management's assessment of the expected credit loss allowance of trade receivables and assessed the reasonableness of the expected loss rates. We corroborated and validated management's assessment based on the historical settlement pattern and correspondence with the customers.
- We assessed management's assessment of current market condition and forward-looking information such as macroeconomic factors by comparing the data used by management against publicly available information.
- We checked the mathematical accuracy of management's calculation for loss allowance of trade receivables.

Based on the procedures performed, we found the judgement and estimates made by management in relation to assessment of loss allowance on trade receivables to be supportable by available evidence.

我們對管理層評估應收貨款的虧損撥備所執行的審核程序包括:

- 我們以抽樣方式,理解、評估及測試,管理層對應收貨款項結餘可收 回性評估及相關虧損撥備的主要監控,包括定期檢討應收貨款賬齡, 歷史損虧率及已作撥備的批准。
- 我們以抽樣方式,檢查管理層使用應收貨款賬齡以估計適當虧損撥備 的準確性。
- 我們取得管理層對應收貨款預期信貸虧損撥備的評估,並評估預期損 失率的合理性。我們佐證和驗證了管理層的評估,乃根據歷史償付模 式與及和客戶的通信。
- 我們比較管理層使用的數據與公開資料,來評估管理層對當前市場狀 况的評估和宏觀經濟因素等前瞻性信息。
- 我們檢查了管理層計算應收貨款虧損撥備的準確性。

根據所執行的程序,我們發現管理層就評估應收貨款減值撥備採用的判斷 及估計有可得的證據支持。

Other Information

The directors of the Company are responsible for the other information. The other information comprises all of the information included in the annual report other than the consolidated financial statements and our auditor's report thereon.

Our opinion on the consolidated financial statements does not cover the other information and we do not express any form of assurance conclusion thereon.

In connection with our audit of the consolidated financial statements, our responsibility is to read the other information and, in doing so, consider whether the other information is materially inconsistent with the consolidated financial statements or our knowledge obtained in the audit or otherwise appears be materially misstated.

If, based on the work we have performed, we conclude that there is a material misstatement of this other information, we are required to report that fact. We have nothing to report in this regard.

Responsibilities of Directors and Audit Committee for the Consolidated Financial Statements

The directors of the Company are responsible for the preparation of the consolidated financial statements that give a true and fair view in accordance with HKFRSs issued by the HKICPA and the disclosure requirements of the Hong Kong Companies Ordinance, and for such internal control as the directors determine is necessary to enable the preparation of consolidated financial statements that are free from material misstatement, whether due to fraud or error.

In preparing the consolidated financial statements, the directors are responsible for assessing the Group's ability to continue as a going concern, disclosing, as applicable, matters related to going concern and using the going concern basis of accounting unless the directors either intend to liquidate the Group or to cease operations, or have no realistic alternative but to do so.

The Audit Committee is responsible for overseeing the Group's financial reporting process.

Auditor's Responsibilities for the Audit of the Consolidated Financial Statements

Our objectives are to obtain reasonable assurance about whether the consolidated financial statements as a whole are free from material misstatement, whether due to fraud or error, and to issue an auditor's report that includes our opinion. We report our opinion solely to you, as a body, in accordance with Section 90 of the Companies Act 1981 of Bermuda and for no other purpose. We do not assume responsibility towards or accept liability to any other person for the contents of this report. Reasonable assurance is a high level of assurance, but is not a guarantee that an audit conducted in accordance with HKSAs will always detect a material misstatement when it exists. Misstatements can arise from fraud or error and are considered material if, individually or in the aggregate, they could reasonably be expected to influence the economic decisions of users taken on the basis of these consolidated financial statements.

其他信息

貴公司董事須對其他信息負責。其他信息包括年報 內的所有信息,但不包括綜合財務報表及我們的核 數師報告。

我們對綜合財務報表的意見並不涵蓋其他信息,我們亦不對該等其他信息發表任何形式的鑒證結論。

結合我們對綜合財務報表的審計,我們的責任是閱 讀其他信息,在此過程中,考慮其他信息是否與綜 合財務報表或我們在審計過程中所了解的情況存在 重大抵觸或者似乎存在重大錯誤陳述的情況。

基於我們已執行的工作,如果我們認為其他信息存在重大錯誤陳述,我們需要報告該事實。在這方面,我們沒有任何報告。

董事及審核委員會就綜合財務報表須承 擔的責任

貴公司董事須負責根據香港會計師公會頒佈的《香港財務報告準則》及香港《公司條例》的披露規定擬備真實而中肯的綜合財務報表,並對其認為為使綜合財務報表的擬備不存在由於欺詐或錯誤而導致的重大錯誤陳述所需的內部控制負責。

在擬備綜合財務報表時,董事負責評估貴集團持續經營的能力,並在適用情況下披露與持續經營有關的事項,以及使用持續經營為會計基礎,除非董事有意將貴集團清盤或停止經營,或別無其他實際的代替方案。

審核委員會須負責監督貴集團的財務報告過程。

核數師就審計綜合財務報表承擔的責任

我們的目標,是對綜合財務報表整體是否不存在由於欺詐或錯誤而導致的重大錯誤陳述取得合理保證,並出具包括我們意見的核數師報告。我們僅按照百慕達1981年《公司法》第90條向閣下(作為整體)報告我們的意見,除此之外本報告別無其他目的。我們不會就本報告的內容向任何其他人士負上不會說任何責任。合理保證是高水平的保證,但不能保證按照《香港審計準則》進行的審計,在某一重大錯誤陳述存在時總能發現。錯誤陳述可以由欺詐或錯誤引起,如果合理預期它們單獨或匯總起來可能影響綜合財務報表使用者依賴綜合財務報表所作出的經濟決定,則有關的錯誤陳述可被視作重大。

Auditor's Responsibilities for the Audit of the Consolidated Financial Statements (Continued)

As part of an audit in accordance with HKSAs, we exercise professional judgment and maintain professional scepticism throughout the audit. We also:

- Identify and assess the risks of material misstatement of the consolidated financial statements, whether due to fraud or error, design and perform audit procedures responsive to those risks, and obtain audit evidence that is sufficient and appropriate to provide a basis for our opinion. The risk of not detecting a material misstatement resulting from fraud is higher than for one resulting from error, as fraud may involve collusion, forgery, intentional omissions, misrepresentations, or the override of internal control.
- Obtain an understanding of internal control relevant to the audit in order to design audit procedures that are appropriate in the circumstances, but not for the purpose of expressing an opinion on the effectiveness of the Group's internal control.
- Evaluate the appropriateness of accounting policies used and the reasonableness of accounting estimates and related disclosures made by the directors.
- Conclude on the appropriateness of the directors' use of the going concern basis of accounting and, based on the audit evidence obtained, whether a material uncertainty exists related to events or conditions that may cast significant doubt on the Group's ability to continue as a going concern. If we conclude that a material uncertainty exists, we are required to draw attention in our auditor's report to the related disclosures in the consolidated financial statements or, if such disclosures are inadequate, to modify our opinion. Our conclusions are based on the audit evidence obtained up to the date of our auditor's report. However, future events or conditions may cause the Group to cease to continue as a going concern.
- Evaluate the overall presentation, structure and content of the consolidated financial statements, including the disclosures, and whether the consolidated financial statements represent the underlying transactions and events in a manner that achieves fair presentation.
- Obtain sufficient appropriate audit evidence regarding the financial information of the entities or business activities within the Group to express an opinion on the consolidated financial statements. We are responsible for the direction, supervision and performance of the group audit. We remain solely responsible for our audit opinion.

核數師就審計綜合財務報表承擔的責任

在根據《香港審計準則》進行審計的過程中,我們運用了專業判斷,保持了專業懷疑態度。我們亦:

- 識別和評估由於欺詐或錯誤而導致綜合財務報表存在重大錯誤陳述的風險,設計及執行審計程序以應對這些風險,以及獲取充足和適當的審計憑證,作為我們意見的基礎。由於欺詐可能涉及串謀、偽造、蓄意遺漏、虛假陳述,或凌駕於內部控制之上,因此未能發現因欺詐而導致的重大錯誤陳述的風險高於未能發現因錯誤而導致的重大錯誤陳述的風險。
- 了解與審計相關的內部控制,以設計適當的審 計程序,但目的並非對貴集團內部控制的有效 性發表意見。
- 評價董事所採用會計政策的恰當性及作出會計估計和相關披露的合理性。
- 對董事採用持續經營會計基礎的恰當性作出結 論。根據所獲取的審計憑證,確定是否存在與 事項或情況有關的重大不確定性,從而可能導 致對貴集團的持續經營能力產生重大疑慮。如 果我們認為存在重大不確定性,則有必要在核 數師報告中提請使用者注意綜合財務報表中的 相關披露。假若有關的披露不足,則我們應當 發表非無保留意見。我們的結論是基於核數師 報告日止所取得的審計憑證。然而,未來事項 或情況可能導致貴集團不能持續經營。
- 評價綜合財務報表的整體列報方式、結構和內容,包括披露,以及綜合財務報表是否中肯反映交易和事項。
- 就貴集團內實體或業務活動的財務信息獲取充足、適當的審計憑證,以便對綜合財務報表發表意見。我們負責貴集團審計的方向、監督和執行。我們為審計意見承擔全部責任。

Auditor's Responsibilities for the Audit of the Consolidated Financial Statements (Continued)

We communicate with the audit committee regarding, among other matters, the planned scope and timing of the audit and significant audit findings, including any significant deficiencies in internal control that we identify during our audit.

We also provide the audit committee with a statement that we have complied with relevant ethical requirements regarding independence, and to communicate with them all relationships and other matters that may reasonably be thought to bear on our independence, and where applicable, related safeguards.

From the matters communicated with the audit committee, we determine those matters that were of most significance in the audit of the consolidated financial statements of the current period and are therefore the key audit matters. We describe these matters in our auditor's report unless law or regulation precludes public disclosure about the matter or when, in extremely rare circumstances, we determine that a matter should not be communicated in our report because the adverse consequences of doing so would reasonably be expected to outweigh the public interest benefits of such communication.

The engagement partner on the audit resulting in this independent auditor's report is Mak Tze Leung, William.

核數師就審計綜合財務報表承擔的責任

除其他事項外,我們與審核委員會溝通了計劃的審計範圍、時間安排、重大審計發現等,包括我們在審計中識別出內部控制的任何重大缺陷。

我們還向審核委員會提交聲明,說明我們已符合有 關獨立性的相關專業道德要求,並與他們溝通有可 能合理地被認為會影響我們獨立性的所有關係和其 他事項,以及在適用的情況下,相關的防範措施。

從與審核委員會溝通的事項中,我們確定哪些事項 對本期綜合財務報表的審計最為重要,因而構成關 鍵審計事項。我們在核數師報告中描述這些事項, 除非法律法規不允許公開披露這些事項,或在極端 罕見的情況下,如果合理預期在我們報告中溝通某 事項造成的負面後果超過產生的公眾利益,我們決 定不應在報告中溝通該事項。

出具本獨立核數師報告的審計項目合夥人是麥子良。

PricewaterhouseCoopers *Certified Public Accountants*

Hong Kong, 19 June 2019

羅兵咸永道會計師事務所 執業會計師

香港,2019年6月19日

Consolidated Statement of Financial Position

綜合財務狀況表

As at 31 March 2019 於2019年3月31日

		Note 附註	2019 HK\$'000	2018 HK\$'000
Non-current assets Property, plant and equipment Investment property Land use rights Non-current deposits and other assets Available-for-sale financial assets Financial assets at fair value through other	非流動資產 物業、廠房及設備 投資物業 土地使用權 非流動售財務資產 可供出售財務資產 按公平值計入其他全面	6 7 8 9	142,442 1,400 3,879 4,812	137,898 1,200 4,316 2,758 3,928
comprehensive income Deferred income tax assets	收益的財務資產 遞延所得税資產	10 17	3,979 6,644	_ 5,836
Total non-current assets	非流動資產總值		163,156	155,936
Current assets Inventories Trade receivables Other receivables Financial assets at fair value through profit or loss Current income tax recoverable Cash and cash equivalents	流動資產 育貨 下後 下後 下後 下後 下後 下後 大 大 大 大 大 大 大 大 大 大 大 大 大	12 13 13 14	313,876 258,226 39,149 2,109 1,003 263,137	237,111 228,332 30,005 2,145 61 408,633
Total current assets	元並及現立寺順初 一 流動資產總值	13	877,500	906,287
Current liabilities Trade payables Contract liabilities, accruals and other payables Current income tax liabilities	流動負債 應付貨款 合約負債、應計費用及 其他應付款項 當期所得税負債	16 16	173,121 125,690 4,805	205,668 100,078 10,044
Total current liabilities	流動負債總值		303,616	315,790
Net current assets	流動資產淨值		573,884	590,497
Total assets less current liabilities	總資產減流動負債		737,040	746,433
Non-current liabilities Deferred income tax liabilities	非流動負債 遞延所得税負債	17	2,184	1,491
Net assets	資產淨值		734,856	744,942
Equity Capital and reserves attributable to the Company's equity holders	權益 歸屬本公司股權持有人 之股本及儲備	4.0	42.504	42.407
Share capital Other reserves Retained earnings — Proposed dividends — Others	股本 其他儲備 保留溢利 一建議股息 一其他	18 20 26	42,584 171,771 21,292 437,446	42,107 191,739 21,053 435,221
Non-controlling interests	非控制性權益		673,093 61,763	690,120 54,822
Total equity	權益合計		734,856	744,942

The financial statements on pages 77 to 158 were approved by the Board of Directors on 19 June 2019 and were signed on its behalf.

載於第77至158頁之財務報表已於2019年6月19日獲 董事會批准並經由以下董事代表簽署。

YEUNG CHI HUNG, JOHNNY

楊志雄 Chairman 主席 YUEN YEE SAI, SIMON 源而細 Joint Deputy Chairman 聯席副主席

The notes on pages 81 to 158 are an integral part of these consolidated financial statements. 第81至158頁之附註乃此等綜合財務報表之部份。

Consolidated Statement of Comprehensive Income

綜合全面收益表

For the year ended 31 March 2019 截至2019年3月31日止年度

		Note 附註	2019 HK\$'000	2018 HK\$'000
Revenue Cost of sales	收入 銷售成本	21	1,411,795 (1,154,092)	1,226,121 (978,377)
Gross profit Other gains/(losses) — net Distribution and selling expenses General and administrative expenses (Provision)/reversal of provision for impairment of trade receivables	毛利 其他收益/(虧損)-淨額 分銷及銷售支出 一般及行政支出 應收貨款減值 (撥備)/回撥	22	257,703 8,046 (14,293) (166,569)	247,744 (15,973) (12,903) (154,662) 2,105
Operating profit Finance income – net	經營溢利 融資收入-淨額	23	84,016 4,572	66,311 3,278
Profit before income tax Income tax expenses	除所得税前溢利 所得税支出	25	88,588 (19,620)	69,589 (15,310)
Profit for the year	年內溢利		68,968	54,279
Other comprehensive income: Items that have been reclassified or may be subsequently reclassified to profit or loss: — Currency translation differences — Fair value gains on financial assets	其他全面收益: <i>已重新分類或期後可被重 新分類至損益之項目:</i> 一匯兑差額 一按公平值計入其他		(26,683)	43,244
at fair value through other comprehensive income	全面收益的財務 資產之公平值收益	10	51	-
 Fair value losses on available-for-sale financia assets Release of investment reserve upon disposal of available-for-sale 	公平值虧損 一出售可供出售財務 資產時所解除之	9	-	(25)
Other comprehensive income for the year,	投資儲備	20	-	20
net of tax Total comprehensive income for the year	税項 		(26,632)	43,239 97,518
Profit attributable to: Equity holders of the Company Non-controlling interests	溢利歸屬: 本公司股權持有人 非控制性權益		40,490 28,478	30,518 23,761
	71]工业]工厂产业		68,968	54,279
Total comprehensive income attributable to: Equity holders of the Company Non-controlling interests	全面收益總額歸屬: 本公司股權持有人 非控制性權益		15,795 26,541	70,701 26,817
			42,336	97,518
Earnings per share for profit attributable to the equity holders of the Company for the year: — Basic (HK cents per share) — Diluted (HK cents per share)	年內歸屬本公司股權持有人 之溢利的每股盈利: -基本(每股港仙) -攤薄(每股港仙)	27 27	9.6 9.5	7.3 7.2

The notes on pages 81 to 158 are an integral part of these consolidated financial statements. 第81至158頁之附註乃此等綜合財務報表之部份。

Consolidated Statement of Changes in Equity

綜合權益變動表

For the year ended 31 March 2019 截至2019年3月31日止年度

Attributable to equity holders of the Company 歸屬於本公司股權持有人

			蹄屬於平公可放権持有人		守有人	_	
		Note	Share capital	Other	earnings	Non- controlling interests 非控制性	Total equity
		附註	股本 HK\$'000	其他儲備 HK\$'000	保留溢利 HK\$'000	權益 HK\$'000	權益總計 HK\$'000
At 1 April 2017	於2017年4月1日		42,026	156,810	465,940	47,605	712,381
Profit for the year	年內溢利		_	_	30,518	23,761	54,279
Other comprehensive income:	其他全面收益:						
 Currency translation differences 	一匯兑差額	20	_	40,188	-	3,056	43,244
 Fair value losses on available-for-sale financial 	- 可供出售財務資產之公						
assets	平值虧損	20	-	(25)	-	-	(25)
 Release of investment reserve upon disposal of 	一出售可供出售財務資產						
available-for-sale financial assets	時所解除之投資儲備	20		20			20
Total comprehensive income for the year	截至2018年3月31日止年度						
ended 31 March 2018	全面收益總額		_	40,183	30,518	26,817	97,518
Transactions with owners in their capacity as owners:	與所有者以其所有者身份進 行的交易:						
Employee share option scheme:	僱員購股權計劃:						
- Lapse of share options	一購股權失效	20	_	(6,457)	6,457	_	_
 Proceeds from shares issued upon exercise 	- 行使購股權而發行股份						
of share options	之所得款項	20	81	804	-	-	885
Appropriation of statutory reserve	轉撥至法定儲備	20	_	399	(399)	-	-
Dividends paid	已付股息		-	_	(46,242)	(19,600)	(65,842)
At 31 March 2018	於2018年3月31日		42,107	191,739	456,274	54,822	744,942
Profit for the year	年內溢利		_		40,490	28,478	68,968
Other comprehensive income:	其他全面收益:				40,430	20,470	00,500
- Currency translation differences	一匯兑差額	20	_	(24,746)	_	(1,937)	(26,683)
Fair value gains on financial assets	-按公平值計入其他全面	20		(2 1/7 10/		(1,557)	(20,000)
at fair value through other	收益的財務資產之公						
comprehensive income	平值收益	20	-	51	-	-	51
Total comprehensive income for the year	# 云 2010 年 2 日 21 日 ↓ 上 年 府						
Total comprehensive income for the year ended 31 March 2019	截至2019年3月31日止年度 全面收益總額		-	(24,695)	40,490	26,541	42,336
T	60 CT + 17 M + CT + 17 4 M M +						
Transactions with owners in their capacity as owners:	與所有者以其所有者身份進 行的交易:						
Employee share option scheme:	僱員購股權計劃:						
 Lapse of share options 	一購股權失效	20	-	(45)	45	-	-
 Proceeds from shares issued upon exercise 	- 行使購股權而發行股份						
of share options	之所得款項	20	477	4,772	-	-	5,249
Dividends paid	已付股息		-	-	(38,071)	(19,600)	(57,671)
At 31 March 2019	於2019年3月31日		42,584	171,771	458,738	61,763	734,856
	3,-0.0 0/301		,	,	,		,

The notes on pages 81 to 158 are an integral part of these consolidated financial statements. 第81至158頁之附註乃此等綜合財務報表之部份。

Consolidated Statement of Cash Flows

綜合現金流量表

For the year ended 31 March 2019 截至2019年3月31日止年度

		Note	2019	2018
		Note 附註	HK\$'000	HK\$'000
		LITHT	111000	111(\$ 000
Cash flows from operating activities	經營活動現金流量			
Cash (used in)/generated from	經營業務(所用)/所得			
operations	之現金	30(a)	(24,538)	49,046
Interest paid	已付利息		(24)	(12)
Hong Kong profits tax paid	已付香港利得税		(16,364)	(14,516)
Hong Kong profits tax refunded	已退還香港利得税		95	360
Withholding tax on dividends paid	已付股息預扣税		-	(334)
China corporate income tax paid	已付中國企業所得税		(9,477)	(5,097)
China corporate income tax refunded	已退還中國企業所得税		-	52
No. 17 1:37 All Company	/=			
Net cash (used in)/generated from operating	經營活動(所用)/所得之		(50.200)	20.400
activities			(50,308)	29,499
Cash flows from investing activities	投資活動現金流量			
Interest received	已收利息		4,749	3,134
Purchase of property, plant and equipment	購入物業、廠房及設備		(42,120)	(24,341)
Proceeds from disposal of property,	出售物業、廠房及設備		(12/120)	(2 1/3 11)
plant and equipment	所得款項		844	397
Proceeds from disposal of available-for-sale	出售可供出售財務資產			
financial assets	所得款項		_	163
Proceeds from disposal of financial assets at fair	出售按公平值計入損益的			
value through profit or loss	財務資產所得款項		-	725
Increase in non-current deposits	非流動按金增加		(3,061)	(1,566)
Net cash used in investing activities	投資活動所用之現金淨額		(39,588)	(21,488)
Coch flows from financing activities	融資活動現金流量			
Cash flows from financing activities Issue of shares upon exercise of share options	因行使購股權而發行股份	30(b)	5,249	885
Dividends paid to non-controlling interests in a	已付附屬公司非控制性	30(b)	3,249	903
subsidiary	權益之股息	30(b)	(19,600)	(19,600)
Dividends paid to the Company's equity	已付本公司股權持有人	30(6)	(13,000)	(13,000)
holders	之股息	30(b)	(38,071)	(46,242)
Net cash used in financing activities	融資活動所用之現金淨額		(52,422)	(64,957)
Net decrease in cash and cash equivalents	現金及現金等價物減少淨額		(142,318)	(56,946)
Exchange differences on cash and cash equivalents	現金及現金等價物匯兑差額		(3,178)	9,634
Cash and cash equivalents at beginning of the year	年初現金及現金等價物		408,633	455,945
Cash and cash equivalents at end of the year	年終現金及現金等價物		262 127	400 622
cash and cash equivalents at end of the year	十於况立及况立寺隕彻		263,137	408,633

The notes on pages 81 to 158 are an integral part of these consolidated financial statements. 第81至158頁之附註乃此等綜合財務報表之部份。

Notes to the Consolidated Financial Statements

綜合財務報表附註

1 General information

Fujikon Industrial Holdings Limited (the "Company") and its subsidiaries (together the "Group") are principally engaged in the design, manufacture, marketing and trading of electro-acoustic products, accessories and other electronic products.

The Company is a limited liability company incorporated in Bermuda. The address of its registered office is Canon's Court, 22 Victoria Street, Hamilton HM 12, Bermuda.

The Company is listed on the Main Board of The Stock Exchange of Hong Kong Limited (the "Stock Exchange").

These consolidated financial statements are presented in thousands of units of Hong Kong dollars (HK\$'000), unless otherwise stated.

2 Summary of significant accounting policies

The principal accounting policies applied in the preparation of these consolidated financial statements are set out below. These policies have been consistently applied to all the years presented, unless otherwise stated.

2.1 Basis of preparation

The consolidated financial statements have been prepared in accordance with Hong Kong Financial Reporting Standards ("HKFRS") and disclosure requirements of the Hong Kong Companies Ordinance Cap. 622. The consolidated financial statements have been prepared under the historical cost convention, as modified by the revaluation of investment property, financial assets at fair value through other comprehensive income, and financial assets and financial liabilities (including derivative instruments) at fair value through profit or loss, which are carried at fair value.

The preparation of financial statements in conformity with HKFRS requires the use of certain critical accounting estimates. It also requires management to exercise its judgement in the process of applying the Group's accounting policies. The areas involving a higher degree of judgement or complexity, or areas where assumptions and estimates are significant to the consolidated financial statements, are disclosed in Note 4.

1 一般資料

富士高實業控股有限公司(「本公司」)及其附屬公司(統稱「本集團」)主要從事設計、製造、推廣及銷售電聲產品、配件及其他電子產品。

本公司為於百慕達註冊成立之有限公司。其 註冊辦事處之地址為Canon's Court, 22 Victoria Street, Hamilton HM 12, Bermuda。

本公司於香港聯合交易所有限公司(「聯交所」) 主板上市。

除另有説明外,該等綜合財務報表使用之貨幣 單位為千港元(「千港元」)。

2 主要會計政策概要

編製該等綜合財務報表所應用之主要會計政策 載述於下文。除另有説明外,此等政策在所呈 報的所有年度內貫徹應用。

2.1 編製基準

本綜合財務報表乃根據香港財務報告準則 (「香港財務報告準則」)及香港公司條例第 622章的披露規定而編製。本綜合財務報 表以歷史成本法編製,並就投資物業、按 公平值計入其他全面收益的財務資產、及 按公平值計入損益的財務資產及財務負債 (包括衍生工具)之重估而作出修訂,上述 各項均按公平值入賬。

編製符合香港財務報告準則的財務報表需要使用若干關鍵會計估算。這亦需要管理層在應用本集團的會計政策過程中行使其判斷。涉及高度的判斷或高度複雜性的範疇,或涉及對綜合財務報表屬重大假設和估算的範疇,在附註4中披露。

- 2.1 Basis of preparation (Continued)
 - (a) New and amended standards, improvement and interpretations to standards (collectively the "Amendments") adopted by the Group

The Group has applied the following Amendments for the first time for its financial year commencing on 1 April 2018:

2 主要會計政策概要(續)

2.1 編製基準(續)

(a) 本集團採納之新訂及經修訂準則、 準則之改進及詮釋(統稱「修訂本」)

> 本集團於2018年4月1日起之財政年 度首次應用以下修訂本:

HKFRSs (Amendments) 香港財務報告準則(修訂本)

HKFRS 2 (Amendments)

香港財務報告準則第2號(修訂本) HKFRS 4 (Amendments)

香港財務報告準則第4號(修訂本)

HKFRS 9 香港財務報告準則第9號

HKFRS 15 香港財務報告準則第15號

HKFRS 15 (Amendments) 香港財務報告準則第15號(修訂本)

HKAS 40 (Amendments) 香港會計準則第40號(修訂本)

HK (IFRIC) - Int 22 香港(國際財務報告詮釋委員會) - 詮釋第22號 Annual improvements to HKFRSs 2014-2016 cycle 香港財務報告準則2014年至2016年週期之年度改進

Classification and measurement of share-based payment transactions 以股份為基礎之付款交易之分類及計量

Applying HKFRS 9 Financial instruments with HKFRS 4 Insurance contracts 應用香港財務報告準則第9號金融工具一併採用香港財務報告準則 第4號保險合約

Financial instruments 金融工具

Revenue from contracts with customers 客戶合約收益

Clarifications to HKFRS 15 釐清香港財務報告準則第15號

Transfer to investment property 投資物業轉移

Foreign currency transactions and advance consideration 外幣交易及預收預付代價

The impacts of the adoption of HKFRS 9 Financial instruments ("HKFRS 9") and HKFRS 15 Revenue from contracts with customers ("HKFRS 15") and the new accounting policies are disclosed in Note 2.2 below. Reclassification of impairment losses on financial assets is also required as a result of consequential changes made to HKAS 1 Presentation of financial statements. Impairment losses on financial assets that were previously classified as administrative expenses are now presented separately in the consolidated statement of comprehensive income. The adoption of other amended standards and interpretations to standards did not have a material impact on the Group's accounting policies and did not require retrospective adjustments.

(b) 已頒佈但尚未生效之新訂及經修訂

若干新訂及經修訂準則及準則之詮

釋於本集團2019年4月1日或之後開

始之年度期間生效,惟於編製該等

綜合財務報表時未獲提早採納:

準則以及準則之詮釋

主要會計政策概要(續)

2.1 編製基準(續)

Summary of significant accounting policies (Continued)

- 2.1 Basis of preparation (Continued)
 - (b) New and amended standards and interpretations to standards that have been issued but are not effective

A number of new and amended standards and interpretations to standards are effective for the Group's annual periods beginning on or after 1 April 2019 and have not been early adopted in preparing these consolidated financial statements:

> Annual improvements to HKFRSs 2015-2017 cycle¹ 香港財務報告準則2015年至2017年週期之年度改進1

Definition of a business² 業務之定義2

Prepayment features with negative compensation¹ 具負補償之預付款項特點1

Sale or contribution of assets between an investor and its associate or joint venture4

投資者與其聯營公司或合營公司之間之資產出售或投入4

Leases1 租賃1

Insurance contract3 保險合約3

Definition of material² 重大之定義2

Plan amendments, curtailment or settlement¹ 計劃修訂、縮減或結算1

Long-term interests in associates and joint ventures1 於聯營公司及合營公司之長期權益1

Uncertainty over income tax treatments1 所得税處理之不確定性1

Revised conceptual framework for financial reporting²

經修訂之財務報告概念框架2

HKFRSs (Amendments)

香港財務報告準則(修訂本)

HKFRS 3 (Amendments)

香港財務報告準則第3號(修訂本)

HKFRS 9 (Amendments)

香港財務報告準則第9號(修訂本)

HKFRS 10 and HKAS 28 (Amendments)

香港財務報告準則第10號及香港會計 準則第28號(修訂本)

HKFRS 16

香港財務報告準則第16號

HKFRS 17

香港財務報告準則第17號

HKAS 1 and HKAS 8 (Amendments) 香港會計準則第1號及香港會計準則 第8號(修訂本)

HKAS 19 (Amendments)

香港會計準則第19號(修訂本)

HKAS 28 (Amendments) 香港會計準則第28號(修訂本)

HK (IFRIC) - Int 23 香港(國際財務報告詮釋委員會)

- 詮釋第23號

Conceptual framework for financial reporting 2018 財務報告概念框架2018

- Effective for financial years beginning on or after 1 January 2019 由2019年1月1日或之後開始之財政年度起生效
- Effective for financial years beginning on or after 1 January 2020 由2020年1月1日或之後開始之財政年度起生效
- Effective for financial years beginning on or after 1 January 2021 由2021年1月1日或之後開始之財政年度起生效
- No mandatory effective date yet determined 尚未釐定強制生效日期

2.1 Basis of preparation (Continued)

(b) New and amended standards and interpretations to standards that have been issued but are not effective (Continued)

The Group is in the process of making an assessment of the potential impact of these new and amended standards and interpretations to standards in the period of initial application. So far the Group has identified some aspects of certain HKFRS 16 Leases ("HKFRS 16") which may have a significant impact on the consolidated financial statements. Further details of the expected impacts are discussed below:

HKFRS 16, Leases

Nature of change

HKFRS 16 was issued in January 2016. It will result in almost all leases being recognised on the consolidated statement of financial position by lessees, as the distinction between operating and finance leases is removed. Under the new standard, an asset (the right to use the leased item) and a financial liability to pay rentals are recognised. The only exceptions are short-term and low-value leases.

The accounting for lessors will not significantly change.

Impact

HKFRS 16 will primarily affect the accounting for the Group's operating leases. As at the reporting date, the Group has non-cancellable operating lease commitments of approximately HK\$20.4 million (Note 31(b)) in respect of certain properties. Upon the initial adoption of the standard, the opening balances of lease liabilities and the corresponding right-of-use assets will be recognised, after taking into account the effects of discounting, as at 1 April 2019. The application of the new accounting model is expected to lead to an increase in both assets and liabilities and to impact on the timing of the expense recognition in the profit or loss over the period of the lease.

The Group has not yet fully assessed the adjustments, if any, that are necessary for example because of the change in the definition of the lease term and the different treatment of variable lease payments and of extension and termination options. It is therefore not yet possible to estimate the amount of right-of-use assets and lease liabilities that will have to be recognised on adoption of the new standard and how this may affect the Group's profit or loss and classification of cash flows going forward.

2 主要會計政策概要(續)

2.1 編製基準(續)

(b) 已頒佈但尚未生效之新訂及經修訂 準則以及準則之詮釋(續)

本集團現正評估該等新訂及經修訂 準則以及準則之詮釋於首次應用期 間預期帶來的影響。迄今本集團已 識別香港財務報告準則第16號且包賃 (「香港財務報告準則第16號」)的成 干方面可能對綜合財務報表造成至 大影響。下文載述有關預期影響之 進一步詳情:

香港財務報告準則第16號,租賃

變動性質

香港財務報告準則第16號於2016年1 月頒佈。蓋因經營租賃與融資租賃 之間的區別被移除,其將導致近乎 所有承租人的租賃均於綜合財務狀 況表中確認。根據新訂準則,資產 (使用租賃項目之權利)及支付租金 之財務負債均獲確認。唯一例外情 況為短期及低價值租賃。

對於出租人之會計處理將無重大變 動。

影響

香港財務報告準則第16號將主要影響本集團經營租賃之會計處理。於報告日期,本集團就若干物業之不可撤銷經營租賃承擔約為20,400,000港元(附註31(b))。於2019年4月1日首次採納該準則後,將確認租赁負債及相應使用權資產之期初結餘(經計及貼現影響)。應用新會計模式預期將導致資產及負債增加,並影響於租賃期間於損益確認支出的時間。

本集團尚未全面評估須作出之調整 (如有),例如,由於租期定義之改 變以及可變租賃付款與續租及為 選擇權之不同處理。因此,尚未能 估計於採納新訂準則時必須確認的 使用權資產及租賃負債金額以及其 將可能如何影響本集團之損益與未 來現金流量分類。

2.1 Basis of preparation (Continued)

(b) New and amended standards and interpretations to standards that have been issued but are not effective (Continued)

HKFRS 16, Leases (Continued)

Date of adoption by the Group

HKFRS 16 is mandatory for financial years commencing on or after 1 January 2019. The Group will apply the standard from its mandatory adoption date. The Group intends to apply the simplified transition approach and will not restate comparative amounts for the year prior to first adoption.

2.2 Change in accounting policies

This note explains the impact of the adoption of HKFRS 9 and HKFRS 15 on the Group's consolidated financial statements and also discloses the new accounting policies that have been applied from 1 April 2018, where they are different to those applied in prior years.

(a) Adoption of HKFRS 9

HKFRS 9 replaces the provisions of HKAS 39 Financial instruments: recognition and measurement ("HKAS 39") that relate to the recognition, classification and measurement of financial assets and financial liabilities, derecognition of financial instruments, impairment of financial assets and hedge accounting.

The adoption of HKFRS 9 from 1 April 2018 resulted in changes in accounting policies and adjustments to the amounts recognised in the consolidated financial statements. The new accounting policies are set out in Note 2.11 below. In accordance with the transitional provisions in HKFRS 9, comparative figures have not been restated.

(i) Classification and measurement

On 1 April 2018 (the date of initial application of HKFRS 9), the Group's management has assessed which business models apply to the financial assets held by the Group and has classified its financial instruments into the appropriate HKFRS 9 categories.

2 主要會計政策概要(續)

2.1 編製基準(續)

(b) 已頒佈但尚未生効之新訂及經修訂 準則及準則之詮釋(續)

香港財務報告準則第16號,租賃(續)

本集團採納日期

香港財務報告準則第16號於2019年1 月1日或之後開始之財政年度強制生效。本集團將自其強制生效日期起 應用該準則。本集團擬應用簡化之 過渡法,且不會重列首次採納之上 一年度比較金額。

2.2 會計政策變動

本附註解釋採納香港財務報告準則第9號 及香港財務報告準則第15號對本集團綜合 財務報表之影響,亦披露自2018年4月1日 起適用而與過往年度所應用之會計政策不 同的新會計政策。

(a) 採納香港財務報告準則第9號

香港財務報告準則第9號取代香港會計準則第39號金融工具:確認及計量(「香港會計準則第39號」)有關財務資產及財務負債之確認、分類及計量、終止確認金融工具、財務資產減值及對沖會計處理的條文。

自2018年4月1日起採納香港財務報告準則第9號引致會計政策變動及於綜合財務報表已確認之金額進行調整。新會計政策載於下文附註2.11。根據香港財務報告準則第9號之過渡條文,比較數字未予重列。

(i) 分類及計量

於2018年4月1日(首次應用香港 財務報告準則第9號之日期), 本集團管理層已評估應就本集 團所持有的財務資產採用何種 業務模式,並已將其金融工具 分類至香港財務報告準則第9號 下適當之類別。

- 2.2 Change in accounting policies (Continued)
 - (a) Adoption of HKFRS 9 (Continued)
 - (i) Classification and measurement (Continued)

The main effects from this reclassification are as follows:

2 主要會計政策概要(續)

- 2.2 會計政策變動(續)
 - (a) 採納香港財務報告準則第9號(續)

As at 1 April 2018

(i) 分類及計量(續)

此重新分類之主要影響如下:

		於2018年4月1日	
	As previously	Reclassification	
	stated	under HKFRS 9	Restated
		根據香港財務	
		報告準則	
		第9號	
	如先前呈列	重新分類	經重列
	HK\$'000	HK\$'000	HK\$'000
供			
	3,928	(3,928)	_

Available-for-sale financial assets ("AFS") Financial assets at fair value through other comprehensive income ("FVOCI") 可供出售財務資產(「可供 出售財務資產」) 按公平值計入其他全面收 益的財務資產(「按公平 值計入其他全面收益的 財務資產」)

3,928

3,928

The Group has elected to present in other comprehensive income ("OCI") changes in fair value of its debt instruments previously classified as AFS, because these investments are held for both collecting contractual cash flows and selling of these assets. As a result, assets with fair value of HK\$3,928,000 were reclassified from AFS to FVOCI and fair value gains of HK\$38,000 were reclassified from AFS reserve to FVOCI reserve within the "Investment reserve" on 1 April 2018.

Equity securities held for trading are required to be held as financial assets at fair value through profit or loss under HKFRS 9. There was no impact on the amounts recognised in relation to these assets from the adoption of HKFRS 9.

根據香港財務報告準則第9號, 持作交易的股票證券須作為按 公平值計入損益的財務資產持 有。採納香港財務報告準則第9 號並不會對該等資產已確認之 金額產生影響。

2.2 Change in accounting policies (Continued)

(a) Adoption of HKFRS 9 (Continued)

(i) Classification and measurement (Continued)

In addition, there is no impact on the Group's accounting for financial liabilities, as the new requirements only affect the accounting for financial liabilities that are designated at fair value through profit or loss ("FVPL") and the Group does not have any such liabilities which are subject to HKFRS 9.

(ii) Impairment of financial assets

The Group has three main types of financial assets that are subject to HKFRS 9's new expected credit loss model:

- Trade receivables and contract assets:
- Other financial assets carried at amortised costs (including cash and cash equivalents and other receivables); and
- Debt instruments carried at FVOCI.

The Group was required to revise its impairment methodology under HKFRS 9 for each of these classes of assets. The impact of the change in impairment methodology is as follows:

(a) Trade receivables and contract assets The Group applies HKFRS 9 simplified approach to measuring expected credit losses which uses a lifetime expected loss allowance for all trade receivables and contract assets.

To measure the expected credit losses, trade receivables and contract assets have been grouped based on shared credit risk characteristics and the days past due. The contract assets relate to unbilled sales of goods and services and have substantially the same risk characteristics as the trade receivables for the same types of contracts. The Group has therefore concluded that the expected loss rates for trade receivables are a reasonable approximation of the loss rates for the contract assets.

2 主要會計政策概要(續)

2.2 會計政策變動(續)

(a) 採納香港財務報告準則第9號(續)

(i) 分類及計量(續)

此外,由於新規定僅影響指定按公平值計入損益(「按公平值計入損益(「按公平值計入損益」)的財務負債之會計處理,而本集團並無持有任何該等受香港財務報告準則第9號規限之負債,因此,對本集團財務負債之會計處理並無影響。

(ii) 財務資產之減值

本集團有三大類財務資產受香港財務報告準則第9號的新預期 信貸虧損模式所規限:

- 應收貨款及合約資產;
- 按攤銷成本計量之其他財 務資產(包括現金及現金 等價物以及其他應收款 項):及
- 按公平值計入其他全面收益的債務工具。

本集團須就各類該等資產根據 香港財務報告準則第9號修訂其 減值方法。因減值方法變動之 影響如下:

(a) 應收貨款及合約資產 本集團採用香港財務報告 準則第9號簡化方法計量 所有應收貨款及合約資產 之預期信貸虧損,其使用 全期預期虧損作撥備。

- 2.2 Change in accounting policies (Continued)
 - (a) Adoption of HKFRS 9 (Continued)
 - (ii) Impairment of financial assets (Continued)
 - (a) Trade receivables and contract assets (Continued) The Group has assessed the expected credit loss model applied to the trade receivables and contract assets as at 1 April 2018 and the change in impairment methodologies did not have any material impact on the Group's consolidated financial statements and the opening loss allowance is not restated in this respect.

Trade receivables and contract assets are written off when there is no reasonable expectation of recovery. Indicators that there is no reasonable expectation of recovery include, amongst others, the failure of a debtor to engage in a repayment plan with the Group, and a failure make contractual payments for a period of greater than 180 days past due.

(b) Other financial assets at amortised cost

Other financial assets at amortised cost include other receivables, the expected credit loss is based on the 12-month expected credit loss. It is the portion of lifetime expected credit loss that results from default events on a financial instrument that are possible within 12 months after the reporting date. However, when there has been a significant increase in credit risk since origination, the allowance will be based on the lifetime expected credit loss. The Group has applied the expected credit loss model to other receivables as at 1 April 2018 and the change in impairment methodologies did not have any material impact on the Group's consolidated financial statements and the opening loss allowance is not restated in this respect.

While cash and cash equivalents are also subject to the impairment requirements of HKFRS 9, the identified impairment loss was immaterial.

c) Debt instruments

All of the entity's debt instruments at FVOCI are considered to have low credit risk. Instruments are considered to be low credit risk when they have a low risk of default and the issuer has a strong capacity to meet its contractual cash flow obligations in the near term.

2 主要會計政策概要(續)

- 2.2 會計政策變動(續)
 - (a) 採納香港財務報告準則第9號(續)
 - (ii) 財務資產之減值(續)
 - (a) 應收貨款及合約資產(續) 本集團已評估應用於2018 年4月1日之應收貨款及合 約資產之預期信貸虧損模 式,並評定減值方法之變 動對本集團之綜合財務資 料並無任何重大影響,故 並無就此重列期初虧損撥 備。

應收貨款及合約資產沒有在合理預期下收回時被撇銷。沒有在合理預期下收回時被撇回之指標包括(其中包括)債務人未履行本集團之還款計劃及未就逾期超過180日的賬款作出合約付款等。

(b) 按攤銷成本列賬之其他財 務資產

> 按攤銷成本列賬之其他財 務資產包括其他應收款 項,預期信貸虧損乃根據 12個月預期信貸虧損而釐 定。其為於報告日期後12 個月內可能發生之財務工 具違約事件而導致之全期 預期信貸虧損之一部分。 然而,倘信貸風險自產生 以來大幅上升,則有關撥 備將根據全期預期信貸虧 損計算。本集團已對於 2018年4月1日之其他應收 款項採用預期信貸虧損模 式,而有關減值方法變動 對本集團之綜合財務報表 並無任何重大影響,故並 無就此重列期初虧損撥 備。

> 現金及現金等價物亦須遵 守香港財務報告準則第9 號之減值規定,惟已識別 減值虧損並不重大。

c) 債務工具 實體之所有按公平值計入 其他全面收益的債務工具 被視為具低信貸風險。。 債務工具之違約風險低而 發行人擁有強大能力症 期內履行其合約現金流量 義務,則有關工具被視為 低信貸風險工具。

2.2 Change in accounting policies (Continued)

(b) Adoption of HKFRS 15

HKFRS 15 establishes a comprehensive framework for recognising revenue and some costs from contracts with customers. HKFRS 15 replaces HKAS 18 Revenue ("HKAS 18"), which covered revenue arising from sale of goods and rendering of services, and HKAS 11 Construction contracts, which specified the accounting for construction contracts. The Group has elected to use the modified retrospective approach which means that the cumulative impact of the adoption will be recognised in retained earnings at 1 April 2018. Therefore, comparative information has not been restated and continues to be reported under HKAS 18. As allowed by HKFRS 15, the Group has applied the new requirements only to contracts that were not completed before 1 April 2018.

(i) Timing of revenue recognition

Previously, revenue arising from provision of services was recognised when services are rendered, whereas revenue from sale of goods was generally recognised at a point in time when the risks and rewards of ownership of the goods had passed to the customers. Under HKFRS 15, revenue is recognised when the customer obtains control of the promised good or service in the contract. This may be at a single point in time or over time. HKFRS 15 identifies the following three situations in which control of the promised good or service is regarded as being transferred over time:

- When the customer simultaneously receives and consumes the benefits provided by the Group's performance, as the Group performs;
- When the Group's performance creates or enhances an asset that the customer controls as the asset is created or enhanced; or
- When the Group's performance does not create an asset with an alternative use to the Group and the Group has an enforceable right to payment for performance completed to date.

2 主要會計政策概要(續)

2.2 會計政策變動(續)

(b) 採納香港財務報告準則第15號

(i) 收入確認之時間

- 當本集團履約時,客戶同時接受及使用本集團履約所提供之利益;
- 當本集團履約創造或改良 一項資產時,該創造或改 良資產已由客戶所控制;
 或
- 當本集團履約並無創造對本集團而言具替代用途之資產,且本集團對迄今完成之履約付款具有可行使權利時。

2.2 Change in accounting policies (Continued)

(b) Adoption of HKFRS 15 (Continued)

(i) Timing of revenue recognition (Continued)

If the contract terms and the Group's activities do not fall into any of these 3 situations, then under HKFRS 15 the Group recognises revenue for the sale of that goods or services at a single point in time, being when control has passed. Transfer of risks and rewards of ownership is only one of the indicators that is considered in determining when the transfer of control occurs. The adoption of HKFRS 15 does not have a significant impact on the Group's financial position and results of operation for the period. There is also no material impact to the Group's retained earnings as at 1 April 2018.

(ii) Presentation of contract assets and liabilities

Under HKFRS 15, a receivable is recognised only if the Group has an unconditional right to consideration. If the Group recognises the related revenue before being unconditionally entitled to the consideration for the promised goods and services in the contract, then the entitlement to consideration is classified as a contract asset. Similarly, a contract liability, rather than a payable, is recognised when a customer pays consideration, or is contractually required to pay consideration and the amount is already due, before the Group recognises the related revenue. For a single contract with the customer, either a net contract asset or a net contract liability is presented. For multiple contracts, contract assets and contract liabilities of unrelated contracts are not presented on a net basis. The impact on the Group's financial position by the application of HKFRS 15 as compared to HKAS 18 that was previously in effect before the adoption of HKFRS 15 is as follows:

2 主要會計政策概要(續)

2.2 會計政策變動(續)

(b) 採納香港財務報告準則第15號(續)

(i) 收入確認之時間(*續)*

倘合約條款及本集團活動不屬 於任何該三種情況,則根據三種情況,則根據三種情況,則根據三種情況,則根據本 團於某一指定時間點(即控確時)就銷售貨品或服務權權 轉移時)就銷售貨品或服務權權認 與入。風險及回報權轉移權可 與人於釐定控制權轉移稱一項指標 發生時考慮的其中一項指標 發生時香港財務報告 採納本集團期內財務 對本集團期內財影響。 以2018年4月1日之保留溢利亦 無重大影響。

(ii) 合約資產及負債之呈列

根據香港財務報告準則第15 號,只有本集團擁有無條件權 利收取代價時,才會確認應收 款項。倘本集團於可無條件獲 得合約承諾貨品及服務之代價 前確認相關收入,則該代價應 分類為合約資產。同樣地,在 本集團確認相關收入前,當客 戶支付代價或按合約規定須支 付且已到期之代價時,該代價 應確認為合約負債而非應付款 項。對於與客戶的單一合約, 須呈列淨合約資產或淨合約負 債。對於多份合約,不相關之 合約的合約資產及合約負債不 能以淨額呈列。對比於香港財 務報告準則第15號採用之前生 效的香港會計準則第18號,本 集團之財務狀況由於採用香港 財務報告準則第15號而受到的 影響如下:

As at 1 April 2018 於2018年4月1日

As previously stated	Reclassification under HKFRS 15 根據香港財務 報告淮則第15號	Restated
如先前呈列 HK\$′000	重新分類 HK\$'000	經重列 HK\$'000
228,332	2,335 3,700	230,667 3,700
(100,078)	5,942	(94,136)
-	(11,977)	(11,977)
128 254		128.254
	如先前呈列 HK\$'000	under HKFRS 15 根據香港財務 報告準則第15號 重新分類 HK\$'000 228,332 2,335 - 3,700 (100,078) 5,942 - (11,977)

2.3 Consolidation

The consolidated financial statements include the financial statements of the Company and all its subsidiaries made up to 31 March.

A subsidiary is an entity (including a structured entity) over which the Group has control. The Group controls an entity when the Group is exposed to, or has rights to, variable returns from its involvement with the entity and has the ability to affect those returns through its power over the entity. Subsidiaries are consolidated from the date on which control is transferred to the Group. They are deconsolidated from the date that control ceases.

Intra-group transactions, balances and unrealised gains on transactions between group companies are eliminated. Unrealised losses are also eliminated unless the transaction provides evidence of an impairment of the transferred asset. When necessary, amounts reported by subsidiaries have been adjusted to conform with the Group's accounting policies.

(a) Business combinations

The Group applies the acquisition method to account for business combinations. The consideration transferred for the acquisition of a subsidiary is the fair values of the assets transferred, the liabilities incurred to the former owners of the acquiree and the equity interests issued by the Group. The consideration transferred includes the fair value of any asset or liability resulting from a contingent consideration arrangement. Identifiable assets acquired and liabilities and contingent liabilities assumed in a business combination are measured initially at their fair values at the acquisition date. The Group recognises any non-controlling interest in the acquiree on an acquisition-by-acquisition basis, either at fair value or at the non-controlling interest's proportionate share of the recognised amounts of acquiree's identifiable net assets. Acquisition-related costs are expensed as incurred.

If the business combination is achieved in stages, the acquisition date carrying value of the acquirer's previously held equity interest in the acquiree is re-measured to fair value at the acquisition date; any gains or losses arising from such re-measurement are recognised in profit or loss.

Where settlement of any part of cash consideration is deferred, the amounts payable in the future are discounted to their present value as at the date of exchange. The discount rate used is the entity's incremental borrowing rate, being the rate at which a similar borrowing could be obtained from an independent financier under comparable terms and conditions. Contingent consideration is classified either as equity or a financial liability. Amounts classified as a financial liability are subsequently remeasured to fair value with changes in fair value recognised in profit or loss.

2 主要會計政策概要(續)

2.3 綜合賬目

本綜合財務報表包括本公司及其所有附屬 公司截至3月31日止之財務報表。

附屬公司指本集團對其具有控制權之實體 (包括結構性實體)。當本集團因參與該實 體而承擔可變回報的風險或享有可變回報 的權利,並能夠運用其對該實體之權力影 響上述回報時,本集團即對該實體擁有控 制權。附屬公司自控制權轉移至本集團當日 起綜合入賬,並於控制權終止之日起停止 綜合入賬。

集團公司之間之交易、交易之結餘及未實 現收益予以對銷。未實現虧損亦予以對 銷,除非交易提供已轉讓資產之減值證 據。附屬公司所呈報之金額已按需要作出 調整,以確保與本集團之會計政策符合 一致。

(a) 業務合併

倘業務合併分階段達成,收購方之 前於被收購方所持有股本權益之收 購日期賬面值,於收購日期按公平 值重新計量;重新計量所產生之任 何收益或虧損於損益確認。

倘任何現金代價部分遞延結算,則 未來應付金額將折現為交換日之現 值。所用貼現率乃實體之增量借可之 率,即在可比條款及條件下,與 從獨立融資人處獲得類似借貸以利 率。或然代價被分類為權益或財務 負債之金額隨計 重新按公平值計量,公平值變動計 入損益。

2.3 Consolidation (Continued)

(a) Business combinations (Continued)

The excess of the consideration transferred, the amount of any non-controlling interest in the acquiree and the acquisition-date fair value of any previous equity interest in the acquiree over the fair value of the identifiable net assets acquired is recorded as goodwill. If the total of consideration transferred, non-controlling interest recognised and previously held interest measured is less than the fair value of the net assets of the subsidiary acquired in the case of a bargain purchase, the difference is recognised directly in the profit or loss.

(b) Changes in ownership interests in subsidiaries without change of control

Transactions with non-controlling interests that do not result in a loss of control are accounted for as equity transactions — that is, as transactions with the owners of the subsidiary in their capacity as owners. The difference between fair value of any consideration paid and the relevant share acquired of the carrying amount of net assets of the subsidiary is recorded in equity. Gains or losses on disposals to non-controlling interests are also recorded in equity.

(c) Disposal of subsidiaries

When the Group ceases to have control, any retained interest in the entity is re-measured to its fair value at the date when control is lost, with the change in carrying amount recognised in profit or loss. The fair value is the initial carrying amount for the purposes of subsequently accounting for the retained interest as an associate, joint venture or financial asset. In addition, any amounts previously recognised in other comprehensive income in respect of that entity are accounted for as if the Group had directly disposed of the related assets or liabilities. This may mean that amounts previously recognised in other comprehensive income are reclassified to profit or loss.

Investments in subsidiaries are accounted for at cost less impairment. Cost includes direct attributable costs of investment. The results of subsidiaries are accounted for by the Company on the basis of dividend received and receivable.

Impairment testing of the investments in subsidiaries is required upon receiving a dividend from these investments if the dividend exceeds the total comprehensive income of the subsidiary in the period the dividend is declared or if the carrying amount of the investment in the separate financial statements exceeds the carrying amount in the consolidated financial statements of the investee's net assets including goodwill.

2 主要會計政策概要(續)

2.3 綜合賬目(續)

(a) 業務合併(續)

(b) 不涉及控制權變更之附屬公司所有 權權益變動

與非控制性權益之交易倘未導致失去控制權則按股權交易入賬一即按與附屬公司擁有人(以擁有人身份)進行之交易入賬。任何已付代價之公平值與附屬公司資產淨值賬面值之已收購相關份額之間的差額於權益內入賬。出售非控制性權益所產生之收益或虧損亦於權益內入賬。

(c) 出售附屬公司

於附屬公司之投資按成本扣除減值入賬。 成本包含投資之直接成本。附屬公司之業 績由本公司按已收及應收股息入賬。

倘股息超過宣派股息期內附屬公司之全面 收益總額,或倘於獨立財務報表之投資賬 面值超過綜合財務報表中被投資方之資產 淨值,包括商譽之賬面值,則須於收到該 等投資之股息時就於附屬公司之投資進行 減值測試。

2.4 Segment reporting

Operating segments are reported in a manner consistent with the internal reporting provided to the chief operating decision-maker. The chief operating decision-maker, who is responsible for allocating resources and assessing performance of the operating segments, has been identified as the executive directors who collectively make strategic decisions.

2.5 Foreign currency translation

(a) Functional and presentation currency

Items included in the financial statements of each of the Group's entities are measured using the currency of the primary economic environment in which the entity operates (the "functional currency"). The consolidated financial statements are presented in Hong Kong dollars, which is the Company's functional and the Group's presentation currency.

(b) Transactions and balances

Foreign currency transactions are translated into the functional currency using the exchange rates prevailing at the dates of the transactions. Foreign exchange gains and losses resulting from the settlement of such transactions and from the translation at year-end exchange rates of monetary assets and liabilities denominated in foreign currencies are recognised in the consolidated statement of comprehensive income, except when deferred in equity as qualifying cash flow hedges or qualifying net investment hedges.

Translation differences on non-monetary financial assets and liabilities such as equities held at fair value through profit or loss are recognised in profit or loss as part of the fair value gain or loss. Translation differences on non-monetary financial assets such as equities classified as financial assets at fair value through other comprehensive income, are included in other comprehensive income.

2 主要會計政策概要(續)

2.4 分部報告

營運分部按照向主要營運決策人提供的內部報告貫徹一致的方式報告。主要營運決策人負責就營運分部分配資源及評估表現,並已確定為共同作出策略性決策之執行董事。

2.5 外幣換算

(a) 功能貨幣和呈列貨幣

本集團每個實體之財務報表所列項 目均以該實體營運所在之主要經濟 環境之貨幣(「功能貨幣」)計量。綜 合財務報表以港元呈報,港元為本 公司之功能貨幣和本集團之呈列貨 幣。

(b) 交易及結餘

外幣交易採用交易日之匯率換算為 功能貨幣。結算此等交易產生之匯 兑盈虧以及將外幣計值之貨幣資產 和負債以年終匯率換算產生之匯兑 盈虧計入綜合全面收益表,惟符合 在權益中遞延入賬的現金流對沖或 或淨投資對沖除外。

非貨幣財務資產及負債(例如按公平 值計入損益的權益)之匯兑差額均於 損益內確認為公平值收益或虧損之 一部分。非貨幣財務資產(例如分類 為按公平值計入其他全面收益的財 務資產之權益)之匯兑差額均會計入 其他全面收益內。

2.5 Foreign currency translation (Continued)

(c) Group companies

The results and financial position of all the group entities (none of which has the currency of a hyperinflationary economy) that have a functional currency different from the presentation currency are translated into the presentation currency as follows:

- assets and liabilities for each statement of financial position presented are translated at the closing rate at the date of that statement of financial position;
- (ii) income and expenses for each statement of comprehensive income presented are translated at average exchange rates (unless this average rate is not a reasonable approximation of the cumulative effect of the rates prevailing on the transaction dates, in which case income and expenses are translated at the dates of the transactions); and
- (iii) all resulting exchange differences are recognised in other comprehensive income.

Goodwill and fair value adjustments arising on the acquisition of a foreign entity are treated as assets and liabilities of the foreign entity and translated at the closing rate. Currency translation differences arising are recognised in other comprehensive income.

(d) Disposal of foreign operation and partial disposal

On the disposal of a foreign operation (that is, a disposal of the Group's entire interest in a foreign operation, or a disposal involving loss of control over a subsidiary that includes a foreign operation, a disposal involving loss of joint control over a joint venture that includes a foreign operation, or a disposal involving loss of significant influence over an associate that includes a foreign operation), all of the currency translation differences accumulated in equity in respect of that operation attributable to the owners of the Company are reclassified to consolidated statement of comprehensive income.

2 主要會計政策概要(續)

2.5 外幣換算(續)

(c) 集團公司

所有功能貨幣與呈列貨幣不同之集 團實體(當中沒有採用嚴重通貨膨脹 經濟體之貨幣)之業績及財務狀況均 按以下方法換算為呈列貨幣:

- (i) 各財務狀況表呈列之資產及負 債均以該財務狀況表結算日之 收市匯率換算;
- (ii) 各全面收益表所呈報之收入及 支出均按平均匯率換算(除非 該平均匯率並不反映於交易日 通行匯率累計影響之合理近似 值,在此情況下收入及支出乃 於交易日進行換算);及
- (iii) 所有由此產生之匯兑差額均於 其他全面收益確認。

收購境外企業時產生之商譽及公平 值調整乃作為該境外企業之資產及 負債處理,並以收市匯率換算。產 生的匯兑差額於其他全面收益確認。

(d) 出售境外業務及部分出售

2.5 Foreign currency translation (Continued)

(d) Disposal of foreign operation and partial disposal (Continued)

In the case of a partial disposal that does not result in the Group losing control over a subsidiary that includes a foreign operation, the proportionate share of accumulated currency translation differences are re-attributed to non-controlling interests and are not recognised in profit or loss. For all other partial disposals (that is, reductions in the Group's ownership interest in associates or joint ventures that do not result in the Group losing significant influence or joint control) the proportionate share of the accumulated exchange difference is reclassified to consolidated statement of comprehensive income.

2.6 Property, plant and equipment

Leasehold land classified as finance lease and all other property, plant and equipment, other than construction-in-progress, are stated at historical cost less accumulated depreciation and accumulated impairment loss. Historical cost includes expenditure that is directly attributable to the acquisition of the items.

Subsequent costs are included in the asset's carrying amount or recognised as a separate asset, as appropriate, only when it is probable that future economic benefits associated with the item will flow to the Group and the cost of the item can be measured reliably. All other repairs and maintenance are charged in the consolidated statement of comprehensive income during the financial period in which they are incurred.

Leasehold land classified as finance lease commences amortisation from the time when the land interest becomes available for its intended use. Amortisation on leasehold land classified as finance lease and depreciation on other assets is calculated using the straight-line method to allocate their cost to their residual values over their estimated useful lives, as follows:

Leasehold land classified as Shorter of remaining lease term of finance lease 30-50 years or useful life

Buildings2.5% to $8^1/_2\%$ Machinery and moulds10% to 50%Furniture and equipment20% to 30%Motor vehicles30%

The assets' residual values and useful lives are reviewed, and adjusted if appropriate, at the end of each reporting period.

2 主要會計政策概要(續)

2.5 外幣換算(續)

(d) 出售境外業務及部分出售(續)

倘部分出售不會導致本集團失去對 包含境外業務之附屬公司控制權, 該累計匯兑差額之應佔比例為重 歸屬予非控制性權益及不會於損益 確認。就所有其他部分出售(即有 團於聯營公司或合營公司之所有集 團於聯營公司或合營公司之所集集 權益有所下降,惟不會導致本 失去重大影響力或共同控制權),累 計匯兑差額之應佔比例則重新分類 至綜合全面收益表。

2.6 物業、廠房及設備

被劃分為融資租賃之租賃土地以及所有其 他物業、廠房及設備,在建工程除外, 按歷史成本減累計折舊及累計減值虧損列 賬。歷史成本包括與購買項目直接相關的 費用。

其後開支只有在與該項目有關的未來經濟 利益可能流入本集團,而該項目的成本能 可靠計量時,方計入資產的賬面值或確認 為獨立資產,如適用。所有其他維修及保 養費用於其產生的財政期間內於綜合全面 收益表扣除。

劃分為融資租賃之租賃土地自土地權益可供作其擬定用途時開始攤銷。劃分為融資租賃之租賃土地之攤銷及其他資產之折舊以直線法計算,以按其估計可使用年期將成本分配至剩餘價值,折舊率如下:

被劃分為融資租賃 30至50年之剩餘 之租賃土地 租期或可使用年期

(以較短者為準)

樓宇2.5%至81/3%機械及模具10%至50%傢俬及器材20%至30%汽車30%

資產的剩餘價值及可使用年期在各報告期 間結束時進行檢討,及在適當時調整。

2.6 Property, plant and equipment (Continued)

An asset's carrying amount is written down immediately to its recoverable amount if the asset's carrying amount is greater than its estimated recoverable amount (Note 2.10).

Gains and losses on disposals are determined by comparing the proceeds with carrying amount and are recognised within "other gains/(losses) — net", in the consolidated statement of comprehensive income.

2.7 Land use rights

Land use rights are stated at cost less accumulated amortisation and accumulated impairment losses, if any. Cost represents consideration paid for the rights to use the land on which various plants and buildings are situated for a period of 50 years. Amortisation of land use rights is calculated on a straight-line basis over the period of leases.

2.8 Construction-in-progress

Construction-in-progress represents office buildings under construction and machinery and equipment pending installation. It is stated at cost less accumulated impairment loss. Cost includes the original cost of land, construction expenditures incurred, machinery and equipment and related installation costs, and other costs attributable to the construction of the buildings and installation of machinery and equipment. No depreciation is provided in respect of construction-in-progress until the construction work is completed and ready for intended use. When the assets concerned are brought into use, the costs are transferred to property, plant and equipment and depreciated in accordance with the policy as stated above.

2.9 Investment property

Property that is held for long-term rental yields or for capital appreciation or both, and that is not occupied by the companies in the consolidated group, is classified as investment property.

Investment property comprises land held under operating leases and buildings held under finance leases.

Land held under operating leases is classified and accounted for as investment property when the rest of the definition of investment property is met. The operating lease is accounted for as if it was a finance lease.

Investment property is measured initially at its cost, including related transaction costs.

2 主要會計政策概要(續)

2.6 物業、廠房及設備(續)

若資產的賬面值高於其估計可收回金額,其賬面值即時撇減至可收回金額(附註2.10)。

出售之收益及虧損乃按銷售所得款項與其 賬面值之差額計算,並於綜合全面收益表 中之「其他收益/(虧損)一淨額」中確認。

2.7 土地使用權

土地使用權按成本減累計攤銷及累計減值 虧損(如有)列賬。成本指就多間廠房及多 幢樓宇所在之土地為期50年的使用權所支 付之代價。土地使用權之攤銷乃於租期內 以直線法計算。

2.8 在建工程

在建工程指興建中之辦公室樓宇,以及待安裝之機械及器材,以成本減累計減值虧損列賬。成本包括土地原來價值、所產生工程費用、機械及器材及有關安裝成本,以及其他與樓宇工程及機械及器材安裝開之成本。在建工程不作折舊撥備,當有關資產投入使用時,成本會轉移至物業、廠房及設備,並按上述政策予以折舊。

2.9 投資物業

持作收取長期租金收益或資本增值或兩者 兼備且並非合併集團旗下各公司所佔用之 物業歸類為投資物業。

投資物業包括以經營租賃持有之土地及以 融資租賃持有之樓宇。

以經營租賃持有之土地倘符合投資物業之 其餘定義,均歸類為投資物業及據此入 賬。有關之經營租賃則以融資租賃方式入 馬。

投資物業最初以其成本計算,包括相關交 易成本。

2.9 Investment property (Continued)

After initial recognition, investment property is carried at fair value. Fair value is based on active market prices, adjusted, if necessary, for any difference in the nature, location or condition of the specific asset. If this information is not available, the Group uses alternative valuation methods such as recent prices on less active markets or discounted cash flow projections. These valuations are reviewed annually by external valuers.

The fair value of investment property reflects, among other things, rental income from current leases and assumptions about rental income from future leases in the light of current market conditions.

Subsequent expenditure is charged to the asset's carrying amount only when it is probable that future economic benefits associated with the item will flow to the Group and the cost of the item can be measured reliably. All other repairs and maintenance costs are expensed in the consolidated statement of comprehensive income during the financial period in which they are incurred.

Changes in fair values are recognised in the consolidated statement of comprehensive income.

If an investment property becomes owner-occupied, it is reclassified as property, plant and equipment, and its fair value at the date of reclassification becomes its cost for accounting purposes.

If an item of property, plant and equipment becomes an investment property because its use has changed, any difference between the carrying amount and the fair value of this item at the date of transfer is recognised in equity as a revaluation reserve of property, plant and equipment under HKAS 16. However, if a fair value gain reverses a previous impairment loss, the gain is recognised in the consolidated statement of comprehensive income.

2.10 Impairment of non-financial assets

Assets that have an indefinite useful life or have not yet been available for use are not subject to amortisation and are tested at least annually for impairment. Assets are reviewed for impairment whenever events or changes in circumstances indicate that the carrying amount may not be recoverable. An impairment loss is recognised for the amount by which the asset's carrying amount exceeds its recoverable amount. The recoverable amount is the higher of an asset's fair value less costs to sell and value in use. For the purposes of assessing impairment, assets are grouped at the lowest levels for which there are separately identifiable cash flows (cash-generating units). Non-financial assets other than goodwill that suffered impairment are reviewed for possible reversal of the impairment at each reporting date.

年報 2018/2019

主要會計政策概要(續) 2

2.9 投資物業(續)

在首次確認後,投資物業按公平值入賬。 公平值乃以活躍市場價格為基礎,於必要 時就指定資產之性質、地點或狀況之任何 差異作出調整。若未能獲得此等資料,本 集團便採用較不活躍市場之近期價格或折 現現金流量預測等其他估值方法。該等估 值每年由外部估值師進行評審。

投資物業之公平值反映,其中包括現時租 賃之租金收入及以現時市況預計日後租賃 取得之租金收入。

其後開支只有在與該項目有關的未來經濟 利益可能流入本集團,而該項目的成本 能可靠計量時,才可計入該項資產之賬面 值。所有其他維修及保養成本於其產生之 財政期間之綜合全面收益表內列作開支。

公平值之變動計入綜合全面收益表中。

倘投資物業轉作自用,該物業將重新分類 為物業、廠房及設備,以重新分類日期之 公平值作為成本列賬。

倘物業、廠房及設備各項因用途改變而成 為投資物業,其於轉變當日之賬面值與公 平值之任何差額,將根據香港會計準則第 16號於權益內確認為物業、廠房及設備重 估儲備。然而,倘公平值收益撥回過往減 值虧損,則該項收益將於綜合全面收益表 中確認。

2.10 非財務資產之減值

無特定使用期限或尚未可供使用的資產毋 須作攤銷處理,但此等資產每年均須進 行至少一次減值評估。如有任何事件或情 況變化顯示出現賬面值無法收回時,本集 團將評估該資產的減值情況。就資產賬面 值超逾其可收回金額的數額確認為減值虧 損。可收回金額為資產公平值減出售成本 後的價值,與其使用價值之間的較高者。 為評估資產減值,資產按可獨立地區分其 現金流量(現金產生單位)的最小單位劃 分。於每個報告日期,均會對曾出現減值 之非財務資產(商譽除外)作出評估,以確 定是否可能作出減值撥回。

2.11 Financial assets

(a) Classification

From 1 April 2018, the Group classifies its financial assets in the following measurement categories:

- those to be measured subsequently at fair value (either through OCI or through profit or loss); and
- those to be measured at amortised cost.

The classification depends on the entity's business model for managing the financial assets and the contractual terms of the cash flows.

For assets measured at fair value, gains and losses will either be recorded in profit or loss or OCI. For investments in equity instruments that are not held for trading, this will depend on whether the Group has made an irrevocable election at the time of initial recognition to account for the equity investment at FVOCI.

The Group reclassifies debt investments when and only when its business model for managing those assets changes.

(b) Recognition and derecognition

Regular way purchases and sales of investments are recognised on trade-date, the date on which the Group commits to purchase or sell the asset. Financial assets are derecognised when the rights to receive cash flows from the investments have expired or have been transferred and the Group has transferred substantially all risks and rewards of ownership.

(c) Measurement

At initial recognition, the Group measures a financial asset at its fair value plus, in the case of a financial asset not at fair value through profit or loss ("FVPL"), transaction costs that are directly attributable to the acquisition of the financial asset. Transaction costs of financial assets carried at FVPL are expensed in profit or loss.

Financial assets with embedded derivatives are considered in their entirety when determining whether their cash flows are solely payment of principal and interest.

2 主要會計政策概要(續)

2.11 財務資產

(a) 分類

自2018年4月1日起,本集團將其財務資產按以下計量類別分類:

- 隨後將按公平值計量(計入其他 全面收益或計入損益);及
- 將按攤銷成本計量。

該分類取決於實體管理財務資產及 現金流量合約期之業務模式。

就按公平值計量的資產而言,其收益及虧損於損益或其他全面收益列賬。對於並非持作買賣的股本工具投資,則取決於本集團是否於初始確認時不可撤銷地選擇按公平值計入其他全面收益對權益投資列賬。

僅當管理該等資產之業務模式發生 變動時,本集團方會對債務投資進 行重新分類。

(b) 確認及終止確認

投資之定期買賣在交易日(即本集團 承諾購入或出售該資產之日)確認。 當從投資收取現金流量之權利已經 屆滿或轉讓,以及本集團已將擁有 權之絕大部分風險及回報轉讓時, 則終止確認財務資產。

(c) 計量

於初步確認時,本集團按公平值加 上收購財務資產之直接應佔交易成 本(如屬並非按公平值計入損益(「按 公平值計入損益」)的財務資產)計量 有關財務資產。按公平值計入損益 列賬的財務資產之交易成本於損益 支銷。

確定具有嵌入衍生工具之財務資產 之現金流量是否僅為本金及利息之 付款時,需從財務資產之整體進行 考慮。

2.11 Financial assets (Continued)

(c) Measurement (Continued)

(i) Debt instruments

Subsequent measurement of debt instruments depends on the Group's business model for managing the asset and the cash flow characteristics of the asset. There are three measurement categories into which the Group classifies its debt instruments:

Amortised cost:

Assets that are held for collection of contractual cash flows where those cash flows represent solely payments of principal and interest are measured at amortised cost. Interest income from these financial assets is included in finance income using the effective interest rate method. Any gain or loss arising on derecognition is recognised directly in profit or loss and presented in "other gains/ (losses) — net" together with foreign exchange gains and losses. Impairment losses are presented as separate line item in the consolidated statement of comprehensive income.

FVOCI:

Assets that are held for collection of contractual cash flows and for selling the financial assets, where the assets' cash flows represent solely payments of principal and interest, are measured at FVOCI. Movements in the carrying amount are taken through OCI, except for the recognition of impairment gains or losses, interest income and foreign exchange gains and losses which are recognised in profit or loss. When the financial asset is derecognised, the cumulative gain or loss previously recognised in OCI is reclassified from equity to profit or loss and recognised in "other gains/(losses) - net". Interest income from these financial assets is included in finance income using the effective interest rate method. Foreign exchange gains and losses are presented in "other gains/(losses) - net" and impairment expenses are presented as separate line item in the consolidated statement of comprehensive income.

2 主要會計政策概要(續)

2.11 財務資產(續)

(c) 計量(續)

(i) 債務工具

債務工具之後續計量取決於本 集團管理資產之業務模式及該 資產之現金流量特徵。本集團 將其債務工具分類為三種計量 類別:

攤銷成本:

• 按公平值計入其他全面收 益:

持作收回合約現金流量及 出售金融資產之資產,倘 該等資產現金流量僅指本 金及利息之付款,則按公 平值計入其他全面收益計 量。賬面值之變動乃計入 其他全面收益,惟於損益 確認之減值收益或虧損、 利息收入及匯兑收益及 虧損除外。當財務資產終 止確認時, 先前於其他全 面收益確認之累計收益或 虧損由權益重新分類至損 益並於「其他收益/(虧 損) - 淨額」確認。該等財 務資產之利息收入乃按實 際利率法計入財務收入。 匯兑收益及虧損於「其他 收益/(虧損)-淨額」呈 列,而減值開支於綜合全 面收益表內作為單獨項目 呈列。

2.11 Financial assets (Continued)

(c) Measurement (Continued)

Debt instruments (Continued)

FVPI ·

Assets that do not meet the criteria for amortised cost or FVOCI are measured at FVPL. A gain or loss on a debt investment that is subsequently measured at FVPL is recognised in profit or loss and presented net within "other gains/(losses) - net" in the period in which it arises.

(ii) Equity instruments

The Group subsequently measures all equity investments at fair value. Where the Group's management has elected to present fair value gains and losses on equity investments in OCI, there is no subsequent reclassification of fair value gains and losses to profit or loss following the derecognition of the investment. Dividends from such investments continue to be recognised in profit or loss as other income when the Group's right to receive payments is established.

Changes in the fair value of financial assets at FVPL are recognised in "other gains/(losses) - net" in the consolidated statement of comprehensive income as applicable. Impairment losses (and reversal of impairment losses) on equity investments measured at FVOCI are not reported separately from other changes in fair value.

(d) Impairment

From 1 April 2018, the Group assesses on a forward looking basis the expected credit losses associated with its debt instruments carried at amortised cost and FVOCI. The impairment methodology applied depends on whether there has been a significant increase in credit risk. For trade receivables and contract assets, the Group applies the simplified approach permitted by HKFRS 9, which requires expected lifetime losses to be recognised from initial recognition of the receivables, details are disclosed in Note 13.

主要會計政策概要(續)

2.11 財務資產(續)

(c) 計量(續)

(i) 債務工具(續)

按公平值計入損益: 未達攤銷成本標準或未按 公平值計入其他全面收益 的資產乃按公平值計入 損益計量。後續按公平值 計入損益的債務投資的收 益或虧損於損益確認,並 於其產生期間在「其他收 益/(虧損)-淨額」內呈 列。

(ii) 股本工具

本集團其後按公平值計量所有 股本投資。倘本集團管理層已 選擇在其他全面收益中呈列股 本投資之公平值收益或虧損, 則在終止確認有關投資後,隨 後不會把公平值收益及虧損重 新分類至損益。有關投資之股 息於本集團確立收款權利後, 繼續在損益確認為其他收入。

按公平值計入損益的財務資產 之公平值變動於綜合全面收益 表的「其他收益/(虧損)-淨 額」確認(倘適用)。按公平值計 入其他全面收益的股本投資之 減值虧損(及減值虧損之撥回) 不會與其他公平值變動分開呈 報。

(d) 減值

自2018年4月1日起,本集團按具有 前瞻性之基準,評估其按攤銷成本 及按公平值計入其他全面收益之債 務工具之相關預期信貸虧損。所應 用之減值方法取決於信貸風險是否 已大幅上升。就應收貨款及合約資 產而言,本集團應用香港財務報告 準則第9號所允許之簡化處理方法, 其規定預期全期虧損須自初步確認 應收款項起予以確認(詳情於附註13 披露)。

2.11 Financial assets (Continued)

(e) Accounting policies applied until 31 March 2018

The Group has applied HKFRS 9 retrospectively, but has elected not to restate comparative information. As a result, the comparative information provided continues to be accounted for in accordance with the Group's previous accounting policy.

Until 31 March 2018 the Group classifies its financial assets in the following categories:

- · financial assets at fair value through profit or loss;
- loans and receivables; and
- available-for-sale financial assets.

The classification determined on the purpose for which the investments were acquired. Management determined the classification of its investments at initial recognition.

(i) Subsequent measurement

The measurement at initial recognition did not change on adoption of HKFRS 9, see description above.

Subsequent to the initial recognition, loans and receivables were subsequently carried at amortised cost using the effective interest method.

AFS and financial assets at FVPL were subsequently carried at fair value. Gains or losses arising from changes in the fair value are recognised as follows:

- for 'financial assets at FVPL' in profit or loss within "other gains/(loss) – net".
- for AFS that are monetary securities denominated in a foreign currency – translation differences related to changes in the amortised cost of the security were recognised in profit or loss and other changes in the carrying amount were recognised in other comprehensive income.
- for other monetary and non-monetary securities classified as AFS – in other comprehensive income.

2 主要會計政策概要(續)

2.11 財務資產(續)

(e) 2018年3月31日前應用之會計政策

本集團已追溯應用香港財務報告準則第9號,惟選擇不予重列比較資料。因此,已提供之比較資料乃繼續按照本集團先前之會計政策入賬。

於2018年3月31日前,本集團把其財務資產分類為下列類別:

- 按公平值計入損益的財務資產;
- 貸款及應收款項;及
- 可供出售財務資產。

分類根據獲得投資之目的確定。管 理層在初始確認時確定其投資之分 類。

(i) 後續計量

初始確認之計量並無因採納香港財務報告準則第9號而改變, 見上文描述。

於初始確認後,貸款及應收款 項後續採用實際利率法按攤銷 成本計量。

可供出售財務資產及按公平值 計入損益的財務資產後續按公 平值計量。公平值變動產生的 收益或虧損確認如下:

- 對於「按公平值計入損益的財務資產」一計入損益中之「其他收益/(虧損)一淨額」。
- 對於為以外幣計量的貨幣 性證券之可供出售財務資 產一與證券之攤銷成本變 動有關之匯兑差額於損益 中確認,而賬面值之其他 變動於其他全面收益中確 認。
- 對於分類為可供出售財務 資產之其他貨幣及非貨幣 證券一計入其他全面收 益。

2.11 Financial assets (Continued)

(e) Accounting policies applied until 31 March **2018** (Continued)

Subsequent measurement (Continued)

Details on how the fair value of financial instruments is determined are disclosed in Note 3.3.

When securities classified as AFS were sold, the accumulated fair value adjustments recognised in other comprehensive income were reclassified to profit or loss as release of investment reserve upon disposal of AFS.

(ii) Impairment

The Group assessed at the end of each reporting period whether there was objective evidence that a financial asset or group of financial assets was impaired. A financial asset or a group of financial assets was impaired and impairment losses were incurred only if there was objective evidence of impairment as a result of one or more events that occurred after the initial recognition of the asset (a "loss event") and that loss event (or events) had an impact on the estimated future cash flows of the financial asset or group of financial assets that could be reliably estimated. In the case of equity investments classified as AFS, a significant or prolonged decline in the fair value of the security below its cost was considered an indicator that the assets are impaired.

Assets carried at amortised cost

For loans and receivables, the amount of the loss was measured as the difference between the asset's carrying amount and the present value of estimated future cash flows (excluding future credit losses that had not been incurred) discounted at the financial asset's original effective interest rate. The carrying amount of the asset was reduced and the amount of the loss was recognised in profit or loss. If a loan had a variable interest rate, the discount rate for measuring any impairment loss was the current effective interest rate determined under the contract. As a practical expedient, the Group could measure impairment on the basis of an instrument's fair value using an observable market price.

主要會計政策概要(續) 2

2.11 財務資產(續)

(e) 2018年3月31日前應用之會計政策 (續)

(i) 後續計量(續)

有關釐定財務工具公平值方式 之詳情乃於附註3.3內披露。

常出售分類為可供出售財務資 產之證券時,於其他全面收益 確認之累計公平值調整重新分 類至損益為出售可供出售財務 資產後投資儲備之撥回。

(ii) 減值

本集團於各報告期末評估有否 客觀證據顯示財務資產或財務 資產組合出現減值。僅當有客 觀證據顯示於初始確認資產後 曾發生一宗或多宗導致減值之 事件(「虧損事件」),而該宗或 該等虧損事件對該項或該組財 務資產之估計未來現金流量構 成能可靠地估計之影響,則該 項或該組財務資產已減值及產 生減值虧損。就分類為可供出 售財務資產之股本投資而言, 證券之公平值大幅或持續下降 至低於其成本被視作資產減值 之跡象。

按攤銷成本計量之資產

就貸款及應收款項而言,虧損 金額乃根據資產賬面值及按財 務資產原實際利率貼現而估計 未來現金流量現值(不包括仍未 產生之未來信貸虧損)兩者之 差額計量。資產賬面值予以削 減,而虧損金額則在損益中確 認。倘貸款有浮動利率,計量 任何減值虧損之折現率為按合 約釐定之當前實際利率。在實 際應用中,本集團或會利用可 觀察市場價格,按工具之公平 值計量減值。

2.11 Financial assets (Continued)

(e) Accounting policies applied until 31 March 2018 (Continued)

(ii) Impairment (Continued)

Assets carried at amortised cost (Continued)

If, in a subsequent period, the amount of the impairment loss decreased and the decrease could be related objectively to an event occurring after the impairment was recognised (such as an improvement in the debtor's credit rating), the reversal of the previously recognised impairment loss was recognised in profit or loss.

Impairment testing of trade receivables is described in Note 3.1(b).

Assets classified as available-for-sale

If there was objective evidence of impairment for AFS, the cumulative loss — measured as the difference between the acquisition cost and the current fair value, less any impairment loss on that financial asset previously recognised in profit or loss — was removed from equity and recognised in profit or loss.

Impairment losses on equity instruments that were recognised in profit or loss were not reversed through profit or loss in a subsequent period.

If the fair value of a debt instrument classified as AFS increased in a subsequent period and the increase could be objectively related to an event occurring after the impairment loss was recognised in profit or loss, the impairment loss was reversed through profit or loss.

2.12 Offsetting financial instruments

Financial assets and liabilities are offset and the net amount reported in the statement of financial position when there is a legally enforceable right to offset the recognised amounts and there is an intention to settle on a net basis or realise the asset and settle the liability simultaneously. The legally enforceable right must not be contingent on future events and must be enforceable in the normal course of business and in the event of default, insolvency or bankruptcy of the Company or the counterparty.

2 主要會計政策概要(續)

2.11 財務資產(續)

(e) 2018年3月31日前應用之會計政策 (續)

(ii) 減值(續)

按攤銷成本計量之資產(續)

倘於後續期間,減值虧損之金額減少,而該減少客觀上與確認減值後發生之事件(如債務人之信貸評級有所提升)有關,則先前已確認之減值虧損之撥回於損益內確認。

應收貨款之減值測試載於附註 3.1(b)。

分類為可供出售資產

倘可供出售財務資產有客觀減 值證據,累計虧損(按收購成本 與當前公平值兩者之間之差額 減該項財務資產先前於損益內 確認之任何減值虧損計量)乃自 權益中剔除,並於損益內確認。

於損益內確認之股本工具減值 虧損於後續期間不會於損益內 撥回。

倘後續期間分類為可供出售財 務資產之債務工具之公平值增加,而該增加客觀上與減值虧 損於損益中確認後所發生之事 件有關,則減值虧損透過損益 撥回。

2.12 抵銷金融工具

當有法定可執行權利可抵銷已確認金額,並有意圖按淨額基準結算或同時變現資產及結算負債時,財務資產與負債可互相抵銷,並把淨額於財務狀況表內列賬。法定可執行權利不得依賴未來事件而定,及在一般業務過程中以及本公司或對方出現違約、無償債能力或破產時,亦須具有約束力。

2.13 Inventories

Inventories are stated at the lower of cost and net realisable value. Cost is determined using the weighted average method. The cost of finished goods and work in progress comprises design costs, raw materials, direct labour, other direct costs and related production overheads (based on normal operating capacity). It excludes borrowing costs. Net realisable value is the estimated selling price in the ordinary course of business, less applicable variable selling expenses.

2.14 Trade and other receivables

Trade receivables are amounts due from customers for merchandise sold or services performed in the ordinary course of business. If collection of trade and other receivables is expected in one year or less (or in the normal operating cycle of the business if longer), they are classified as current assets. If not, they are presented as noncurrent assets.

Trade receivables are recognised initially at the amount of consideration that is unconditional unless they contain significant financing components, when they are recognised at fair value. The Group holds the trade receivables with the objective to collect the contractual cash flows and therefore measures them subsequently at amortised cost using the effective interest method. The Group's accounting for trade receivables and impairment policies are disclosed in Note 2.11.

2.15 Cash and cash equivalents

Cash and cash equivalents comprise cash on hand, deposits held at call with banks and short-term, highly liquid investments that are readily convertible into known amounts of cash and which are subject to an insignificant risk of changes in value, having been within three months of maturity at acquisition. Bank overdrafts that are repayable on demand and form an integral part of the Group's cash management are also included as a component of cash and cash equivalents for the purpose of the consolidated statement of cash flows.

主要會計政策概要(續)

2.13 存貨

存貨以成本值及可變現淨值兩者的較低者 列賬。成本值是以加權平均成本法計算 的。製成品及在製品的成本值包括設計費 用、原材料、直接工資、其他直接成本及 相關生產間接開支(根據正常營運能力計 算)。有關數額不包括借貸成本。可變現 淨值為於日常業務過程內的估計售價扣除 適當的浮動銷售支出計算。

2.14 應收貨款及其他應收款項

應收貨款為在日常業務過程中就所出售商 品或所提供服務而應收客戶之款項。倘應 收貨款及其他應收款項之收回預期在一年 或以內(如仍在正常經營週期中,則可較 長時間),其被分類為流動資產;否則分 類為非流動資產。

應收貨款於其按公平值確認時初步按無條 件代價金額予以確認,除非該等金額包括 重大融資部分。本集團持有應收貨款旨在 收取合約現金流量,因此隨後使用實際利 率法按攤銷成本計量。本集團應收貨款之 會計處理及減值政策於附註2.11披露。

2.15 現金及現金等價物

現金及現金等價物包括手頭現金、銀行通 知存款,以及於購入時三個月內到期並可 隨時轉換為已知金額現金且價值變動風險 不大之短期高流通量投資。就綜合現金流 量表而言,需應要求償還並屬本集團現金 管理一部分之銀行透支亦會計作現金及現 金等價物之部分。

2.16 Trade and other payables

Trade payables are obligations to pay for goods or services that have been acquired in the ordinary course of business from suppliers. Trade and other payables are classified as current liabilities if payment is due within one year or less (or in normal operating cycle of the business if longer). If not, they are presented as non-current liabilities.

Trade and other payables are recognised initially at fair value and subsequently measured at amortised cost using the effective interest method.

2.17 Borrowings and borrowing costs

Borrowings are recognised initially at fair value, net of transaction costs incurred. Borrowings are subsequently stated at amortised cost; any difference between the proceeds (net of transaction costs) and the redemption value is recognised in the consolidated statement of comprehensive income over the period of the borrowings using the effective interest method.

Borrowings are classified as current liabilities unless the Group has an unconditional right to defer settlement of the liability for at least 12 months after the end of the reporting period.

All borrowing costs are recognised in consolidated statement of comprehensive income in the period in which they are incurred.

2.18 Current and deferred income tax

The tax expense for the year comprises current and deferred tax. Tax is recognised in the income statement, except to the extent that it relates to items recognised in other comprehensive income or directly in equity. In this case the tax is also recognised in other comprehensive income or directly in equity, respectively.

(a) Current income tax

The current income tax charge is calculated on the basis of the tax laws enacted or substantively enacted at the end of the reporting period in the countries where the Company and its subsidiaries operate and generate taxable income. Management periodically evaluates positions taken in tax returns with respect to situations in which applicable tax regulation is subject to interpretation and establishes provisions where appropriate on the basis of amounts expected to be paid to the tax authorities.

2 主要會計政策概要(續)

2.16 應付貨款及其他應付款項

應付貨款為在日常業務過程中從供應商購買商品或服務而應支付之負債。倘應付貨款及其他應付款項之支付日期在一年或以內(如仍在正常經營週期中,則可較長時間),其被呈列為流動負債:否則分類為非流動負債。

應付貨款及其他應付款項初步按公平值確認,隨後使用實際利率法按攤銷成本計量。

2.17 借貸及借貸成本

借貸最初乃按公平值(扣除已產生的交易成本)確認,其後按攤銷成本列賬;如扣除交易成本之後的所得款項和贖回價值出現任何差額,則於借貸期內以實際利率法在綜合全面收益表內確認。

除非本集團有權無條件將債務還款日期遞 延至報告期間結束後至少12個月,否則借 貸被劃分為流動負債。

所有借貸成本均於其產生期間於綜合全面 收益表確認。

2.18 當期及遞延所得税

年內税項支出包括當期及遞延税項。除非 税項與於其他全面收益或直接於權益確認 之項目有關,否則税項於收益表確認。在 此情況下,税項亦分別於其他全面收益或 直接於權益確認。

(a) 當期所得税

當期所得税支出根據本公司及其附屬公司營運及產生應課税收入的國家於報告期間結束時已頒佈或實質頒佈的税務法例計算。管理層就適用税務法例詮釋所規限的情況定期評估報税表的狀況,並在適用情況下根據預期須向税務機關支付的税款設定機備。

2.18 Current and deferred income tax (Continued)

(b) Deferred income tax

Deferred income tax is provided in full, using the liability method, on temporary differences arising between the tax bases of assets and liabilities and their carrying amounts in the consolidated financial statements. However, deferred income tax is not accounted for if it arises from initial recognition of an asset or liability in a transaction other than a business combination that at the time of the transaction affects neither accounting nor taxable profit or loss. Deferred income tax is determined using tax rates (and laws) that have been enacted or substantively enacted by the end of the reporting period and are expected to apply when the related deferred income tax asset is realised or the deferred income tax liability is settled.

Deferred income tax assets are recognised to the extent that it is probable that future taxable profit will be available against which the temporary differences can be utilised.

Deferred income tax liabilities are provided on taxable temporary differences arising on investments in subsidiaries, except for deferred income tax liabilities where the timing of the reversal of the temporary difference is controlled by the Group and it is probable that the temporary difference will not reverse in the foreseeable future.

Deferred income tax assets are recognised on deductible temporary differences arising from investments in subsidiaries only to the extent that it is probable the temporary difference will reverse in the future and there is sufficient taxable profit available against which the temporary difference can be utilised.

Deferred income tax assets and liabilities are offset when there is a legally enforceable right to offset current tax assets against current tax liabilities and when the deferred income taxes assets and liabilities relate to income taxes levied by the same taxation authority on either the taxable entity or different taxable entities where there is an intention to settle the balances on a net basis.

主要會計政策概要(續)

2.18 當期及遞延所得稅(續)

(b) 遞延所得税

遞延所得税採用負債法就資產及負 債的税基與其於綜合財務報表之賬 面值之間的暫時差異作全數撥備。 然而, 倘遞延所得税因初步確認業 務合併以外交易的資產或負債而產 生,且於交易時間對會計及應課稅 溢利或虧損並無影響,則遞延所得 税不會入賬。遞延所得税採用在報 告期間結束前已頒佈或實質頒佈並 預期於相關遞延所得稅資產變現或 遞延所得税負債償還時使用之税率 (及法例)釐定。

遞延所得税資產乃就有可能用以抵 扣未來應課税溢利之暫時差異而確 認入賬。

遞延所得税負債就於附屬公司之投 資產生之應課税暫時差異而撥備, 惟倘本集團可以控制遞延所得税負 債之暫時差異之撥回時間, 而暫時 差異在可預見將來有可能不會撥回 則除外。

就於附屬公司之投資產生之可扣減 暫時差異確認遞延所得税資產,但 只限於暫時差異將於未來轉回,並 有充足應課税溢利可用於抵銷暫時 差異。

倘有可合法執行權利可將即期税項 資產抵銷即期税項負債,且倘遞延 所得税資產與負債涉及同一税務機 關就擬按淨額基準清償結餘之課 税實體或不同課税實體徵收之所得 税, 遞延所得税資產與負債可互相 抵銷。

2.19 Share capital

Ordinary shares are classified as equity.

Incremental costs directly attributable to the issue of new shares or options are shown in equity as a deduction, net of tax, from the proceeds.

2.20 Employee benefits

(a) Pension obligations

The Group operates a number of defined contribution plans in Hong Kong and China. The schemes are generally funded through payments to insurance companies or trustee-administered funds. A defined contribution plan is a pension plan under which the Group pays fixed contributions into a separate entity. The Group has no legal or constructive obligations to pay further contributions if the fund does not hold sufficient assets to pay all employees the benefits relating to employee service in the current and prior periods.

For defined contribution plans, the Group pays contributions to publicly or privately administered pension insurance plans on a mandatory, contractual or voluntary basis. The Group has no further payment obligations once the contributions have been paid. The contributions are recognised as employee benefit expense when they are due. Prepaid contributions are recognised as an asset to the extent that a cash refund or a reduction in the future payments is available.

(b) Equity-settled share-based payment transactions

The Group operates a share-based compensation plan, under which the entity receives services from employees as consideration for equity instruments (options) of the Group. The fair value of the employee services received in exchange for the grant of the options is recognised as an expense. The total amount to be expensed over the vesting period is determined by reference to the fair value of the options granted:

- including any market performance conditions (for example, an entity's share price);
- excluding the impact of any service and non-market performance vesting conditions (for example, profitability, sales growth targets and remaining an employee of the entity over a specified time period); and
- including the impact of any non-vesting conditions (for example, the requirement for employees to save).

2 主要會計政策概要(續)

2.19 股本

普通股分類為權益。

發行新股或購股權直接遞增成本乃於權益 內列作所得款項之扣減,扣除稅項。

2.20 僱員福利

(a) 退休金責任

本集團在香港及中國設有多項定額 供款計劃。該等計劃一般透過向保 險公司或託管人管理之基金付款提 供資金。定額供款計劃為本集團據 此向獨立實體作定額供款之退休 計劃。即使基金並無足夠資產以 所有僱員支付有關僱員現時及過往 期間服務之福利,本集團亦無法律 或推定責任作進一步供款。

就定額供款計劃而言,本集團向公營或私人管理退休保險計劃作出強制、合約性質或自願供款。作出供款後,本集團毋須作進一步供款承擔。該等供款會於到期支付時確認為僱員福利開支。可提供現金退還或扣減未來付款之預付供款會確認為資產。

(b) 以股權結算股份為基礎付款之交易

本集團設有一項以股份為基礎之薪酬計劃,據此,實體獲得僱員提供之服務,作為本集團權益工具(購股權)之代價。就授出購股權而獲提供之僱員服務之公平值須確認為一項支出。將於歸屬期內列作支出之總金額乃參考所授購股權之公平值釐定:

- 包括任何市場表現條件(如一家實體之股價);
- 不包括任何服務或非市場表現 歸屬條件(如盈利能力、銷售額 增長目標及僱員於特定期間內 留任實體)之影響;及
- 包括任何非歸屬條件(如規定僱 員儲蓄)之影響。

2.20 Employee benefits (Continued)

(b) Equity-settled share-based payment transactions (Continued)

At the end of each reporting period, the entity revises its estimates of the number of options that are expected to vest based on the non-marketing performance and service conditions. It recognises the impact of the revision to original estimates, if any, in the consolidated statement of comprehensive income with a corresponding adjustment to equity.

The proceeds received net of any directly attributable transaction costs are credited to share capital (nominal value) and share premium when the options are exercised.

When the options are forfeited after the vesting date or are still not exercised at the expiry date, the amount previously recognised in share options reserve will be transferred to retained earnings.

The grant by the Company of options over its equity instruments to the employees of subsidiary undertakings in the Group is treated as a capital contribution. The fair value of employee services received, measured by reference to the grant date fair value, is recognised over the vesting period as an increase to investment in subsidiary undertakings, with a corresponding credit to equity in the parent entity accounts.

(c) Profit-sharing and bonus plans

The Group recognises a liability and an expense for bonuses and profit-sharing, based on a formula that takes into consideration the profit attributable to the Company's shareholders after certain adjustments. The Group recognises a provision where contractually obliged or where there is a past practice that has created a constructive obligation.

主要會計政策概要(續)

2.20 僱員福利(續)

(b) 以股權結算股份為基礎付款之交易 (續)

於每個報告期間結束日,實體根據 非市場表現及服務條件調整對預計 將予歸屬之購股權數目所作估計, 並於綜合全面收益表確認調整原來 估計(如有)所產生的影響,並相應 調整權益。

在行使購股權時所收取的款項扣除 任何直接應計交易成本後撥入股本 (面值)及股份溢價。

倘購股權於歸屬日期後被沒收,或 於屆滿日仍未行使,則過往於購股 權儲備確認之款項將轉移至保留溢 利。

本公司向本集團旗下附屬公司之僱 員授出其權益工具之購股權被視為 注資。所獲得之僱員服務之公平值 乃參考授出日期之公平值計量,並 於歸屬期確認為增加對旗下附屬公 司之投資,並相應計入母公司實體 賬目之權益內。

(c) 利潤分享及花紅計劃

本集團根據一項公式(已計及於作 出若干調整後本公司股東之應佔溢 利)就花紅及利潤分享確認負債及支 出。當負有合約上之責任或當以往 慣例造成推定性責任時,本集團須 確認撥備。

2.21 Provisions

Provisions are recognised when: the Group has a present legal or constructive obligation as a result of past events; it is more likely than not that an outflow of resources will be required to settle the obligation; and the amount has been reliably estimated.

Where there are a number of similar obligations, the likelihood that an outflow will be required in settlement is determined by considering the class of obligations as a whole. A provision is recognised even if the likelihood of an outflow with respect to any one item included in the same class of obligations may be small.

Provisions are measured at the present value of the expenditures expected to be required to settle the obligation using a pre-tax rate that reflects current market assessments of the time value of money and the risks specific to the obligation. The increase in the provision due to passage of time is recognised as interest expense.

2.22 Revenue recognition

(a) Sales of merchandise

Sales are recognised when control of the products has transferred, being when the products are delivered to the customer, and there is no unfulfilled obligation that could affect the customer's acceptance of the products. Delivery occurs when the products have been shipped to the specified location, the risks of obsolescence and loss have been transferred to the customer, and either the customer has accepted the products in accordance with the sales contract, the acceptance provisions have lapsed, or the Group has objective evidence that all criteria for acceptance have been satisfied.

Revenue from these sales is recognised based on the price specified in the contract, net of discounts, returns and value added taxes.

A receivable is recognised when the products are delivered, as this is the point in time that the consideration is unconditional because only the passage of time is required before the payment is due. Substantially all of the Group's revenue are recognised at a point in time during the year.

Deposits collected from the customers before product delivery are recognised as contract liabilities.

(b) Interest income

Interest income is recognised on a time-proportion basis using the effective interest method.

2 主要會計政策概要(續)

2.21 撥備

當本集團因已發生的事件而產生現有的法 律或推定責任:較可能需要有資源流出以 償付責任:金額已經可靠估計,即會確認 撥備。

如有多項類似責任,會根據責任的類別整體考慮是否可能需要在償付中流出資源。即使在同一責任類別所包含任何一個項目的相關資源流出的可能性極低,仍須確認 撥備。

撥備以為履行義務所預計需要發生的支出 的現值計量,計算此等現值所使用的税前 折現率能夠反映當前市場對貨幣時間價值 及該責任特有的風險的評估。時間流逝導 致撥備金額的增加,確認為利息支出。

2.22 收入確認

(a) 貨品銷售

當產品之控制權轉移時(即將產品交 付予客戶且概無可影響客戶接納 語之未履行責任時),銷售即養 認。當產品運送到指定地點,產品 損毀及遺失之風險轉嫁予客戶 當客戶按照銷售合約接納產品 報證明所有接納標準均已達成時, 交付方告完成。

該等銷售之收益乃基於合約指定之 價格,經扣除折扣、退貨及增值稅 後確認。

應收款項於產品交付時確認,因此 刻代價已為無條件,而於付款到期 前僅需等待一段時間。於年內,本 集團所有收益基本上於某一時間點 確認。

收取自客戶之按金於產品交付前確 認為合約負債。

(b) 利息收入

利息收入乃按時間比<mark>例基準採用實</mark>際利率法確認。

2.22 Revenue recognition (Continued)

(c) Management fees income

Management fees income is recognised over time as management service is rendered.

(d) Handling income

Handling income is recognised when the Group satisfied the performance obligation in accordance with the substance of relevant agreements. Invoices are generated and revenue is recognised at that point in time.

(e) Rental income

Rental income is recognised on a straight-line basis over the period of the relevant leases.

2.23 Contract assets and contract liabilities

A contract asset is recognised when the Group recognises revenue before being unconditionally entitled to the consideration under the payment terms set out in the contract. Contract assets are assessed for expected credit losses in accordance with the policy set out in Note 3.1(b) and are reclassified to receivables when the right to the consideration has become unconditional.

A contract liability is recognised when the customer pays consideration before the Group recognises the related revenue. A contract liability would also be recognised if the Group has an unconditional right to receive consideration before the Group recognises the related revenue. In such cases, a corresponding receivable would also be recognised. For a single contract with the customer, either a net contract asset or a net contract liability is presented. For multiple contracts, contract assets and contract liabilities of unrelated contracts are not presented on a net basis.

2.24 Operating leases

Leases in which a significant portion of the risks and rewards of ownership are retained by the lessor are classified as operating leases. Payments made under operating leases (net of any incentives received from the lessor) are charged to the consolidated statement of comprehensive income on a straight-line basis over the period of the lease.

主要會計政策概要(續)

2.22 收入確認(續)

(c) 管理費收入

管理費收入於提供管理服務時隨時 間確認。

(d) 手續費收入

手續費收入於本集團已根據相關協 議之內容達成履行義務時確認。本 集團在此時間點開具發票及確認收 益。

(e) 租金收入

租金收入乃根據有關租約年期以直 線法確認。

2.23 合約資產及合約負債

本集團於根據合約所載付款條例有權無條 件收取代價前確認收益時, 合約資產獲確 認。合約資產根據附註3.1(b)所載政策就 預期信貸虧損進行評估,並於收取代價之 權利成為無條件時重新分類至應收款項。

當客戶在本集團確認相關收益前支付代價 時,合約負債獲確認。倘在本集團確認 相關收益前本集團擁有無條件收取代價之 權利,合約負債亦將獲確認。於該等情況 下,相應應收款項亦將獲確認。就與客戶 訂立之單一合約而言,將呈列合約資產淨 值或合約負債淨額。就多份合約而言,非 相關合約之合約資產及合約負債並非按淨 額基準呈列。

2.24 經營和約

由出租人承擔附於擁有權之大部份風險及 回報之租約分類為經營租約。經營租約租 金(扣除來自出租人之任何優惠)按租期以 直線法於綜合全面收益表中扣除。

2.25 Financial guarantees

Financial guarantee contracts are recognised as a financial liability at the time the guarantee is issued. The liability is initially measured at fair value and subsequently at the higher of

- the amount determined in accordance with the expected credit loss model under HKFRS 9; and
- the amount initially recognised less, where appropriate, the cumulative amount of income recognised in accordance with the principles of HKFRS 15.

The fair value of financial guarantees is determined based on the present value of the difference in cash flows between the contractual payments required under the debt instrument and the payments that would be required without the guarantee, or the estimated amount that would be payable to a third party for assuming the obligations.

Where guarantees in relation to loans or other payables of associates are provided for no compensation, the fair values are accounted for as contributions and recognised as part of the cost of the investment.

2.26 Dividend distribution

Dividend distribution to the Company's shareholders is recognised as a liability in the Group's and the Company's financial statements in the period in which the dividends are approved by the Company's shareholders or directors, as appropriate.

2.27 Government grants

Grants from the government are recognised at their fair value where there is a reasonable assurance that the grant will be received and the Group will comply with all attached conditions.

Government grants relating to costs are deferred and credited to the consolidated statement of comprehensive income over the period necessary to match them with the costs that they are intended to compensate.

Government grants relating to property, plant and equipment are deferred and credited to the consolidated statement of comprehensive income on a straight-line basis over the expected lives of the related assets.

2 主要會計政策概要(續)

2.25 財務擔保

財務擔保合約於作出擔保時確認為財務負債。該負債初始以公平值計量,隨後採用下列二者其中較高者計量:

- 根據香港財務報告準則第9號之預期 信貸虧損模式釐定之金額;及
- 初始確認之金額減(如適用)根據香港財務報告準則第15號之原則確認之累計收入金額。

財務擔保之公平值根據債務工具要求之合 約付款及在沒有擔保之情況下所要求之付 款,或承擔該責任而向第三方支付之估計 金額之間現金流量差額之現值釐定。

如有關聯營公司之貸款或其他應付款項之 擔保是以免償方式提供,則以公平值入賬 為注資並確認為投資成本的部分。

2.26 股息分派

向本公司股東分派的股息在股息獲本公司 股東或董事(如適用)批准的期間於本集團 及本公司財務報表確認為負債。

2.27 政府補貼

當能夠合理地保證政府補貼將可收取,而本集團將會符合所有附帶條件時,政府提供的補貼將按其公平值確認入賬。

有關成本的政府補貼將被遞延,並與其擬 定補償的成本配對在所需期間內於綜合全 面收益表中確認。

與物業、廠房及設備有關之政府補貼將被 遞延,並按有關資產之預計年期以直線法 在綜合全面收益表中確認。

Financial risk management

3.1 Financial risk factors

The Group's activities expose it to a variety of financial risks: market risk (including foreign exchange risk, price risk and cash flow and fair value interest rate risk), credit risk and liquidity risk. The Group's overall risk management policy focuses on the unpredictability of financial markets and seeks to minimise potential adverse effects on the Group's financial performance. The Board of Directors reviews and agrees policies for managing each of these risks and they are summarised below.

(a) Market risk

(i) Foreign exchange risk

The Group mainly operates in Hong Kong and China with transactions mainly settled in Hong Kong dollars ("HKD"), Renminbi ("RMB") and US dollars ("USD"). The Group is mainly exposed to foreign exchange risk arising from future commercial transactions, recognised assets and liabilities denominated in currencies other than the functional currency of the group entities to which they relate.

In order to mitigate the foreign currency risk, the Group has been closely monitoring its foreign currency exposure and requirements and will arrange for any foreign exchange forward contracts if necessary. There was no outstanding foreign exchange forward contract as at 31 March 2019 and 2018.

At 31 March 2019, if HKD/USD had weakened/ strengthened by 2% (2018: 2%) against RMB with all other variables held constant, post-tax profit for the year would have been approximately HK\$44,000 (2018: HK\$315,000) lower/higher, mainly as a result of foreign exchange gains/losses on net impact on translation of RMB-denominated net monetary assets of subsidiaries in Hong Kong and HKD/USD-denominated net monetary assets of subsidiaries in China.

(ii) Price risk

The Group's investment bonds, listed securities and investment fund are susceptible to market price risk arising from uncertainties about future prices of those financial assets at FVOCI and FVPL. Management manages this exposure by maintaining a portfolio of investments with different risk profiles. Management considered that the exposure of investment bonds, listed securities and investment fund to price risk is not significant.

3 財務風險管理

3.1 財務風險因素

本集團之業務承受多種財務風險:市場風 險(包括外匯風險、價格風險以及現金流 及公平值利率風險)、信貸風險及流動性 風險。本集團之整體風險管理政策集中於 難以預測之金融市場,並致力於將對本集 團財務表現造成之潛在不利影響減至最 低。董事會審閱並同意管理各項該等風險 之政策,有關政策之摘要如下。

(a) 市場風險

(i) 外匯風險

本集團主要於香港及中國經營 業務,交易主要以港元(「港 元 |)、人民幣(「人民幣 |)及美 元(「美元」)結算。本集團所承 擔之外匯風險主要來自未來商 業交易及確認以集團實體相關 功能貨幣以外之貨幣計值之資 產及負債。

為降低外匯風險,本集團一直嚴 密監控其外匯風險及要求並於必 要時安排訂立外匯遠期合約。於 2019年及2018年3月31日,本集團 並無未到期外匯遠期合約。

於2019年3月31日, 倘港元/ 美元兑人民幣下跌/上升2% (2018:2%),在所有其他變數保 持不變之情況下,本年度之除 税後溢利將減少/增加約44,000 港元(2018:315,000港元),主要 由於換算香港附屬公司人民幣 計值貨幣資產淨值及中國附屬 公司港元/美元計值貨幣資產 淨值影響淨額之匯兑收益/虧 損所致。

(ii) 價格風險

本集團之投資債券、上市證券及 投資基金較易受到市場價格風險 所影響, 而該等風險則由於與該 等可按公平值計入其他全面收益 及按公平值計入損益的財務資產 之未來價格有關之不確定因素而 產生。管理層透過維持由不同風 險項目組成之投資組合管理本項 風險。管理層認為,本集團須承 受之投資債券、上市證券及投資 基金之價格風險並非重大。

3.1 Financial risk factors (Continued)

(a) Market risk (Continued)

(iii) Cash flow and fair value interest rate risk

The Group has no significant interest-bearing assets and liabilities except for certain bank deposits, the Group's income and operating cash flows are substantially independent of changes in market interest rates.

The Group generally does not use financial derivatives to hedge its exposure to interest rate risk.

Management does not anticipate significant impact resulted from the changes in interest rates on interest-bearing assets.

(b) Credit risk

(i) Risk management

The credit risk of the Group's financial assets, which mainly comprise cash and cash equivalents, trade receivables and contract assets, other receivables, and financial assets at FVPL and FVOCI, arises from potential default of the counterparties, with maximum exposure equal to the carrying amounts of these instruments.

As at 31 March 2019 and 2018, substantially all cash and bank deposits are placed with major financial institutions located in Hong Kong and China which management believes are of high credit quality. Management does not expect any losses arising from non-performance by these counterparties.

The credit risk of debtors is managed by a credit evaluation process which includes assessment and evaluation of existing and potential customers' credit standing to determine the credit limits to be granted, credit policies, credit control and collection procedures. Payments are monitored for compliance with credit terms.

Credit risk of FVPL and FVOCI is considered minimal.

3 財務風險管理(續)

3.1 財務風險因素(續)

(a) 市場風險(續)

(iii) 現金流及公平值利率風險

除若干銀行存款外,本集團並 無重大計息資產及負債。而本 集團之收入及經營現金流大體 上獨立於市場利率變動。

本集團一般不會使用金融衍生 工具對沖利率風險。

管理層預期計息資產之利率變 動將不會引起重大影響。

(b) 信貸風險

(i) 風險管理

本集團財務資產(主要包括現金 及現金等價物、應收貨款及合 約資產、其他應收款項以及 公平值計入損益及按公平值計 入其他全面收益的財務資產) 之信貸風險來自對手方潛在違 約,最高風險相等於該等工具 之賬面值。

於2019年及2018年3月31日,本 集團絕大部分現金及銀行存款 存放在位於香港及中國之主要 金融機構,管理層認為該等金 融機構具有高信用質素。管理 層預期不會因該等對手方違約 而產生任何虧損。

應收款項之信貸風險由信貸評估流程管理,其包括評估現有及潛在客戶之信貸狀況,以贅定將授予之信貸額度、信貸政策、信貸控制及收款程序。本集團監控付款以符合信貸條款。

按公平值計入損益及按公平值 計入其他全面收益的信貸風險 被認為並不重大。

3.1 Financial risk factors (Continued)

(b) Credit risk (Continued)

(ii) Impairment of financial assets

Trade receivables and contract assets

The Group applies the HKFRS 9 simplified approach to measuring expected credit losses which uses a lifetime expected loss allowance for all trade receivables and contract assets.

To measure the expected credit losses, trade receivables and contract assets have been grouped based on similar risk characteristics and, collectively or individually assessing them for likelihood of recovery. The contract assets have substantially the same risk characteristics as the trade receivables for the same types of contracts. The Group has therefore concluded that the expected loss rates for trade receivables are a reasonable approximation of the loss rates for the contract assets.

The Group categorises its trade receivables and contract assets, except those individually assessed, based on shared credit risk characteristics and the days past due. The expected loss rates are based on the payment profiles of sales over a period of 36 month before 31 March 2019 or 1 April 2018 respectively and the corresponding historical credit losses experienced within this period. The historical loss rates are adjusted to reflect current and forward-looking information on macroeconomic factors affecting the ability of the customers to settle the receivables and contract assets.

Given the track record of regular repayment of trade receivables, the directors are of the opinion that the risk of default by these customers is not significant, taking into account forward-looking information on macroeconomics factors. Therefore, expected credit loss rate of trade receivables is assessed to be insignificant.

For trade receivables relating to accounts in which there are objective evidence that the debtor faces significant financial difficulties or enter liquidation, they are assessed individually for impairment allowance. Accordingly, loss allowance of HK\$2,375,000 was made as at 31 March 2019.

財務風險管理(續)

3.1 財務風險因素(續)

(b) 信貸風險(續)

(ii) 財務資產之減值

應收貨款及合約資產

本集團採用香港財務報告準則 第9號簡化方法計量所有應收 貨款及合約資產之預期信貸虧 損,其使用全期預期虧損作撥 備。

為計量預期信貸虧損,應收貨 款及合約資產已根據類似風險 特點分類,共同或個別地評估 應收貨款及合約資產之收回可 能性。合約資產之風險特點與 同類合約之應收貨款大致相 同。因此,本集團確定,應收 貨款之預期虧損率與合約資產 之虧損率合理地相若。

本集團根據共享信貸風險特點 及逾期天數分類其應收貨款及 合約資產,惟個別評估者除 外。預期虧損率乃分別以2019 年3月31日或2018年4月1日前36 個月期間之銷售付款概況及該 期間之相應過往信貸虧損為基 準。過往虧損率已作調整,以 反映對客戶結付應收款項及合 約資產能力有影響之宏觀經濟 因素之現時及前瞻性資料。

鑒於定期償還應收貨款之往績 記錄並經計及宏觀經濟因素之 前瞻性資料,董事認為該等客 戶之違約風險並不重大。因 此,應收貨款之預期信貸虧損 率評估為並不重大。

對於與客觀證據表明債務人面 臨重大財務困難或進入清算之 賬戶有關之應收貨款,本集團 對其進行單獨評估以作出減值 撥備。因此,於2019年3月31日 作出虧損撥備2,375,000港元。

3.1 Financial risk factors (Continued)

- (b) Credit risk (Continued)
 - (ii) Impairment of financial assets (Continued)

Previous accounting policy for impairment of trade receivables

In the prior year, the impairment of trade receivables was assessed based on the incurred loss model. Individual receivables which were known to be uncollectible were written off by reducing the carrying amount directly. The other receivables were assessed collectively to determine whether there was objective evidence that impairment has been incurred but not yet been identified in a separate provision for impairment. The Group considered that there was evidence of impairment if any of the following indicators were present:

- significant financial difficulties of the debtor;
- probability that the debtor will enter bankruptcy or financial reorganisation; and
- default or late payments.

Receivables for which an impairment provision was recognised were written off against the provision when there was no expectation of recovering additional cash.

Debt instruments

All of the entity's debt instruments at FVOCI are considered to have low credit risk. Instruments are considered to be low credit risk when they have a low risk of default and the issuer has a strong capacity to meet its contractual cash flow obligations in the near term.

Other financial assets at amortised cost

The credit quality of other receivables has been assessed with reference to historical information about the counterparties' default rates and financial position of the counterparties. The directors are of the opinion that the credit risk of other receivables is low due to the sound collection history of the receivables due from them. Therefore, expected credit loss rate of other receivables is assessed to be close to zero and no provision was made as of 31 March 2019.

3 財務風險管理(續)

- 3.1 財務風險因素(續)
 - (b) 信貸風險(續)
 - (ii) 財務資產之減值(續)

應收貨款減值之過往會計政策

去年,應收貨款減值乃根據已 產生虧損模式評估。已知五直 收回之個別應收款項透過其他 削減賬面值之方式撇銷。以 應收款項進行集體評估, 定是否存在已發生但尚未 認 之減值客觀證據。本集團 知存在任何以下指標,則有減 值證據:

- 債務人有重大財務困難;
- 債務人可能將進入破產程 序或財務重組;及
- 違約或拖欠付款。

當預期不可收回額外現金時, 已確認減值撥備之應收款項就 其撥備進行撇銷。

債務工具

實體之所有按公平值計入其他 全面收益之債務工具被視為具 低信貸風險。倘債務工具之違 約風險低而發行人擁有強大能 力在短期內履行其合約現金流 量義務,則有關工具被視為低 信貸風險工具。

按攤銷成本列賬之其他財務資產

其他應收款項之信貸質素乃經參考有關對手方違約率及對後等方財務狀況之過往資料後後 方財務狀況之過往資料後後 情。董事認為,鑒於應收故其 定良好收款記錄,較低等 應收款項之信貸風險較低。因 此,其他應收款項之預期信 起損率評估接近為零,故截至 2019年3月31日並無計提撥備。

3.1 Financial risk factors (Continued)

(c) Liquidity risk

Prudent liquidity risk management implies maintaining sufficient cash and marketable securities, the availability of funding through an adequate amount of committed credit facilities and the ability to close out market positions. Due to the dynamic nature of the underlying businesses, the Group aims to maintain flexibility in funding by keeping committed credit lines available.

The Group measures and monitors its liquidity through the maintenance of prudent ratio regarding to the liquidity structure of the overall assets, liabilities, loans and commitments of the Group. The Group also maintains a healthy level of liquid assets and committed banking facilities to ensure the availability of sufficient cash flows to meet any unexpected and material cash requirements in the ordinary course of business. At 31 March 2019, the Group has unutilised committed banking facilities of HK\$160,600,000 (2018: HK\$160,600,000).

The table below analyses the Group's financial liabilities, the remaining periods of which at the end of the reporting period to the contractual maturity date are within 12 months. The amounts disclosed in the table are the contractual undiscounted cash flows.

財務風險管理(續)

3.1 財務風險因素(續)

(c) 流動性風險

審慎的流動性風險管理指維持充足 的現金及可買賣證券,透過已承諾 信貸融資之足夠額度備有資金,和 有能力結算市場持倉。基於相關業 務之活躍多變性質,故本集團致力 透過已承諾的可用信貸額度維持資 金的靈活性。

本集團透過維持本集團整體資產、 負債、貸款及承擔之流動資金架構 之審慎比率,計量及監控其流動資 金。本集團亦將流動資產及已承諾 的銀行信貸額度保持於穩健水平, 以確保有足夠現金流應付任何日常 業務過程中突如其來及重大之現金 需要。於2019年3月31日, 本集團 之未動用已承諾的銀行信貸額度 為160,600,000港元(2018:160,600,000 港元)。

下表分析本集團之財務負債,由報 告期間結束日至合約到期日之餘下 期間為12個月內。表中所披露金額 為合約未貼現現金流量。

		2019 HK\$'000	2018 HK\$'000
Trade and other payables	應付貨款及其他應付款項	187,577	218,259

3.2 Capital risk management

The Group's objectives when managing capital are to safeguard the Group's ability to continue as a going concern in order to provide returns for shareholders and benefits for other stakeholders and to maintain an optimal capital structure to reduce the cost of capital.

In order to maintain or adjust the capital structure, the Group may adjust the amount of dividends paid to shareholders, return capital to shareholders or issue new shares to reduce debt.

The Group monitors capital on the basis of total equity, including share capital, other reserves and retained earnings.

As at 31 March 2019 and 2018, the Group was at the net cash position.

3.2 資本風險管理

本集團管理其資本,以保障本集團有能力 持續經營,為股東提供回報及為其他利益 相關人士提供利益,維持最佳資本結構以 降低資本成本。

為維持或調整資本結構,本集團或會調整 派予股東之股息金額,將資本發還股東或 發行新股以減少債項。

本集團以總權益,包括股本、其他儲備及 保留溢利為基準監察資本。

於2019年及2018年3月31日,本集團處於 淨現金狀況。

3.3 Fair value estimation

The fair value of the Group's assets and liabilities are classified into 3 levels of the fair value measurement hierarchy prescribed under the accounting standards and disclosed as below:

- Level 1 Quoted prices (unadjusted) in active markets for identical assets or liabilities.
- Level 2 Inputs other than quoted prices included within Level 1 that are observable for the asset or liability, either directly (that is, as prices) or indirectly (that is, derived from prices).
- Level 3 Inputs for the asset or liability that are not based on observable market data (that is, unobservable inputs).

The following table presents the Group's financial assets that are measured at fair value at 31 March 2019.

3 財務風險管理(續)

3.3 公平值估計

根據會計準則,本集團資產及負債之公平 值分類為3級公平值計量層級,有關披露 如下:

- 第1級 相同資產或負債在活躍市場的 報價(未經調整)。
- 第2級 一 資產或負債之輸入值(並非包括 於第1級內之報價),惟可直接 (價格)或間接(自價格引申)經 觀察得出。
- 第3級 一 資產或負債之輸入值,並非依 據可觀察之市場數據(即無法觀 察之輸入值)。

下表呈列本集團於2019年3月31日按公平 值計量之財務資產。

		Level 1 第1級 HK\$'000	Level 2 第2級 HK\$'000	Level 3 第3級 HK\$'000	Total 總計 HK\$'000
Assets	資產				
Financial assets at FVPL	按公平值計入損益之				
	財務資產				
 Listed equity securities and 	- 上市股票證券及				
investment fund	投資基金	2,109	_	_	2,109
Financial assets at FVOCI	按公平值計入其他全面				
	收益之財務資產				
Cornerate bands			2 070		2 070
 Corporate bonds 	一企業債券		3,979		3,979
Total	總計	2,109	3,979	_	6,088

3.3 Fair value estimation (Continued)

The following table presents the Group's financial assets that are measured at fair value at 31 March 2018.

財務風險管理(續)

3.3 公平值估計(續)

下表呈列本集團於2018年3月31日按公平 值計量之財務資產。

		Level 1 第1級 HK\$'000	Level 2 第2級 HK\$'000	Level 3 第3級 HK\$'000	Total 總計 HK\$'000
		<u> </u>	<u> </u>	<u> </u>	<u> </u>
Assets	資產				
Financial assets at FVPL	按公平值計入損益之				
	財務資產				
 Listed equity securities and 	-上市股票證券及				
investment fund	投資基金	2,145	_	_	2,145
AFS	可供出售財務資產				
 Corporate bonds 	一企業債券	_	3,928	_	3,928
Total	總計	2,145	3,928	_	6,073

The fair value of financial instruments traded in active markets (such as publicly traded derivatives, and trading and available-forsale securities) is based on quoted market prices at the statement of financial position date. The quoted market price used for financial assets held by the Group is the current bid price.

The fair value of financial instruments that are not traded in an active market (for example, over-the-counter derivatives) is determined by using valuation techniques. The Group uses a variety of methods and makes assumptions that are based on market conditions existing at the end of the reporting period. Quoted market prices or dealer quotes for similar instruments are used for long-term debt. Other techniques, such as estimated discounted cash flows, are used to determine fair value for the remaining financial instruments.

There was no transfer of financial assets between Level 1 and Level 2 during the year.

於活躍市場買賣之金融工具(如公開買賣 之衍生工具及買賣及可供出售證券)之公 平值為財務狀況表結算日的市場報價。本 集團所持財務資產所用之市場報價為當時 買入價。

非於活躍市場買賣之金融工具(例如場外 衍生工具)之公平值乃使用估值技術釐 定。本集團使用多種方法,並基於報告期 末存在之市況作出假設。長期債項乃使用 類似金融工具市價報價或交易商報價。 釐定其餘金融工具公平值時則使用其他技 術,例如估計貼現現金流量。

本年度第1級與第2級財務資產之間並無 轉移。

4 Critical accounting estimates and judgements

The Group makes estimates and assumptions concerning the future. The resulting accounting estimates will, by definition, seldom equal the related actual results. The estimates and assumptions that have a significant risk of causing a material adjustment to the carrying amounts of assets and liabilities within the next financial year are discussed below.

(a) Estimated provision for inventories

The Group makes provision for inventories based on an assessment of the realisability of inventories. Provisions are recognised where events or changes in circumstances indicate that the carrying value of inventories may not be realised. The identification of provision requires the use of judgement and estimates. Where the expectation is different from the original estimate, such difference will impact the carrying value of inventories and provision for inventories in the period in which such estimate has been changed.

(b) Estimated loss allowance for trade receivables

The loss allowances for trade receivables are based on assumptions about risk of default and expected loss rates. The Group uses judgement in making these assumptions and selecting the inputs to the impairment calculation, based on the Group's past history, existing market conditions as well as forward looking estimates at the end of each reporting period. Details of the key assumptions and inputs used are disclosed in Note 3.1(b).

(c) Useful lives of property, plant and equipment

The Group's management determines the estimated useful lives, and related depreciation charge for its property, plant and equipment. The estimates are based on the historical experience of the actual useful lives of property, plant and equipment of similar nature and functions. Management will increase the depreciation charge where useful lives are less than previously estimated lives. It will write-off or write-down technically obsolete or non-strategic assets that have been abandoned or sold. Actual economic lives may differ from estimated useful lives. Periodic review could result in a change in depreciable lives and therefore depreciation expense in future periods.

(d) Impairment of non-financial assets

Non-financial assets including property, plant and equipment and land use rights are reviewed for impairment whenever events or changes in circumstances indicate that the carrying amount may not be recoverable. The recoverable amounts have been determined based on value-in-use calculations or fair value less costs to sell. These calculations require the use of judgements and estimates.

4 重大會計估計及判斷

本集團就未來作出估計及假設。依據定義,產生的會計估計未必與有關實際結果相同。於下一財政年度有重大風險造成資產與負債賬面值重大調整的估計及假設於下文闡述。

(a) 存貨撥備之估計

本集團根據存貨變現性之評估作出存貨撥備。一旦事件發生或情況改變顯示存貨之 賬面值可能未能變現時確認撥備。識別撥 備需要作出判斷及估計。當預期之金額與 原定估計有差異時,則該差異將會於估計 改變之期間內,分別影響存貨之賬面值及 存貨之撥備。

(b) 應收貨款虧損撥備之估計

應收貨款之虧損撥備按違約風險及預期虧損率之假設釐定。於各報告期末,本集團在作出該等假設及選擇減值計算的輸入數據時,根據本集團之過往記錄、現行市況及前瞻性估計運用判斷。有關重要假設及輸入數據的詳情載於附註3.1(b)。

(c) 物業、廠房及設備之使用年期

本集團管理層釐定其物業、廠房及設備之估計可使用年期及相關折舊費用。估算乃根據類似性質及用途之物業、廠房及設備實際使用年期之過往數據作出。管理層會於使用期較過往估計之年期短時增加折隻用。其將撇銷或撇減已報廢或出售之技術陳舊或非策略性資產。實際經濟年期可能與估計可使用年期不同。定期審閱會使折舊年期出現變動,因而使未來期間之折舊開支出現變動。

(d) 非財務資產減值

一旦事件發生或情況有變而顯示非財務資產,包括物業、廠房及設備及土地使用權的賬面值可能不可收回時,管理層複審資產有否減值。可收回金額根據使用價值計算或公平值減去銷售成本釐定。這些計算需運用判斷及估算。

Critical accounting estimates and judgements 4 (Continued)

(d) Impairment of non-financial assets (Continued)

Management judgement is required in asset impairment review particularly in assessing: (i) whether an event has occurred that may indicate that the related asset values may not be recoverable; (ii) whether the carrying value of an asset is less than the recoverable amount, being the higher of fair value less costs to sell and net present value of future cash flows which are estimated based upon the continued use of the asset in the business; and (iii) whether appropriate key assumptions are applied in preparing cash flow projections including using an appropriate discount rate. Changing the assumptions selected by management in the impairment assessment, including the discount rates or the growth rate assumptions in the cash flow projections, could materially affect the net present value used in the impairment test and as a result affect the Group's financial position and results of operations. If there is a significant adverse change in the projected performance and resulting future cash flow projections, it may be necessary to charge an impairment loss to the consolidated statement of comprehensive income.

(e) Income taxes

The Group is subject to income taxes in various jurisdictions. Significant judgement is required in determining the provision for income taxes. There are many transactions and calculations for which the ultimate tax determination is uncertain during the ordinary course of business. Where the final tax outcome of these matters is different from the amounts that were initially recorded, such differences will impact the income tax and deferred tax provisions in the period in which such determination is made.

Deferred income tax assets relating to temporary differences and tax losses are recognised when management expects it is probable that future taxable profits will be available to utilise against the temporary differences or tax losses. Where the expectations are different from the original estimates, such differences will impact the recognition of deferred income tax assets in the period in which such estimates have been changed.

Provision for withholding tax that would be payable on the unremitted earnings of certain subsidiaries is subject to management's estimates that the Company controls the dividend policies of these subsidiaries.

重大會計估計及判斷(續)

(d) 非財務資產減值(續)

資產減值評估需要管理層判斷,特別是評 估:(i)是否有事件發生顯示有關資產價值 可能不可收回; (ii)是否資產賬面值少於可 收回金額,即公平值減去銷售成本及基於 業務上繼續使用資產而估算將來產生現金 流的現時淨價值,取兩者較高者;及(iii) 是否編製現金流預測時採用適當的重要假 設,包括使用適當的折現率。減值評估中 管理層所選用假設之變更,包括現金流預 測的折現率或增長率假設, 可重大地影響 減值評估中的現時淨價值,因而影響本集 團的財務狀況及營運業績。倘若預測表現 及導致的日後現金流預測有重大不利的 改變,可能需在綜合全面收益表列支減值 虧損。

(e) 所得税

本集團於多個司法權區須繳付所得稅。於 釐定各地之所得税撥備時須作出重大判 斷。日常業務運作中有大量最終税項計算 尚未確定的交易及計算。倘有關事宜之最 終評税結果有異於最初記錄之數額,則有 關差額會影響到釐定有關數額之期間之所 得税及遞延税項撥備。

與暫時差異及税項虧損有關之遞延所得税 資產按管理層預期未來有可能出現應課 税溢利用作抵銷該等暫時差異或税項虧損 時確認。當預期之金額與原定估計有差異 時,則該等差異將會於估計改變之期間內 影響遞延所得税資產之確認。

就若干附屬公司之未匯返盈利應繳之預扣 税須根據管理層之評估計提撥備,有關 估計為本公司控制該等附屬公司的股息政 策。

5 Segment information

The chief operating decision-maker (the "CODM") has been identified as the executive directors. CODM reviews the Group's internal reporting in order to assess performance and allocate resources. Management has determined the operating segments based on these reports.

CODM assesses the performance of the business from a product perspective, i.e. by headsets and headphones, and accessories and components.

CODM assesses the performance of the operating segments based on segment results before corporate expenses, other gains and losses, finance income and costs.

Revenue between segments is carried out in accordance with the terms mutually agreed by the respective parties. The revenue from external parties is derived from numerous external customers and is measured in a manner consistent with that in the consolidated statement of comprehensive income.

5 分部資料

主要營運決策人(「主要營運決策人」)已被釐定 為執行董事。主要營運決策人負責審閱本集團 之內部報告以評估業績表現並據此分配資源。 管理層亦根據該等報告釐定營運分部。

主要營運決策人從產品角度(即戴咪耳機及音響耳機與配件及零件)評估業務表現。

主要營運決策人根據分部業績評估營運分部之 表現,該業績並不包括企業支出、其他收益及 虧損、融資收入及成本。

分部間收入乃根據訂約雙方一致協定之條款進 行。外界收入均來自若干外界客戶及按與綜合 全面收益表一致之方式計量。

Segment information (Continued)

分部資料(續)

		Headse headp		Accesso compo		Elimin	ation	To	tal
			及音響耳機	配件及		撇銷		總	
		2019 HK\$'000	2018 HK\$'000	2019 HK\$'000	2018 HK\$'000	2019 HK\$'000	2018 HK\$'000	2019 HK\$'000	2018 HK\$'000
Segment revenue – External revenue – Inter-segment revenue	分部收入 一對外收入 一分部間收入	1,077,404 –	914,502 –	334,391 46,675	311,619 41,633	– (46,675)	- (41,633)	1,411,795 –	1,226,121 _
Total	總計	1,077,404	914,502	381,066	353,252	(46,675)	(41,633)	1,411,795	1,226,121
Segment results	分部業績	21,294	27,101	62,619	60,995	-	_	83,913	88,096
Corporate expenses Other gains/(losses) — net	企業支出 其他收益/(虧損)							(7,943)	(5,812)
Finance income – net	一淨額 融資收入一淨額							8,046 4,572	(15,973) 3,278
Profit before income tax	除所得税前溢利							88,588	69,589
Other segment information: Depreciation of property, plant and equipment	其他分部資料: 物業、廠房及 設備之折舊	22,109	21,744	8,887	8,927	-	-	30,996	30,671
Amortisation of land use rights	土地使用權之攤銷	159	161	-	-	-	-	159	161
Provision/(reversal of provision) for inventory obsolescence	呆貨撥備/(回撥)	7,009	13,165	(876)	43	-	-	6,133	13,208
Provision/(reversal of provision) for impairment of trade receivables	應收貨款減值 撥備/(回撥)	871	(2,123)	-	18	-	-	871	(2,105)
Additions to non-current assets (other than financial instruments and deferred income tax assets)	非流動資產增加 (除金融工具及 遞延所得税 資產外)	34,773	17,935	10,558	8,157	-	-	45,331	26,092

5 Segment information (Continued)

For the year ended 31 March 2019, revenues of approximately HK\$1,038,684,000 (2018: HK\$770,448,000) were derived from three (2018: three) customers, amounted to approximately HK\$378,735,000, HK\$344,853,000 and HK\$315,096,000 respectively, which individually accounted for over 10% of the Group's total revenue. These revenues of approximately HK\$768,003,000 (2018: HK\$527,414,000) and HK\$270,681,000 (2018: HK\$243,034,000) were attributable to headsets and headphones segment and accessories and components segment respectively.

The Company is domiciled in Hong Kong. Revenue from external customers attributed to Hong Kong for the year ended 31 March 2019 was approximately HK\$1,296,210,000 (2018: HK\$1,089,993,000), and the total revenue from external customers from China was approximately HK\$115,585,000 (2018: HK\$136,128,000).

At 31 March 2019, the total non-current assets other than financial instruments and deferred income tax assets located in Hong Kong and China were approximately HK\$28,121,000 (2018: HK\$26,186,000) and HK\$124,412,000 (2018: HK\$119,986,000) respectively.

5 分部資料(續)

截至2019年3月31日止年度,約1,038,684,000港元(2018:770,448,000港元)之收入乃來自三名(2018:三名)客戶,分別約為378,735,000港元、344,853,000港元及315,096,000港元、各自佔本集團總收入10%以上。其中約768,003,000港元(2018:527,414,000港元)及270,681,000港元(2018:243,034,000港元)分別為戴咪耳機及音響耳機分部與配件及零件分部之收入。

本公司以香港為基地。截至2019年3月31日止年度來自香港之對外客戶收入約為1,296,210,000港元(2018:1,089,993,000港元),而來自中國之對外客戶收入總額約為115,585,000港元(2018:136,128,000港元)。

於2019年3月31日,除金融工具及遞延所得税 資產外,位於香港及中國之非流動資產總值分 別約為28,121,000港元(2018:26,186,000港元) 及124,412,000港元(2018:119,986,000港元)。

Property, plant and equipment

6 物業、廠房及設備

rioporty, prant and oquipment			- 12	3 - 1	100	
		Leasehold		Furniture		
		land and	Machinery	and	Motor	
		buildings	and moulds	equipment	vehicles	Total
		租賃土地	機械	傢俬		
		及樓宇	及模具	及器械	汽車	總計
		HK\$'000	HK\$'000	HK\$'000	HK\$'000	HK\$'000
At 1 April 2017	於2017年4月1日					
Cost	成本	165,413	201,970	125,253	18,699	511,335
Accumulated depreciation	累計折舊	(80,711)	(171,576)	(112,019)	(16,648)	(380,954)
Net book amount	賬面淨值	84,702	30,394	13,234	2,051	130,381
Year ended 31 March 2018	截至2018年3月31日					
	止年度					
Opening net book amount	年初賬面淨值	84,702	30,394	13,234	2,051	130,381
Additions	增添	174	16,964	9,773	292	27,203
Disposals	出售	_	(291)	(1)	(104)	(396)
Depreciation charge	折舊開支	(6,147)	(15,107)	(8,233)	(1,184)	(30,671)
Exchange differences	匯兑差額	6,627	3,603	1,066	85	11,381
Closing net book amount	年終賬面淨值	85,356	35,563	15,839	1,140	137,898
At 31 March 2018	於2018年3月31日					
Cost	成本	180,306	233,847	140,635	18,721	573,509
Accumulated depreciation	累計折舊	(94,950)	(198,284)	(124,796)	(17,581)	(435,611)
Net book amount	賬面淨值	85,356	35,563	15,839	1,140	137,898
Year ended 31 March 2019	截至 2019 年3月31日 止年度					
Opening net book amount	年初賬面淨值	85,356	35,563	15,839	1,140	137,898
Additions	增添	3,029	24,625	11,616	3,769	43,039
Disposals	出售	-	(54)	(20)	-	(74)
Depreciation charge	折舊開支	(6,037)	(16,110)	(7,690)	(1,159)	(30,996)
Exchange differences	匯兑差額	(4,202)	(2,230)	(930)	(63)	(7,425)
Closing net book amount	年終賬面淨值	78,146	41,794	18,815	3,687	142,442
At 31 March 2019	於2019年3月31日					
Cost	成本	173,680	229,120	140,925	19,009	562,734
Accumulated depreciation	累計折舊	(95,534)	(187,326)	(122,110)	(15,322)	(420,292)
Net book amount	賬面淨值	78,146	41,794	18,815	3,687	142,442
	79.1-1.2 pm	-,	-,	-,		,

6 Property, plant and equipment (Continued)

Depreciation expense of HK\$23,359,000 (2018: HK\$22,346,000) has been included in cost of sales and HK\$7,637,000 (2018: HK\$8,325,000) in general and administrative expenses.

At 31 March 2019, the Group's interests in leasehold land at net book value of HK\$10,633,000 (2018: HK\$11,010,000) is located in Hong Kong and held on leases between 10 to 50 years.

Investment property

		2019	2018
		HK\$'000	HK\$'000
Beginning of the year	年初	1,200	1,050
Fair value gains (Note 22)	公平值收益(附註22)	200	150
End of the year	年終	1,400	1,200

For the year ended 31 March 2019, outgoings in respect of investment property amounted to HK\$4,000 (2018: HK\$4,000).

The investment property was revalued at 31 March 2019 by LCH (Asia-Pacific) Surveyors Limited, an independent professional qualified valuer. Valuation was based on current prices in an active market.

At 31 March 2019 and 2018, the Group's interests in investment property is wholly located in Hong Kong and held on leases between 10 to 50 years.

Valuation basis

The Group obtains independent valuations for its investment property at least annually. In the current year, the valuation is performed by LCH (Asia-Pacific) Surveyors Limited, an independent professionally qualified valuers. At the end of each reporting period, the directors update their assessment of the fair value of the property, taking into account the most recent independent valuations. The directors determine a property's value within a range of reasonable fair value estimates.

The best evidence of fair value is current prices in an active market for similar investment properties. Where such information is not available the directors consider information from a variety of sources including:

- Current prices in an active market for properties of different nature or recent prices of similar properties in less active markets, adjusted to reflect those differences;
- (ii) Discounted cash flow projections based on reliable estimates of future cash flows; or
- (iii) Capitalised income projections based upon a property's estimated net market income, and a capitalisation rate derived from an analysis of market evidence.

6 物業、廠房及設備(續)

折舊開支23,359,000港元(2018:22,346,000港元)已納入於銷售成本及7,637,000港元(2018:8,325,000港元)已納入於一般及行政支出。

於2019年3月31日,本集團於賬面淨值10,633,000港元(2018:11,010,000港元)之租賃土地之權益位於香港並以10至50年租約持有。

7 投資物業

截至2019年3月31日止年度,投資物業之支銷 為4,000港元(2018:4,000港元)。

於2019年3月31日,投資物業由獨立專業合資格估值師利駿行測量師有限公司進行重估。估值乃根據於活躍市場之現行價格進行。

於2019年及2018年3月31日,本集團於投資物業之權益全部是位於香港及以10至50年租約持有。

估值基準

本集團至少於每年取得投資物業之獨立估值。 於本年度,由獨立專業合資格估值師利駿行測 量師有限公司進行估值。於各報告期間結束 時,董事會經考慮最近獨立估值後更新彼等對 物業公平值之評估。董事將物業價值確定在合 理估算公平值範圍內。

公平值之最佳證明為相近投資物業於活躍市場 之現價。當董事未能取得該等資料時,會考慮 多種來源資料,包括:

- (i) 不同性質物業於活躍市場之現價或相近物 業於較不活躍市場之近價,調整以反映該 等差異;
- (ii) 根據可靠估計未來現金流之估算折現現金 流;或
- (iii) 根據物業之預計市場收入淨額資本化估算 收入,且資本化利率乃按市場證明分析。

Investment property (Continued)

Valuation basis (Continued)

The valuation gain is included in "Other gains/(losses) - net" in the consolidated statement of comprehensive income (Note 22).

The following table analyses the investment property carried at fair value by valuation method:

Fair value hierarchy

投資物業(續)

估值基準(續)

估值收益於綜合全面收益表「其他收益/(虧 損)-淨額」列賬(附註22)。

下表載列以估值法劃分之按公平值入賬之投資 物業之分析:

公平值層級

	Fair value measurements at 31 March 2019 using 於2019年3月31日之公平值計量所採用			
	Quoted prices in	Significant other	Significant	
	active markets for	observable	unobservable	
	identical assets inputs			
	(Level 1)	(Level 2)	(Level 3)	
	相同資產於活躍 其他重要可觀察 重要不可			
	市場之報價	輸入值	輸入值	
	(第 1 級)	(第 2 級)	(第3級)	
	HK\$'000	HK\$'000	HK\$'000	
Recurring fair value measurements 經常性公平值計量				
- Car park space — 停車場	-	1,400	-	

Fair value measurements at 31 March 2018 using 於2018年3月31日之公平值計量所採用

27 2010 137	13. L C Z I L L II	エバーンドバリ
Quoted prices in		Significant
active markets for	Significant other	unobservable
identical assets	observable inputs	inputs
(Level 1)	(Level 2)	(Level 3)
相同資產於活躍	其他重要可觀察	重要不可觀察
市場之報價	輸入值	輸入值
(第1級)	(第2級)	(第3級)
HK\$'000	HK\$'000	HK\$'000

Recurring fair value measurements 經常性公平值計量

- 停車場 1,200 - Car park space

The Group's policy is to recognise transfers into and transfers out of fair value hierarchy levels as of the date of the event or change in circumstances that caused the transfer.

There were no transfers among Levels 1, 2 and 3 during the year.

Level 2 fair values of investment property has been derived using the direct comparison approach, which is based on comparing the property to be valued directly with other comparable properties in close proximity, which have recently transacted.

本集團之政策為於事件發生當日或情況改變引 致轉移時,才確認公平值層級之轉入及轉出。

於年內,概無第1級、第2級及第3級之間的轉移。

投資物業之第2級公平值運用直接比較方法, 其乃將估值物業與近期交易之鄰近地區其他可 比較物業進行直接比較。

8 Land use rights

8 土地使用權

The Group's interests in land use rights represent prepaid operating lease payments and their net book value are analysed as follows:

本集團於土地使用權之權益為預付經營租約款 項及其賬面淨值分析如下:

		2019 HK\$'000	2018 HK\$'000
Beginning of the year Amortisation of prepaid operating lease payments	年初 攤銷預付經營租約款項	4,316	4,047
(Note 23) Exchange differences	(附註23) 匯兑差額	(159) (278)	(161) 430
End of the year	年終	3,879	4,316

9 Available-for-sale financial assets

9 可供出售財務資產

		2019 HK\$'000	2018 HK\$'000
Beginning of the year Reclassification to FVOCI on adoption of HKFRS 9	年初 於採納香港財務報告準則第 9 號時	3,928	4,116
(Note 10) Disposals	重新分類至按公平值計入其他全面收益的財務資產(附註10)出售	(3,928)	– (183)
Fair value losses transferred to other comprehensive income (Note 20) Release of reserve upon disposal during the year	轉移至其他全面收益之公平值 虧損(附註20) 年內出售時所解除之儲備	-	(25)
(Note 20)	(附註20)	-	20
End of the year	年終	-	3,928

At 31 March 2018, the Group's AFS represented investment bonds. The fair value of the investment bonds were based on their current bid price in an active market provided by counterparties. The AFS were denominated in USD. None of these financial assets was either past due or impaired.

於2018年3月31日,本集團之可供出售財務資產指投資債券。該等投資債券之公平值乃根據交易對方提供當時於活躍市場之買入價而定。可供出售財務資產以美元計值。該等財務資產並無逾期或減值。

10 Financial assets at fair value through other comprehensive income

10 按公平值計入其他全面收益的財務

		2019 HK\$'000
Designing of the year	4π γπ	
Beginning of the year	年初	_
Reclassification from AFS on adoption of HKFRS 9	於採納香港財務報告準則第9號時自	
(Note 9)	可供出售財務資產重新分類(附註9)	3,928
Fair value gains transferred to other comprehensive	轉移至其他全面收益之公平值收益	
income (Note 20)	(附註20)	51
End of the year	年終	3,979

At 31 March 2019, the Group's financial assets at FVOCI represented investment bonds. The fair value of the investment bonds were based on their current bid price in an active market provided by counterparties. The financial assets at FVOCI are denominated in USD. None of these financial assets was either past due or impaired.

於2019年3月31日,本集團按公平值計入其他 全面收益之財務資產指投資債券。該等投資債 券之公平值乃根據交易對方提供現時於活躍市 場之買入價而定。按公平值計入其他全面收益 之財務資產以美元計值。該等財務資產並無逾 期及減值。

11 Subsidiaries

(a) Principal subsidiaries

The following is a list of the Company's principal subsidiaries at 31 March 2019:

11 附屬公司

(a) 主要附屬公司

下表為本公司於2019年3月31日之主要附 屬公司:

Name	Place of incorporation/ principal place of operation 註冊成立地點/	Kind of legal entity	Principal activities	Class of shares held	Particulars of issued share capital 已發行	Interest held (iii)
名稱	主要經營地點	法律實體性質	主要業務	所持股份類別	股本詳情	所持權益(iii)
Charter Media Limited	Hong Kong	Limited liability company	Investment holding and trading of electro-acoustic products and accessories	Ordinary shares	HK\$5,000,000	100%
中名有限公司	香港	有限責任公司	投資控股以及買賣電聲產品及配件	普通股	5,000,000港元	100%
Charter Media (Dongguan) Company Limited (i)	China	Wholly owned foreign enterprise	Manufacture of electro-acoustic products and accessories	Ordinary shares	HK\$190,000,000	100%
中名(東莞)電子有限	中國	外國全資擁有	製造電聲產品及配件	普通股	190,000,000港元	100%
公司(i)		企業				
Dongguan Full Rich Precision Metal Products	China	Wholly owned foreign	Manufacture and trading of precision metal parts	Ordinary shares	HK\$11,000,000	100%
Company Limited (i) 東莞富饒精密五金製品 有限公司(i)	中國	enterprise 外國全資擁有 企業	製造及買賣精密五金配件	普通股	11,000,000港元	100%

11 附屬公司(續)

(a) Principal subsidiaries (Continued)

(a) 主要附屬公司(續)

	Place of					
	incorporation/	Vind of land		Class of	Particulars of issued share	Interest
Name	principal place of operation 註冊成立地點/	Kind of legal entity	Principal activities	shares held	capital 已發行	held (iii)
名稱	主要經營地點	法律實體性質	主要業務	所持股份類別	股本詳情	所持權益(iii)
Fujikon Industrial (BVI) Limited (iii)	British Virgin Islands	Limited liability company	Investment holding	Ordinary shares	US\$3,000	100%
Fujikon Industrial (BVI) Limited (iii)	英屬處女群島	有限責任公司	投資控股	普通股	3,000美元	100%
Fujikon Industrial Company Limited	Hong Kong	Limited liability company	Design, manufacture, marketing and trading of electro-acoustic products and accessories	Class A (non-voting) (iv)	HK\$2,400,000	-
富士高實業有限公司	香港	有限責任公司	設計、製造、推廣及買賣電聲產品 及配件	A類 (無投票權)(iv)	2,400,000港元	-
				Class B (voting) (iv)	HK\$600,000	100%
				B類 (有投票權)(iv)	600,000港元	100%
Fujikon International Limited	Hong Kong	Limited liability company	Investment holding	Ordinary shares	HK\$3	100%
富士高國際有限公司	香港	有限責任公司	投資控股	普通股	3港元	100%
Fujikon Packing Material Company Limited	Hong Kong	Limited liability company	Investment holding and manufacture and trading of packaging materials	Ordinary shares	HK\$10,000	51%
富士高包裝物料有限公司	香港	有限責任公司	投資控股以及製造及買賣包裝物料	普通股	10,000港元	51%
Fujikon Precision Metal	Hong Kong	Limited liability	Investment holding and manufacture	Ordinary shares	HK\$10,000	100%
Products Limited 富士高精密五金製品 有限公司	香港	company 有限責任公司	and trading of precision metal parts 投資控股以及製造及買賣精密五金 配件	普通股	10,000港元	100%

11 附屬公司(續)

(a) Principal subsidiaries (Continued)

(a) 主要附屬公司(續)

Name 名稱	Place of incorporation/ principal place of operation 註冊成立地點/主要經營地點	Kind of legal entity 法律實體性質	Principal activities 主要業務	Class of shares held 所持股份類別	Particulars of issued share capital 已發行 股本詳情	Interest held (iii) 所持權益(iii)
Full-Sound (Dongguan) Electrical Products	China	Wholly owned foreign	Manufacture and trading of electro- acoustic products and accessories	Ordinary shares	HK\$19,400,000	100%
Limited (ii) 富聲(東莞)電器配件 有限公司(ii)	中國	enterprise 外國全資擁有 公司	製造及買賣電聲產品及配件	普通股	19,400,000港元	100%
Keen Motion Limited	Hong Kong	Limited liability company	Provision of management services	Ordinary shares	HK\$2	100%
堅毅有限公司	香港	有限責任公司	提供管理服務	普通股	2港元	100%
Landbo Limited	Hong Kong	Limited liability company	Property holding	Ordinary shares	HK\$100	100%
立保有限公司	香港	有限責任公司	物業持有	普通股	100港元	100%
Maxchief Enterprises Limited	Hong Kong	Limited liability company	Investment holding and trading of electro-acoustic products and accessories	Ordinary shares	HK\$150	100%
萬澤企業有限公司	香港	有限責任公司	投資控股以及買賣電聲產品及配件	普通股	150港元	100%
Profits (Dongguan) Electric Products Company	China	Wholly owned foreign	Dormant	Ordinary shares	HK\$5,410,000	100%
Limited 盈富(東莞)電器製品 有限公司	中國	enterprise 外國全資擁有 企業	無經營業務	普通股	5,410,000港元	100%
AudiKom Technik Limited	Hong Kong	Limited liability	Investment holding	Ordinary shares	HK\$2	100%
歐迪高科技有限公司	香港	company 有限責任公司	投資控股	普通股	2港元	100%
Smart Success Management Limited	British Virgin Islands	Limited liability	Investment holding	Ordinary shares	US\$100	100%
Smart Success Management Limited	英屬處女群島	company 有限責任公司	投資控股	普通股	100美元	100%

11 附屬公司(續)

(a) Principal subsidiaries (Continued)

(a) 主要附屬公司(續)

Name	Place of incorporation/ principal place of operation 註冊成立地點/	Kind of legal entity	Principal activities	Class of shares held	Particulars of issued share capital 已發行	Interest held (iii)
名稱	主要經營地點	法律實體性質	主要業務	所持股份類別	股本詳情	所持權益(iii)
Dong Guan Fortune Packing	China	Wholly owned	Manufacture and trading of	Ordinary shares	HK\$34,000,000	51%
Products Company		foreign	packaging materials			
Limited (i)		enterprise				
東莞富采包裝製品有限	中國	外國全資擁有	製造及買賣包裝物料	普通股	34,000,000港元	51%
公司(i)		企業				
Qin Zhou Fortune Packing	China	Wholly owned	Manufacture and trading of	Ordinary shares	RMB500,000	51%
Products Company		foreign	packaging materials			
Limited (i)		enterprise				
欽州富智包裝製品有限	中國	外國全資擁有	製造及買賣包裝物料	普通股	500,000人民幣	51%
公司(i)		企業				

Notes:

- (i) Charter Media (Dongguan) Company Limited, Dongguan Full Rich Precision Metal Products Company Limited, Dong Guan Fortune Packing Products Company Limited and Qin Zhou Fortune Packing Products Company Limited are wholly foreign owned enterprises established in China to be operated for 35 years up to May 2029, 17 years up to October 2021, 25 years up to November 2024 and 20 years up to July 2034, respectively.
- (ii) As at 31 March 2019, Full-Sound (Dongguan) Electrical Products Limited, a wholly foreign owned enterprise established in China, was under deregistration progress.
- (iii) The shares of Fujikon Industrial (BVI) Limited are held directly by the Company. The shares of other subsidiaries are held indirectly.
- (iv) Holders of Class A (non-voting) shares have no voting rights, are not entitled to dividends unless the net profit of the company exceeds HK\$900,000,000,000, and are not entitled to any distribution upon winding up unless a sum of HK\$900,000,000,000 has been distributed by the Company to holders of Class B (voting) shares.

(b) Material non-controlling interests

As at 31 March 2019, the total non-controlling interests were HK\$61,763,000 (2018: HK\$54,822,000), solely representing their interests in Fujikon Packing Material Co., Ltd. and its subsidiaries, namely Dong Guan Fortune Packing Products Company Limited and Qin Zhou Fortune Packing Products Company Limited (the "FPC Group").

附註:

- (i) 中名(東莞)電子有限公司、東莞富饒精密 五金製品有限公司、東莞富采包裝製品有限 公司及欽州富智包裝製品有限公司均為於 中國成立之外國全資擁有企業、該等企業將 分別經營35年至2029年5月、17年至2021年10 月、25年至2024年11月及20年至2034年7月。
- (ii) 於2019年3月31日,富聲(東莞)電器配件 有限公司(於中國成立之外國全資擁有企 業)正進行註銷。
- (iii) Fujikon Industrial (BVI) Limited之股份由本公司直接持有。其他附屬公司之股份均被間接持有。
- (iv) A類(無投票權)股份持有人並無投票權,亦無權獲派股息,除非本公司純利超過900,000,000,000港元,且於清盤時無權獲得任何分派,除非900,000,000,000港元之總額已由本公司分派予B類(有投票權)股份持有人。

(b) 重大非控制性權益

於2019年3月31日,非控制性權益總額為61,763,000港元(2018:54,822,000港元),僅代表於富士高包裝物料有限公司及其附屬公司,即東莞富采包裝製品有限公司及欽州富智包裝製品有限公司(「富士高包裝物料集團」)之權益。

(b) Material non-controlling interests (Continued)

Set out below are the summarised financial information for FPC Group that has non-controlling interests that are material to the Group.

Summarised statement of financial position

11 附屬公司(續)

(b) 重大非控制性權益(續)

下表載列富士高包裝物料集團擁有屬本集 團重大之非控制性權益之財務資料摘要。

財務狀況表摘要

		2019	2018
		HK\$'000	HK\$'000
Non-current assets	非流動資產	23,026	24,871
Current assets	流動資產	159,543	130,738
Current liabilities	流動負債	(56,521)	(43,727)
Net assets	資產淨值	126,048	111,882
Net assets	其性/扩阻	120,040	111,002
Summarised income statement		收益表摘要	
		2019	2018
		HK\$'000	HK\$'000
Revenue	收入	343,201	308,696
Profit before income tax	除所得税前溢利	69,927	60,946
Income tax expenses	所得税支出	(11,809)	(12,455)
	/// 13 DOX PA	(13,233)	(,,
Profit for the year	年內溢利	58,118	48,491
Other comprehensive income	其他全面收益	(3,952)	6,238
Total comprehensive income	全面收益總額	54,166	54,729
Total comprehensive income allocated to	分配至非控制性權益的		
non-controlling interests	全面收益總額	26,541	26,817
Dividends paid to non-controlling interests	派付予非控制性權益的		
	股息	19,600	19,600

(b) Material non-controlling interests (Continued)

Summarised cash flows

11 附屬公司(續)

(b) 重大非控制性權益(續)

現金流量摘要

		2019 HK\$'000	2018 HK\$'000
Net cash generated from operating activities Net cash used in investing activities Net cash used in financing activities	經營活動所得之現金淨額 投資活動所用之現金淨額 融資活動所用之現金淨額	37,304 (7,440) (40,000)	52,577 (7,761) (40,000)
Net (decrease)/increase in cash and cash equivalents	現金及現金等價物(減少)/增加淨額	(10,136)	4,816
Exchange differences on cash and cash equivalents Cash and cash equivalents at beginning of the year	現金及現金等價物匯兑差額年初現金及現金等價物	(843) 54,492	678 48,998
Cash and cash equivalents at end of the year	年終現金及現金等價物	43,513	54,492

12 Inventories

12 存貨

		2019	2018
		HK\$'000	HK\$'000
Raw materials	原材料	136,038	128,856
Work-in-progress	在製品	104,016	62,479
Finished goods	製成品	73,822	45,776
		313,876	237,111

The cost of inventories recognised as expense and included in cost of sales amounted to approximately HK\$1,147,959,000 (2018: HK\$965,169,000). For the year ended 31 March 2019, the Group has made a net provision for inventory obsolescence of approximately HK\$6,133,000 (2018: HK\$13,208,000).

確認為支出及計入銷售成本之存貨成本約為1,147,959,000港元(2018:965,169,000港元)。截至2019年3月31日止年度,本集團作出之呆貨淨撥備約為6,133,000港元(2018:13,208,000港元)。

13 Trade and other receivables

The Group grants credit periods to customers ranging from 7 to 120 days. At 31 March 2019, trade receivables of HK\$221,318,000 (2018: HK\$194,989,000) were neither past due nor impaired. These related to a number of independent customers for whom there was no relevant history of default. The amount of the provision was HK\$2,375,000 as of 31 March 2019 (2018: HK\$2,352,000).

The ageing analysis of the trade receivables by past due date is as follows:

13 應收貨款及其他應收款項

本集團給予客戶7至120日之信貸期。於2019年 3月31日,應收貨款221,318,000港元(2018: 194,989,000港元)並無逾期及減值。該等 款項與若干並無相關拖欠還款記錄的獨立客 戶有關。截至2019年3月31日,撥備金額為 2,375,000港元(2018:2,352,000港元)。

按逾期日期計算之應收貨款之賬齡分析如下:

		2019 HK\$'000	2018 HK\$'000
Current	當期	221,318	194,989
1 to 30 days	1至30日	20,968	15,909
31 to 60 days	31至60日	11,894	9,893
61 to 90 days	61至90日	2,164	3,780
Over 90 days	90日以上	4,257	6,113
		260,601	230,684
Less: Loss allowance for trade receivables	減:應收貨款之虧損撥備	(2,375)	(2,352)
Trade receivables – net	應收貨款-淨額	258,226	228,332
Other receivables	其他應收款項	39,149	30,005
		297,375	258,337

The carrying amounts of the Group's trade and other receivables approximate their fair values.

The Group applies HKFRS 9 simplified approach to measuring expected credit losses which uses a lifetime expected loss allowance for all trade receivables. This has not resulted in a significant change to the loss allowance of trade receivables as at 1 April 2018. Note 3.1(b) sets out the details about the calculation of the allowance.

本集團應收貨款及其他應收款項之賬面值與其 公平值相若。

本集團應用香港財務報告準則第9號簡化方法 計量所有應收貨款之預期信貸虧損,其使用全 期預期虧損撥備。於2018年4月1日,這並未導 致應收貨款虧損撥備產生重大變化。有關撥備 計算的詳情載於附註3.1(b)。

13 Trade and other receivables (Continued)

13 應收貨款及其他應收款項(續)

The carrying amounts of the Group's trade and other receivable balances are denominated in the following currencies:

本集團應收貨款及其他應收款項結餘賬面值以 下列貨幣列賬:

		2019 HK\$'000	2018 HK\$'000
		mt 000	11114 000
HKD	港元	7,566	7,035
RMB	人民幣	53,289	48,241
USD	美元	236,520	203,061
		297,375	258,337

The closing loss allowance for all trade receivables reconcile to the opening loss allowance are as follows:

所有應收貨款年終虧損撥備與年初虧損撥備之 對賬如下:

		HK\$'000
Loss allowance as at 1 April 2017 under HKAS 39	根據香港會計準則第39號於2017年	
, , , , , , , , , , , , , , , , , , ,	4月1日之虧損撥備	4,565
Reversal of loss allowance for trade receivables	應收貨款之虧損撥備回撥	(2,105)
Receivables written off as uncollectible	不可收回之應收款項撇銷	(113)
Exchange differences	正 · · · · · · · · · · · · · · · · · · ·	5
Loss allowance as at 31 March 2018 under	根據香港會計準則第39號於2018年	
HKAS 39 and 1 April 2018 under HKFRS 9	3月31日及根據香港財務報告準則	
·	第9號於2018年4月1日之虧損撥備	2,352
Loss allowance for trade receivables	應收貨款之虧損撥備	871
Receivables written off as uncollectible	不可收回之應收款項撇銷	(848)
Loss allowance as at 31 March 2019 under	根據香港財務報告準則第9號於2019	
HKFRS 9	年3月31日之虧損撥備	2,375

As at 31 March 2019, trade receivables from the five largest customers accounted for approximately 77.4% (2018: 81.4%) of the total trade receivables. The Group's approach of managing credit risk is disclosed in Note 3.

At 31 March 2019 and 2018, other receivables are not considered impaired and have no relevant history of default.

於2019年3月31日,來自五大客戶之應收貨款 約佔總應收貨款77.4%(2018:81.4%)。本集團 對信貸風險之管理方針於附註3披露。

於2019年及2018年3月31日,其他應收款項並未減值亦無相關拖欠還款記錄。

14 Financial assets at fair value through profit or loss 14 按公平值計入損益的財務資產

		2019	2018
		HK\$'000	HK\$'000
Listed equity securities and investment fund	上市股票證券及投資基金	2,109	2,145

The fair value of all equity securities and investment fund at fair value is based on their current bid prices in an active market. Financial assets at fair value through profit or loss are denominated in the following currencies:

按公平值列賬的全部股票證券及投資基金之公 平值乃根據其在活躍市場現行之買盤價釐定。 按公平值計入損益的財務資產以下列貨幣列

		2019 НК\$'000	2018 HK\$'000
HKD RMB	港元 人民幣	1,266 843	1,296 849
		2,109	2,145

15 Cash and cash equivalents

15 現金及現金等價物

		2019	2018
		HK\$'000	HK\$'000
Cash at bank and on hand Short-term bank deposits	銀行存款及現金 短期銀行存款	243,937 19,200	188,073 220,560
		263,137	408,633

The effective interest rate on short-term bank deposits was approximately 1.6% (2018: 2.1%) per annum. These deposits have an average maturity of 3 days (2018: 14 days).

短期銀行存款實際利率約為每年1.6厘(2018: 2.1厘)。該等存款平均到期日為3日(2018: 14 日)。

Cash and cash equivalents are denominated in the following currencies:

現金及現金等價物以下列貨幣列賬:

		2019 HK\$'000	2018 HK\$'000
HKD RMB USD Others	港元 人民幣 美元 其他	8,659 86,394 162,264 5,820	11,640 175,921 216,827 4,245
		263,137	408,633

At 31 March 2019, approximately HK\$30,585,000 (2018: HK\$45,090,000) of the Group's cash and cash equivalents placed with banks in China were denominated in RMB, which is subject to foreign exchange control regulations of China.

於2019年3月31日, 本集團約30,585,000港元 (2018: 45,090,000港元) 存放於中國銀行之現 金及現金等價物以人民幣列賬,而人民幣受中 國外匯管制法規所限制。

16 Trade payables, contract liabilities, accruals and other payables

As at 31 March 2019, the ageing analysis of trade payables by past due date is as follows:

16 應付貨款、合約負債、應計費用及 其他應付款項

於2019年3月31日,按逾期日期計算之應付貨款之賬齡分析如下:

		2019 HK\$'000	2018 HK\$'000
Current	當期	139,859	188,881
1 to 30 days	1至30日	18,253	3,462
31 to 60 days	31至60日	11,276	7,973
61 to 90 days	61至90日	1,382	773
Over 90 days	90日以上	2,351	4,579
Trade payables	應付貨款	173,121	205,668
Accruals and other payables (Note)	應計費用及其他應付款項(附註)	118,576	100,078
Contract liabilities	合約負債	7,114	
		298,811	305,746

The carrying amounts of the Group's trade and other payables approximate their fair values.

Revenue recognised that was included in the contract liabilities balance at the beginning of the year amounted to HK\$6,865,000.

Note: During the year ended 31 March 2019, a provision for legal costs (including professional fees, net of estimated indemnities from insurance claims) of approximately HK\$6.2 million was made in relation to a Market Misconduct Tribunal ("MMT") case that the Group was involved. Certain of the professional fees had been made prior to the year end and, as a result, a provision for legal costs amounting to approximately HK\$5.3 million was included in the Group's accruals and other payables as at 31 March 2019.

The carrying amounts of the Group's trade payables, contract liabilities, accruals and other payables balances are denominated in the following currencies:

本集團之應付貨款及其他應付款項之賬面值與 其公平值相若。

計入合約負債之年初結餘6,865,000港元已確認 收入。

附註: 截至2019年3月31日止年度,就本集團牽涉之 市場失當行為審裁處(「審裁處」)案件作出之 法律費用(包括專業費用,經扣除保險索賠之 估計彌償)撥備約為6,200,000港元。若干專業 費用已於年底前作出,故於2019年3月31日, 法律費用撥備約為5,300,000港元已計入本集 團之應計費用及其他應付款項。

本集團之應付貨款、合約負債、應計費用及其 他應付款項結餘之賬面值以下列貨幣列賬:

		2019 НК\$'000	2018 HK\$'000
HKD	港元	62,520	20,782
RMB	人民幣	193,612	220,330
USD	美元	35,825	64,510
Others	其他	6,854	124
		298,811	305,746

17 Deferred income tax assets and liabilities

Deferred income tax is calculated in full on temporary differences under the liability method using the tax rates enacted or substantively enacted by the statement of financial position date.

Deferred income tax assets and liabilities are offset when there is a legally enforceable right to offset current tax assets against current tax liabilities and when the deferred income taxes relate to the same fiscal authority.

17 遞延所得税資產及負債

遞延所得税採用負債法就暫時差額按財務狀況 表日期已頒佈或實質頒佈之稅率全數計算。

遞延所得税資產及負債在即期税項資產與即期 税項負債有合法可強制執行權利互相抵銷及遞 延所得税與同一財政機關有關時,方可互相 抵銷。

	2019	2018
	HK\$'000	HK\$'000
Deferred income tax assets:		
than 12 months 税項資產	6,644	5,836
Deferred income tax liabilities:		
than 12 months 税項負債	(2,184)	(1,491)
	4,460	4,345

The net movement on the deferred income tax account is as follows:

遞延所得税賬目之變動淨額如下:

	2019 HK\$'000	2018 HK\$'000
At 1 April 於4月1日	4,345	4,086
Deferred income tax credited/(charged) to 於綜合全面收益表中計入/	4,343	4,000
consolidated statement of comprehensive income (支銷)之遞延所得税		
(Note 25) (附註25)	489	(190)
Exchange differences 匯兑差額	(374)	449
At 31 March 於3月31日	4,460	4,345

17 Deferred income tax assets and liabilities (Continued)

The movements in deferred income tax assets and liabilities (prior to offsetting of balances within the same taxation jurisdiction) during the year are as follows:

17 遞延所得税資產及負債(續)

年內遞延所得税資產及負債(與同一徵税司法 權區之結餘抵銷前)之變動如下:

Deferred income tax assets 遞延所得税資產		Tax losses Provisions a 税項虧損 撥備及					
		2019	2018	2019	2018	2019	2018
		HK\$'000	HK\$'000	HK\$'000	HK\$'000	HK\$'000	HK\$'000
At 1 April	於4月1日	-	3,196	5,836	2,506	5,836	5,702
Credited/(charged) to consolidated statement of	於綜合全面收益 表中計入/						
comprehensive income	(支銷)	-	(3,196)	1,182	2,881	1,182	(315)
Exchange differences	匯兑差額	-	-	(374)	449	(374)	449
At 31 March	於3月31日	-	-	6,644	5,836	6,644	5,836

Deferred income tax liabilities		depreciation Others				Withholding tax on unremitted earnings Total 未匯返盈利之預扣税 總計			
遞延所得税負債		加继枕 2019 HK\$'000	央折舊 2018 HK\$'000	2019 HK\$'000	型 2018 HK\$'000	木進級溫/ 2019 HK\$'000	リビ頂扣伽 2018 HK\$'000	2019 HK\$'000	2018 HK\$'000
At 1 April (Charged)/credited to consolidated statement of	於4月1日 於綜合全面收益 表中(支銷)/	(1,463)	(1,610)	(28)	(6)	-	-	(1,491)	(1,616)
comprehensive income	計入	(332)	147	-	(22)	(361)	_	(693)	125
At 31 March	於3月31日	(1,795)	(1,463)	(28)	(28)	(361)	-	(2,184)	(1,491)

Deferred income tax assets are recognised for tax loss carry-forwards to the extent that realisation of the related tax benefits through future taxable profits is probable. The Group did not recognise deferred income tax assets of HK\$576,000 (2018: HK\$7,518,000) in respect of losses amounting to HK\$3,493,000 (2018: HK\$31,266,000) that can be carried forward against future taxable income with no expiry date. For the year ended 31 March 2018, loss amounting to HK\$27,755,000 will expire in five years and the remaining amount of HK\$3,511,000 has no expiry date.

As at 31 March 2019, deferred income tax liabilities have not been recognised for the withholding tax that would be payable on certain amounts of unremitted earnings of certain subsidiaries, as the Group is able to control the timing of the reversal of the temporary differences and it is probable that no material temporary differences will be reversed in the foreseeable future.

遞延所得稅資產僅會在可能透過未來可徵稅利潤實現相關稅項利潤之情況下確認稅項虧損結轉。本集團未確認遞延所得稅資產為576,000港元(2018:7,518,000港元),有關虧損金額為3,493,000港元(2018:31,266,000港元),該虧損金額可予結轉,以抵銷未來可徵稅收益(並無屆滿日期)。截至2018年3月31日止年度的虧損27,755,000港元將於五年內屆滿,而剩餘3,511,000港元並無屆滿日期。

於2019年3月31日,本集團並無就若干附屬公司之若干未匯返盈利金額應繳之預扣税確認遞延所得稅負債,因為本集團有能力控制暫時差額撥回之時間,且於可見將來可能並無重大暫時差額可獲撥回。

18 Share capital

		2019		2018	
		Number of		Number of	
		shares		shares	
		股份數目		股份數目	
		′000	HK\$'000	′000	HK\$'000
Ordinary shares, issued and fully paid:	已發行及繳足				
	普通股:				
Beginning of the year	年初	421,067	42,107	420,263	42,026
Exercise of share options during the year	年內行使購股權	4,772	477	804	81
End of the year	年終	425,839	42,584	421,067	42,107

During the year ended 31 March 2019, 4,772,000 shares of HK\$0.1 each were issued upon exercise of the share options at an aggregate consideration of HK\$5,249,000. These shares rank pari passu in all respects with the existing shares.

19 購股權

與現有股份享有同等權益。

18 股本

19 Share options

Pursuant to the ordinary resolutions of the Company passed on 21 August 2002, the Company adopted a share option scheme (the "Old Scheme") which complied with Chapter 17 of the Rules Governing the Listing of Securities on the Stock Exchange (the "Listing Rules"). At the annual general meeting of the Company held on 3 August 2012, an ordinary resolution was passed for the adoption of a new share option scheme (the "New Scheme") and the termination of the Old Scheme. Under the share option schemes, the Company may grant options to any eligible employee (whether full-time or part-time, including any executive director), any non-executive director, any shareholder, any supplier and any customer of the Company or any of its subsidiaries or any entity in which any member of the Group holds any equity interest, and any other party having contributed to the development of the Group to subscribe for shares in the Company, subject to a maximum of 30% of the nominal value of the issued share capital of the Company from time to time.

The subscription price will be determined by the Company's Board of Directors, and will not be less than the highest of:

- (a) the closing price of the shares as stated in the Stock Exchange's daily quotations sheet on the date of offer;
- (b) the average closing price of the shares as stated in the Stock Exchange's daily quotations sheets for the five trading days immediately preceding the date of offer; and
- the nominal value of the shares.

根據本公司於2002年8月21日通過之普通決 議案,本公司採納符合聯交所證券上市規則 (「上市規則」)第17章規定之購股權計劃(「舊計 劃一)。本公司於2012年8月3日舉行之股東週年 大會上,通過普通決議案以採納新購股權計劃 (「新計劃」)並終止舊計劃。根據購股權計劃, 本公司可向本公司或其任何附屬公司或本集 團任何成員公司持有任何股權之任何實體之任 何合資格僱員(全職或兼職,包括任何執行董 事)、任何非執行董事、任何股東、任何供應 商及任何客戶,及曾為本集團發展作出貢獻之 任何其他人士授出購股權以認購本公司股份, 惟所涉及股份不得超過本公司不時之已發行股 本面值之30%。

於截至2019年3月31日止年度,因購股權獲行

使發行4,772,000股每股面值0.1港元之股份,總

代價為5,249,000港元。該等股份在所有方面均

認購價將由本公司董事會釐定,並將不低於以 下各項之最高者:

- 股份於要約當日在聯交所每日報價表所列 之收市價;
- 股份於緊接要約當日前五個交易日在聯交 所每日報價表所列之平均收市價;及
- (c) 股份面值。

19 Share options (Continued)

19 購股權(續)

Movements of share options under the Old Scheme during the year were as follow:

年內舊計劃項下之購股權變動如下:

Date of grant 授出日期	Exercise period 行使期	Subscription price per share 每股 認購價 HK\$	At 01/04/2017 於2017年 4月1日 ′000	Exercised during the year 年內行使 '000	Lapsed/ cancelled during the year 年內失效/ 註銷 '000	At 31/03/2018 於2018年 3月31日 ′000	Exercised during the year 年內行使 '000	Lapsed/ cancelled during the year 年內失效/ 註銷 '000	At 31/03/2019 於2019年 3月31日 ′000
22/05/2007	22/05/2008 – 21/05/2017	1.98 (i)	10,800	-	10,800	_	-	-	_
28/03/2012	28/03/2013 – 27/03/2022	1.10 (i)	6,640	166	208	6,266	2,264	-	4,002
	28/03/2014 – 27/03/2022	1.10 (ii)	6,000	-	-	6,000	2,000	-	4,000
	28/03/2015 – 27/03/2022	1.10 (iii)	3,188	638	428	2,122	508	152	1,462
			15,828	804	636	14,388	4,772	152	9,464

Notes:

- The options were subject to a vesting period of one year from the date of grant.
- (ii) The options were subject to a vesting period of two years from the date of grant.
- (iii) The options were subject to a vesting period of three years from the date of grant.
- (iv) The weighted average closing price of the shares immediately before various dates during 2019 and 2018 on which the options were exercised were HK\$1.27 and HK\$1.45 respectively.
- (v) The closing price of the shares of the Company as stated in the Stock Exchange's daily quotations sheet immediately before the dates on which the options were granted were as follows:

附註:

- (i) 該等購股權須按授出日期起計之一年歸屬期 行使。
- (ii) 該等購股權須按授出日期起計之兩年歸屬期 行使。
- (iii) 該等購股權須按授出日期起計之三年歸屬期 行使。
- (iv) 於2019年及2018年,股份於緊接多個購股權行 使當日前之加權平均收市價分別為1.27港元及 1.45港元。
- (v) 本公司股份於緊接購股權授出當目前在聯交所 每日報價表列出之收市價如下:

Closing price per share immediately before the date of grant (HK\$)

		before the date of grant (nk)
Date of grant	授出日期	緊接授出當日前之每股收市價(港元)
22 May 2007	2007年5月22日	1.95
28 March 2012	2012年3月28日	1.10

19 Share options (Continued)

Notes: (Continued)

- (vi) At 31 March 2019, outstanding options of 9,464,000 were exercisable (2018: 14,388,000).
- (vii) The Company has used the Binomial Model for assessing the fair value of the share options granted. According to the Binomial Model, the fair value of the options granted during the year ended 31 March 2012 measured as at the date of grant of 28 March 2012 was approximately HK\$0.273, HK\$0.288 and HK\$0.294 per share, respectively, taking into account various factors, variables and assumptions which include the following:
 - exercise multiple was applied to the historical information of the option holders, on average, would exercise their options when the stock price is 160% of the exercise price;
 - the risk-free interest rate used was 1.27%;
 - (iii) the expected volatility was about 43%; and
 - the expected annual dividend yield of 5.73%.

The volatility measured at the standard deviation of continuously compounded share returns is based on statistical analysis of daily share prices over the last ten years.

As at 31 March 2019, no share options were granted under the New Scheme.

19 購股權(續)

附註:(續)

- 於2019年3月31日,9,464,000(2018:14,388,000) 份未行使購股權可予行使。
- (vii) 本公司採用二項式模式評估所授出購股權之公 平值。根據二項式模式,於截至2012年3月31日 止年度授出購股權之公平值(按2012年3月28日 授出日期計算)分別約為每股0.273港元、0.288 港元及0.294港元,並已計及多項因素、變數及 假設,包括:
 - (i) 過往資料應用到行使倍數,按以往資 料,購股權持有人平均於股價達到行使 價之160%時行使購股權;
 - (ii) 用作計算之無風險利率為1.27厘;
 - (iii) 預期股價波動率約為43%;及
 - (iv) 預計每年股息收益率為5.73%。

按持續複合股份回報的標準差計量波幅乃根據 過往十年每日股價之統計分析得出。

於2019年3月31日,概無根據新計劃授出購股

20 Other reserves

20 其他儲備

			Property	Capital	Statutory		Share		
			revaluation	reserve	reserve	Investment	option	Exchange	
		premium	reserve 物業重估	(i) 資本儲備	(ii) 法定儲備	reserve	reserve 購股權	reserve	Total
		股份溢價	儲備	(i)	(ii)	投資儲備	儲備	匯兑儲備	總計
		HK\$'000	HK\$'000	HK\$'000	HK\$'000	HK\$'000	HK\$'000	HK\$'000	HK\$'000
At 1 Amril 2017	於2017年4月1日	112 400	1.041	1 (07	2 701	42	10 757	27.002	150 010
At 1 April 2017 Currency translation differences	庶兑差額	112,489	1,041	1,607	3,791	43	10,757	27,082 40,188	156,810 40,188
Fair value losses on available-for-	可供出售財務資產之	_	_	_	_	_	_	40,100	40,100
sale financial assets	公平值虧損	_	_		_	(25)	_	_	(25)
Release of investment reserve	出售可供出售財務			_		(23)			(23)
upon disposal of available-for-	資產時所解除之								
sale financial assets	投資儲備	_	_	_	_	20	_	_	20
Employee share option scheme:	僱員購股權計劃:					20			20
- Lapse of share options	一購股權失效	_	_	_	_	_	(6,457)	_	(6,457)
 Proceeds from shares issued 	一行使購股權而發						(0,137)		(0,137)
upon exercise of share	行股份之所得								
options	款項	804	_	_	_	_	_	_	804
 Exercise of share options 	- 行使購股權	233	_	_	_	_	(233)	_	_
Appropriation of statutory reserve	轉撥至法定儲備	-	_	_	399	_	_	_	399
At 31 March 2018	於2018年3月31日	113,526	1,041	1,607	4,190	38	4,067	67,270	191,739
Currency translation differences	匯兑差額	-	-	-	-	-	-	(24,746)	(24,746)
Fair value gains on financial	按公平值計入其他								
assets at FVOCI	全面收益之財務					_,			
- 1 1 2 1	資產之公平值收益	-	-	-	_	51	-	-	51
Employee share option scheme:	僱員購股權計劃:						(45)		(45)
- Lapse of share options	一購股權失效	-	-	_	_	_	(45)	-	(45)
- Proceeds from shares issued	- 行使購股權而發								
upon exercise of share options	行股份之所得 款項	4,772							4,772
– Exercise of share options	** * * * *	•	_	_	_	_	(1 244)	_	4,772
- Exercise of stidle options	一行使購股權	1,344					(1,344)		
At 31 March 2019	於2019年3月31日	119,642	1,041	1,607	4,190	89	2,678	42,524	171,771

Notes:

- (i) Capital reserve represents the difference between the nominal value of the ordinary shares issued by the Company and the aggregate amount of the share capital and share premium of subsidiaries acquired through an exchange of shares pursuant to the Group's reorganisation in March 2000.
- (ii) Statutory reserve represents general reserve fund required to be set up pursuant to the laws of China for the Group's subsidiaries in China. The general reserve fund can only be used to make up for losses incurred, increase registered capital or use for collective welfare of employees.

附註:

- (i) 資本儲備指本公司所發行普通股之面值與根據 2000年3月本集團重組進行換股而收購之附屬公 司股本與股份溢價總和之差額。
- (ii) 法定儲備指須根據中國法律為本集團於中國之 附屬公司設立的一般儲備基金。一般儲備基金 僅可用作彌補虧損、增加註冊資本或用作僱員 之集體福利。

21 Revenue

The Group is principally engaged in the design, manufacture, marketing and trading of electro-acoustic products, accessories and other electronic products and property holding. Revenues recognised during the year are as follows:

21 收入

本集團主要業務為設計、製造、推廣及銷售電 聲產品、配件及其他電子產品及持有物業。年 內確認之收入如下:

		2019	2018
		HK\$'000	HK\$'000
Sales of merchandise	貨品銷售	1,402,061	1,202,685
Handling income	處理收入	9,532	23,256
Management fees	管理費	175	154
Rental income	租金收入	27	26
		1,411,795	1,226,121

22 Other gains/(losses) - net

22 其他收益/(虧損)-淨額

		2019 HK\$'000	2018 HK\$'000
Fair value gains on derivative financial	衍生金融工具之公平值		
instruments	收益	-	3,870
Fair value losses on financial assets at fair value	按公平值計入損益的		
through profit or loss	財務資產之公平值虧損	(36)	(49)
Fair value gains on investment property	投資物業之公平值		
(Note 7)	收益(附註7)	200	150
Net losses on disposal of available-for-sale	出售可供出售財務資產		
financial assets	之虧損淨額	_	(20)
Net losses on disposal of financial assets at fair	出售按公平值計入損益的		
value through profit or loss	財務資產之虧損淨額	_	(19)
Net gains on disposal of property, plant and	出售物業、廠房及設備		, ,
equipment	之收益淨額	770	1
Net realised losses from derivative financial	衍生金融工具之已實現		·
instruments	虧損淨額	_	(3,529)
Net foreign exchange gains/(losses)	匯兑收益/(虧損)淨額	7,112	(16,377)
- Wet foreign exchange gallis/(1033es)	些儿公皿/(周月77年版	7,112	(10,577)
		8,046	(15,973)

23 Operating profit

23 經營溢利

Operating profit is stated after charging the following:

經營溢利已扣除下列各項:

		2019 HK\$'000	2018 HK\$'000
Auditor's remuneration	核數師酬金	1,686	1,626
Amortisation of land use rights	土地使用權之攤銷	159	161
Cost of inventories (Note)	存貨成本(附註)	1,147,959	965,169
Depreciation of property, plant and equipment	物業、廠房及設備之折舊	30,996	30,671
Operating lease rental of premises	物業之經營租約租金	8,596	7,393
Provision for inventory obsolescence	呆貨撥備	6,133	13,208
Provision for legal costs (Note 16)	法律費用撥備(附註16)	6,219	_
Staff costs (including directors' emoluments)	僱員支出(包括董事酬金)		
(Note 28)	(附註28)	397,821	340,172

Note: Costs of inventories included but not limited to costs of materials, subcontracting charges, staff costs (refer to Note 28) and manufacturing overheads.

附註:存貨成本包括但不限於原料成本、分包費 用、僱員支出(見附註28)及製造費用。

24 Finance income - net

24 融資收入一淨額

		2019 HK\$'000	2018 HK\$'000
Interest income from	來自以下之利息收入		
 available-for-sale financial assets 	- 可供出售財務資產	-	184
 financial assets at FVOCI 	-按公平值計入其他全面收益的 財務資產	185	_
bank deposits	一銀行存款	4,411	3,106
Interest expense	利息支出	(24)	(12)
		4,572	3,278

25 Income tax expenses

The Company is exempted from taxation in Bermuda until March 2035.

Hong Kong profits tax has been provided at the rate of 16.5% (2018: 16.5%) on the estimated assessable profits arising in or derived from Hong Kong for the year. The Group's subsidiaries in China are subject to the China Corporate Income Tax at a rate of 25% (2018: 25%) on estimated assessable profits.

Pursuant to the New Tax Law, a 10% withholding tax is levied on dividends declared to foreign investors from the foreign investment enterprises established in China. The requirement is effective from 1 January 2008 and applies to earnings after 31 December 2007. A lower withholding tax rate may be applied if there is a tax treaty between China and the jurisdiction of the foreign investors. Withholding taxes are payable on dividends distributed/to be distributed by those subsidiaries established in China in respect of earnings generated from 1 January 2008.

The amount of taxation charged to the consolidated statement of comprehensive income represents:

25 所得税支出

本公司免繳百慕達税項直至2035年3月為止。

香港利得税撥備已按照年內於香港產生或源自 香港之估計應課税溢利以16.5%(2018:16.5%) 税率計算。本集團於中國之附屬公司須按估計 應課税溢利以25% (2018:25%)税率繳交中國 企業所得税。

根據新税法,就向中國境外投資者宣派來自 於中國成立之外商投資企業的股息徵收10%預 扣税。該規定自2008年1月1日起生效並適用於 2007年12月31日後所產生之盈利。倘中國與境 外投資者所屬司法權區之間定有稅務優惠條 約,則可按較低預扣税率繳税。因此,本集團 須就該等於中國成立之附屬公司就2008年1月1 日起產生之盈利而分派/將予分派之股息繳交 預扣税。

從綜合全面收益表內扣除的稅項金額指:

		2019	2018
		HK\$'000	HK\$'000
Current income tax	當期所得税		
 Current tax on profits for the year 	- 年內溢利之當期税項	20,169	14,887
 Over-provision in prior years 	- 往年過剩撥備	(60)	(101)
 Withholding tax on dividends 	一股息預扣税	-	334
		20,109	15,120
Deferred income tax (credit)/charge	遞延所得税(抵免)/支出		
(Note 17)	(附註17)	(489)	190
		19,620	15,310

25 Income tax expenses (Continued)

The taxation on the Group's profit before income tax differs from the theoretical amount that would arise using the taxation rate of the home country of the Company as follows:

25 所得税支出(續)

本集團除所得稅前溢利之稅項與據本公司所屬 國家之稅率計算之理論金額之差別如下:

		2019 HK\$'000	2018 HK\$'000
Profit before income tax	除所得税前溢利	88,588	69,589
Calculated at a taxation rate of 16.5%	按税率16.5%(2018:16.5%)		
(2018: 16.5%)	計算	14,452	11,482
Effect of different taxation rates in China	於中國不同税率之影響	(341)	(2,335)
Income not subject to taxation	毋須繳税之收入	(949)	(1,820)
Expenses not deductible for taxation purpose	不可就課税而扣除之支出	4,836	1,828
Utilisation of previously unrecognised tax losses	使用往年未確認之税務虧損	(1,956)	(282)
Tax losses not recognised	未確認之税務虧損	690	4,458
Over-provision in prior years	往年過剩撥備	(60)	(101)
Withholding tax on dividends	股息預扣税	361	334
Others	其他	2,587	1,746
		19,620	15,310

26 Dividends

26 股息

		2019 HK\$'000	2018 HK\$'000
Interim dividend paid of HK4.0 cents (2018: HK4.0 cents) per ordinary share Proposed final dividend of HK5.0 cents (2018: HK5.0 cents) per ordinary share	已付中期股息每股普通股 4.0港仙(2018:4.0港仙) 建議末期股息每股普通股 5.0港仙(2018:5.0港仙)	16,849 21,292	16,824 21,053
		38,141	37,877

At a meeting held on 19 June 2019, the Board of Directors recommended a final dividend of HK5.0 cents per ordinary share amounting to a total of HK\$21,292,000. The proposed dividend is not reflected as a dividend payable in these consolidated financial statements, and will be reflected as appropriation of retained earnings for the year ending 31 March 2020.

於2019年6月19日舉行之會議上,董事會建議 派付每股普通股末期股息5.0港仙,為數合共 21,292,000港元。建議股息不會在該等綜合財 務報表中列作應付股息,而將反映於截至2020 年3月31日止年度之保留溢利分配。

27 Earnings per share

Basic

Basic earnings per share is calculated by dividing the profit attributable to equity holders of the Company by the weighted average number of ordinary shares in issue during the year.

27 每股盈利

基本

每股基本盈利乃以歸屬本公司股權持有人之溢 利除以年內已發行普通股之加權平均數計算。

		2019	2018
Profit attributable to equity holders of the	歸屬本公司股權持有人		
Company (HK\$'000)	之溢利(千港元)	40,490	30,518
Weighted average number of ordinary shares	已發行普通股之		
in issue (in thousands)	加權平均數(千股)	422,566	420,459
Basic earnings per share (HK cents)	每股基本盈利(港仙)	9.6	7.3

Diluted

Diluted earnings per share is calculated by adjusting the weighted average number of ordinary shares outstanding assuming conversion of all dilutive potential ordinary shares. The Company has one category of dilutive potential ordinary shares: share options. For the share options, a calculation is done to determine the number of shares that could have been acquired at fair value (determined as the average annual market price of the Company's shares) based on the monetary value of the subscription rights attached to outstanding share options. The number of shares calculated as above is compared with the number of shares that would have been issued assuming the exercise of the share options.

攤薄

每股攤薄盈利乃通過調整發行在外普通股之加 權平均數按假設所有潛在攤薄普通股已轉換計 算。本公司有一類潛在攤薄普通股,即購股 權。就購股權而言,乃根據尚未行使購股權所 附認購權之貨幣價值進行計算以釐定可按公平 值(釐定為本公司股份之平均每年市價)收購之 股份數目。上文計算之股份數目與假設購股權 獲行使後發行之股份數目相若。

		2019	2018
Profit attributable to equity holders of the	歸屬本公司股權持有人		
Company (HK\$'000)	之溢利(千港元)	40,490	30,518
Weighted average number of ordinary shares	已發行普通股之		
in issue (in thousands)	加權平均數(千股)	422,566	420,459
Adjustment for potential dilutive effect in	就尚未行使購股權之	,	
respect of outstanding share options	潛在攤蓮影響作出		
		1 515	1 [7]
(in thousands)	之調整(千股)	1,515	1,574
Weighted average number of ordinary shares for	計算每股攤薄盈利之		
diluted earnings per share (in thousands)	普通股加權平均數(千股)	424,081	422,033
Diluted earnings per share (HK cents)	每股攤薄盈利(港仙)	9.5	7.2

28 Staff costs (including directors' emoluments)

28 僱員支出(包括董事酬金)

		2019 HK\$'000	2018 HK\$'000
	- No. 25 44 A		
Wages and salaries	工資及薪金	354,979	302,162
Other staff benefits	其他員工福利	15,124	13,916
Pension costs – defined contribution plans	退休金支出一定額		
(Note 32)	供款計劃(附註32)	27,718	24,094
		397,821	340,172

(a) Five highest paid individuals

The five individuals whose emoluments were the highest in the Group for the year include three (2018: three) directors whose emoluments are reflected in the analysis shown in Note 29. The emoluments payable to the remaining two (2018: two) individuals during the year are as follows.

(a) 五名最高薪人士

年內本集團五名最高薪人士包括三名 (2018:三名)董事,彼等之酬金已於附 註29所示之分析反映。年內應付餘下兩名 (2018:兩名)人士之酬金如下。

		2019 HK\$'000	2018 HK\$'000
=	資及薪金 休金支出一定額 供款計劃(附註32)	5,085	4,774
(11111111111111111111111111111111111111	A COVERT TO STATE OF A		
		5,109	4,798

The emoluments of the afore-mentioned individuals fell within the following bands:

上述人士之酬金介於下列範圍內:

Number of individuals 人數

		2019	2018
Emolument bands (in HK dollar)	州金範圍(港元)		
HK\$2,000,001 - HK\$2,500,000 2,	,000,001港元至2,500,000港元	1	2
HK\$2,500,001 – HK\$3,000,000 2,	,500,001港元至3,000,000港元	1	_

29 Benefits and interests of directors

29 董事福利及權益

(a) Directors' emoluments

(a) 董事酬金

Directors emoraments			(α)	포 구 메 亚		
			Salary,			
			allowances		Pension	
				Discretionary	costs and	
Name of Directors		Fees	in kind	bonuses	share options	Total
			薪金、津貼		退休金支出	
董事姓名		袍金	及實物福利	酌情花紅	及購股權	總計
		HK\$'000	HK\$'000	HK\$'000	HK\$'000	HK\$'000
For the year ended 31 March 2019	裁 云 2010年 2月 21 日					
Tor the year ended 31 march 2013	止年度					
Executive Directors	執行董事					
Yeung Chi Hung, Johnny	楊志雄					
(Chief Executive Officer)	(行政總裁)	-	2,369	970	3	3,342
Yuen Yee Sai, Simon	源而細	-	2,304	970	3	3,277
Chow Man Yan, Michael	周文仁	-	2,304	970	3	3,277
Yuen Chi King, Wyman	源子敬	-	1,612	499	21	2,132
Yeung Siu Chung, Ben	楊少聰	-	1,807	499	21	2,327
Chow Lai Fung	周麗鳳	-	1,612	499	21	2,132
Independent non-executive Directors	獨立非執行董事					
Chung Chi Ping, Roy	鍾志平	250	_	_	_	250
Che Wai Hang, Allen	車偉恒	250	_	_	_	250
Lee Yiu Pun	李耀斌	250	_	_	_	250
LCC IIII I IIII	于准心	230				250
For the year ended 31 March 2018	截至2018年3月31日					
	止年度					
Executive Directors	執行董事					
Yeung Chi Hung, Johnny	楊志雄					
(Chief Executive Officer)	(行政總裁)	_	2,257	689	3	2,949
Yuen Yee Sai, Simon	源而細	_	2,194	689	3	2,886
Chow Man Yan, Michael	周文仁	_	2,194	689	3	2,886
Yuen Chi King, Wyman	源子敬	_	1,534	355	21	1,910
Yeung Siu Chung, Ben	楊少聰	_	1,729	355	21	2,105
Chow Lai Fung	周麗鳳	_	1,534	355	21	1,910
-	V. J. Spinial		1,334	333		1/510
Independent non-executive Directors	獨立非執行董事					
Chung Chi Ping, Roy	鍾志平	250	-	-	_	250
and the second s	1 11 1-					

Che Wai Hang, Allen

Lee Yiu Pun

250

250

250

250

車偉恒

李耀斌

29 Benefits and interests of directors (Continued)

(a) Directors' emoluments (Continued)

Notes:

- Emoluments paid or payable in respect of a person's services as a director, whether of the Company or its subsidiary undertaking.
- (ii) No remuneration has been paid by the Group to the Directors as an inducement to join or upon joining the Group, or as compensation for loss of office during the current and prior years. There was no arrangement under which a Director waived or agreed to waive any remuneration during the current and prior years.
- (b) Directors' retirement benefits and termination benefits

None of the directors received or will receive any retirement benefits or termination benefits during the year (2018: Nil).

(c) Consideration provided to third parties for making available directors' services

During the year ended 31 March 2019, the Company did not pay consideration to any third parties for making available directors' services (2018: Nil).

(d) Information about loans, quasi-loans and other dealings in favour of directors, controlled bodies corporate by and connected entities with such directors

There are no loans, quasi-loans and other dealing arrangements in favour of the directors, or controlled bodies corporate by and connected entities with such directors (2018: Nil).

(e) Directors' material interests in transactions, arrangements or contracts

No significant transactions, arrangements and contracts in relation to the Group's business to which the Company was a party and in which a director of the Company had a material interest, whether directly or indirectly, subsisted at the end of the year or at any time during the year (2018: Nil).

29 董事福利及權益(續)

(a) 董事酬金(續)

附註:

- (i) 就任何人士以董事身份(不論為本公司或 其附屬公司)所提供服務已付或應付的酬 金。
- (ii) 本集團於當前及過往年度概無向董事支付酬金,以作為吸引加入或加入本集團時之獎勵或因離職而所作之補償。於當前及過往年度概無董事放棄或同意放棄任何酬金之安排。

(b) 董事退休福利及終止僱傭福利

年內,概無董事已收取或將收取任何退休 福利或終止僱傭福利(2018:無)。

(c) 就提供董事服務向第三方提供之代價

截至2019年3月31日止年度,本公司概無就提供董事服務向任何第三方支付代價(2018:無)。

(d) 有關以董事、其受控制法團及關連實體為受益人之貸款、準貸款及其他交易之資料

概無作出以董事、或其受控制法團及關連 實體為受益人之貸款、準貸款及其他交易 安排(2018:無)。

(e) 董事於交易、安排或合約中之重大 權益

於年末及年內任何時間,並無有關本集團業務而本公司作為其中一方且本公司董事於其中(不論直接或間接)擁有重大權益之重大交易、安排及合約(2018:無)。

30 Notes to the consolidated statement of cash flows

30 綜合現金流量表附註

- (a) Reconciliation of profit for the year to cash generated from operations:
- (a) 本年度溢利與經營業務所得之現金之 對賬:

		2019 HK\$'000	2018 HK\$'000
Profit for the year	本年度溢利	68,968	54,279
Adjustments for:	就以下事項作出調整:	00,300	34,279
- Amortisation of land use rights	一土地使用權之攤銷	159	161
 Depreciation of property, plant and equipment 	- 物業、廠房及設備之折舊	30,996	30,671
- Finance income – net	一融資收入一淨額	(4,572)	(3,278)
- Income tax expenses	一所得税支出 一所得税支出	19,620	15,310
Fair value gains on derivative financial	一衍生金融工具	15,020	13,310
instruments	公平值收益	_	(3,870)
Fair value losses on financial assets at fair	- 按公平值計入損益的		(3,070)
value through profit or loss	財務資產之公平值虧損	36	49
Fair value gains on investment property	-投資物業公平值之收益	(200)	(150)
Net losses on disposal of available-for-sale	- 出售可供出售財務資產	(200)	(130)
financial assets	之虧損淨額	_	20
 Net losses on disposal of financial assets at 	- 出售按公平值計入損益的		20
fair value through profit or loss	財務資產之虧損淨額	_	19
Net gains on disposal of property, plant and	-出售物業、廠房及設備之		.5
equipment	收益淨額	(770)	(1)
Provision for inventory obsolescence	一呆貨撥備	6,133	13,208
Provision/(reversal of provision) for	- 應收貨款減值撥備/	2,100	,
impairment of trade receivables	(回撥)	871	(2,105)
Exchange differences	一匯兑差額	(12,175)	21,140
		109,066	125,453
Changes in working capital:	營運資金變動:	,	. 23, .33
- Inventories	-存貨	(97,560)	(75,253)
– Trade receivables	一應收貨款	(32,194)	(10,224)
 Other receivables 	一其他應收款項	(10,997)	(490)
– Trade payables	一應付貨款	(22,310)	(5,339)
 Contract liabilities, accruals and other 	一合約負債、應計費用及其他		
payables	應付款項	29,457	14,899
Cash (used in)/generated from operations	經營業務(所用)/所得之現金	(24,538)	49,046

30 Notes to the consolidated statement of cash flows 30 綜合現金流量表附註(續) (Continued)

(b) Analysis of changes in financing activities during the year:

(b) 年內融資活動變動分析:

Share capital and share premium 股本及股份溢價

		2019 HK\$'000	2018 HK\$'000
At 1 April	於4月1日	155,633	154,515
Issue of shares upon exercise of share options	因行使購股權而發行股份	5,249	885
Employee share option scheme:	僱員購股權計劃:		
 Exercise of share options 	-行使購股權	1,344	233
At 31 March	於3月31日	162,226	155,633

Reconciliation of liabilities arising from financing activities is as follows:

融資活動所產生之負債對賬如下:

Dividend payable 應付股息

		2019 HK\$'000	2018 HK\$'000
	AL . 5 . 5		
At 1 April	於4月1日	_	-
Dividends declared	已宣派股息	57,671	65,842
Cash flows	現金流量	(57,671)	(65,842)
At 31 March	於3月31日	_	_

31 Commitments

31 承擔

(a) Capital commitments

(a) 資本承擔

The Group had the following authorised and contracted capital commitments:

本集團之已授權及已訂約資本承擔如下:

		2019 HK\$'000	2018 HK\$'000
Acquisition of machinery and equipment	購買機械及器材	2,828	1,882

(b) Commitments under operating leases

(b) 經營租賃承擔

The Group had future aggregate minimum lease payments under various non-cancellable operating leases as follows:

本集團根據多項不可註銷之經營租賃於未 來應付最低租金總額如下:

	2019 HK\$'000	2018 HK\$'000
Not later than one year 不超過1年 Later than one year and not later than five years 超過1年但不超過5年	8,597 11,754	6,663 11,079
	20,351	17,742

32 Pension obligations

The Group has arranged for its Hong Kong employees to join the Mandatory Provident Fund Scheme (the "MPF Scheme"), a defined contribution scheme managed by an independent trustee. The assets of the fund are held separately from those of the Group and are managed by independent professional fund managers. Under the MPF Scheme, each of the Group and its employees make monthly contributions to the scheme at 5% of the employees' earnings as defined under the Mandatory Provident Fund legislation. Both the employer's and the employees' contributions are subject to a cap of HK\$1,500 per month, as appropriate, as defined in the Mandatory Provident Fund Ordinance, and thereafter contributions are voluntary.

As stipulated by the rules and regulations in China, the Group contributes to state-sponsored retirement plans for its employees in China. The employees contribute up to 8% of their basic salaries, while the Group contributes to retirement plans approximately at 13% to 20% of the basic salaries of its employees in China, and has no further obligations for the actual payment of pensions or post-retirement benefits. The state-sponsored retirement plans are responsible for the entire pension obligations payable to retired employees.

32 退休金責任

本集團安排香港僱員參與由一名獨立信託人管理之定額供款強制性公積金計劃(「強積金計劃」)。基金之資產與本集團其他資產分開持有,並由獨立專業基金經理管理。根據強積金計劃,本集團及其僱員均須以強制性公積金法例所定義之僱員薪金之5%每月向計劃作出供款。誠如強制性公積金條例所界定,僱主及僱員供款之上限均為每月1,500港元(倘適當),亦可自願額外供款。

根據中國法律及法規規定,本集團為其中國僱員向國家資助之退休計劃作出供款。僱員須最多按其基本薪金之8%作出供款,而本集團則須向退休計劃作出其中國僱員基本薪金約13%至20%之供款,而毋須就其後退休金或退休福利之實際支付作出任何承擔。退休僱員之所有退休金支付概由國家資助之退休計劃承擔。

33 Related party transactions

The Company's directors consider there is no ultimate holding company as at 31 March 2019 and 2018.

(a) The following significant transactions were carried out with related parties:

33 關連人士交易

於2019年及2018年3月31日,本公司董事認為並 無最終控股公司。

(a) 本集團與關連人士之重大交易如下:

		2019	2018
Name of related party/nature of transaction	關連人士之名稱/交易性質	HK\$'000	HK\$'000
The Bright Printing Press and Paper Products	光明柯式印務紙品廠		
Limited (i)	有限公司(i)		
 Sales of merchandise to the Group 	一向本集團銷售貨品	267	302
 Management fees paid/payable to the Group 	-已/應付本集團		
	之管理費用	19	22
 Handling fees paid/payable to the Group 	-已/應付本集團之		
	處理費用	-	12
First Success Technology Limited (i)	世嘉科技有限公司(i)		
 Rental expense paid/payable by the Group 	-本集團已/應付		
	之租金	1,077	1,075
– Management fees paid/payable to the Group	-已/應付本集團		
	之管理費用	156	132

Note:

Both companies are wholly owned by Mr. Yeung Chi Hung, Johnny, Mr. (i) Yuen Yee Sai, Simon and Mr. Chow Man Yan, Michael, directors of the Company.

In the opinion of the Company's directors, the above related party transactions were conducted in the usual course of business of the Group and in accordance with terms mutually agreed by the respective parties.

(b) Key management compensation

Key management personnel are the Company's executive directors. Details of compensation of key management personnel are disclosed in Note 29 to the financial statements.

附註:

(i) 該兩間公司均由本公司董事楊志雄先 生、源而細先生及周文仁先生全資擁有。

本公司董事認為,上述關連人士交易乃於 本集團一般業務過程中進行,並按雙方協 定之條款進行。

(b) 主要管理人員薪酬

主要管理人員為本公司執行董事。主要管 理人員之薪酬詳見財務報表附註29。

34 Balance sheet and reserve movement of the 34 本公司資產負債表及儲備變動 Company

(a) Balance sheet of the Company

(a) 本公司資產負債表

As at 31 March 於3月31日

		2(2)	5.6
		2019	2018
		HK\$'000	HK\$'000
Non-current assets	非流動資產		
Investments in subsidiaries	於附屬公司之投資	142,468	142,468
Current assets	流動資產		
Other receivables	其他應收款項	347	259
Amounts due from subsidiaries	應收附屬公司款項	206,476	205,129
Cash and cash equivalents	現金及現金等價物	992	1,036
Total current assets	流動資產總值	207,815	206,424
Current liabilities	流動負債		
Accruals and other payables	應計費用及其他應付款項	11,206	5,120
Current income tax liabilities	當期所得税負債	242	44
Total current liabilities	流動負債總額	11,448	5,164
Net current assets	流動資產淨值	196,367	201,260
Net assets	資產淨值	338,835	343,728
Equity	權益		
Capital and reserves attributable to the	歸屬本公司股權持有人之		
Company's equity holders	股本及儲備		
Share capital	股本	42,584	42,107
Other reserves	其他儲備	261,120	256,393
Retained earnings	保留溢利	35,131	45,228
Total equity	權益合計	338,835	343,728

The balance sheet of the Company was approved by the Board of Directors on 19 June 2019 and was signed on its behalf.

本公司資產負債表已於2019年6月19日獲 董事會批准及由以下董事代表簽署。

YEUNG CHI HUNG, JOHNNY 楊志雄 Chairman 主席 YUEN YEE SAI, SIMON 源而細 Joint Deputy Chairman 聯席副主席

34 Balance sheet and reserve movement of the 34 本公司資產負債表及儲備變動(續) Company (Continued)

(b) Reserve movement of the Company

(b) 本公司儲備變動

		Share premium	Contributed surplus (i)	Share option reserve 購股權	Retained earnings	Total
		股份溢價 HK\$′000	實繳盈餘(i) HK\$'000	#放作 儲備 HK\$'000	保留溢利 HK\$'000	總計 HK\$'000
At 1 April 2017	於2017年4月1日	112,489	138,800	10,757	34,192	296,238
Profit and total comprehensive	年內溢利及全面	112,403	130,000	10,737	34,132	290,230
income for the year	收益總額	_	_	_	50,821	50,821
Employee share option scheme:	僱員購股權計劃:				30,021	30,021
- Lapse of share options	一購股權失效	_	_	(6,457)	6,457	_
 Proceeds from shares issued 	- 行使購股權			(6) .5.7	3, 13 1	
upon exercise of share	而發行股份					
options	之所得款項	804	_		_	804
– Exercise of share options	一行使購股權	233	_	(233)	_	_
Dividends paid	已付股息	_	_	_	(46,242)	(46,242)
	Nac. 45	440 506	420.000	4.057	45.000	204 424
At 31 March 2018	於2018年3月31日	113,526	138,800	4,067	45,228	301,621
Profit and total comprehensive	年內溢利及全面				27.020	27.020
income for the year	收益總額	_	_	-	27,929	27,929
Employee share option scheme:	僱員購股權計劃:			(45)	45	
Lapse of share optionsProceeds from shares issued	一購股權失效	-	_	(45)	45	-
	一行使購股權 而發行股份					
upon exercise of share options	之所得款項	4,772				4,772
– Exercise of share options	- 一行使購股權	1,344	_	(1,344)	_	4,772
Dividends paid	一17 使賻放権 已付股息	1,344	_	(1,344)	(38,071)	(38,071)
Dividends paid					(30,071)	(30,071)
At 31 March 2019	於2019年3月31日	119,642	138,800	2,678	35,131	296,251

Note:

Contributed surplus represents the difference between the nominal value of the ordinary shares issued by the Company and the net asset value of a subsidiary acquired through an exchange of shares pursuant to the Group's reorganisation in March 2000.

附註:

實繳盈餘指本公司所發行普通股之面值 與根據2000年3月本集團重組進行換股而 收購一間附屬公司資產淨值之差額。

Corporate Information

公司資料

Board of Directors

Executive Directors

Mr. Yeung Chi Hung, Johnny (Chairman & Chief Executive Officer)

Mr. Yuen Yee Sai, Simon (Joint Deputy Chairman)

Mr. Chow Man Yan, Michael (Joint Deputy Chairman)

Mr. Yuen Chi King, Wyman

Mr. Yeung Siu Chung, Ben

Ms. Chow Lai Fung

Independent non-executive Directors

Dr. Chung Chi Ping, Roy

Mr. Che Wai Hang, Allen

Mr. Lee Yiu Pun

Audit Committee

Mr. Lee Yiu Pun (Chairman)

Dr. Chung Chi Ping, Roy

Mr. Che Wai Hang, Allen

Remuneration Committee

Mr. Che Wai Hang, Allen (Chairman)

Dr. Chung Chi Ping, Roy

Mr. Lee Yiu Pun

Mr. Yeung Chi Hung, Johnny

Nomination Committee

Mr. Yeung Chi Hung, Johnny (Chairman)

Dr. Chung Chi Ping, Roy

Mr. Che Wai Hang, Allen

Mr. Lee Yiu Pun

Company secretary

Ms. Chow Lai Fung

Registered office

Canon's Court 22 Victoria Street Hamilton HM 12 Bermuda

董事會

執行董事

楊志雄先生(主席及行政總裁)

源而細先生(聯席副主席)

周文仁先生(聯席副主席)

源子敬先生

楊少聰先生

周麗鳳女士

獨立非執行董事

鍾志平博士

車偉恒先生

李耀斌先生

審核委員會

李耀斌先生(主席)

鍾志平博士

車偉恒先生

薪酬委員會

車偉恒先生(主席)

鍾志平博士

李耀斌先生

楊志雄先生

提名委員會

楊志雄先生(主席)

鍾志平博士

車偉恒先生

李耀斌先生

公司秘書

周麗鳳女士

註冊辦事處

Canon's Court 22 Victoria Street Hamilton HM 12

Bermuda

Head office and principal place of business

16th Floor, Tower 1 **Grand Central Plaza** 138 Shatin Rural Committee Road Shatin, New Territories, Hong Kong

Bermuda principal share registrar and transfer office

Estera Management (Bermuda) Limited Canon's Court 22 Victoria Street Hamilton HM 12 Bermuda

Hong Kong branch share registrar and transfer office

Hong Kong Registrars Limited Shops 1712-1716, 17th Floor Hopewell Centre 183 Queen's Road East Wanchai, Hong Kong

Auditor

PricewaterhouseCoopers **Certified Public Accountants** 22nd Floor, Prince's Building Central, Hong Kong

Solicitors

Chiu & Partners 40th Floor, Jardine House 1 Connaught Place Hong Kong

Principal banker

Standard Chartered Bank (Hong Kong) Limited

Public relations consultant

Strategic Financial Relations Limited Unit A, 29/F., Admiralty Centre I 18 Harcourt Road, Hong Kong

總辦事處及主要營業地點

香港新界沙田 沙田鄉事會路138號 新城市中央廣場 第1座16樓

百慕達主要股份過戶登記處

Estera Management (Bermuda) Limited Canon's Court 22 Victoria Street Hamilton HM 12 Bermuda

香港股份過戶登記分處

香港證券登記有限公司 香港灣仔皇后大道東183號 合和中心17樓1712-1716號舖

核數師

羅兵咸永道會計師事務所 香港執業會計師 香港中環 太子大廈22樓

律師

趙不渝 馬國強律師事務所 香港康樂廣場1號 怡和大廈40樓

主要往來銀行

渣打銀行(香港)有限公司

公共關係顧問

縱橫財經公關顧問有限公司 香港金鐘夏慤道18號 海富中心第一期29樓A室







Fujikon Industrial Holdings Limited

富士高實業控股有限公司

16/F, Tower I, Grand Central Plaza,

138 Shatin Rural Committee Road,

Shatin, N.T., Hong Kong

香港新界沙田沙田鄉事會路138號新城市中央廣場第一座16樓

Tel 電話: (852) 2605 5008
Fax 傳真: (852) 2694 1338
E-mail 電郵: info@fujikon.com
Web-site 網址: http://www.fujikon.com